

Lane County

Tax Distribution Detail

For March 01 - 31, 2022

Funds Distributed on April 13, 2022





To all Lane County Taxing Districts:

Below is a summary, and detailed documents, showing the amount paid to your district either by LGP deposit or by ACH on April 13, 2022 for taxes collected 03/01/22 through 02/31/22. This includes Interest Income Revenue.

The summary sheets are in alphabetical order however you may notice we have combined information for those of you who collect for multiple districts.

To find your detailed Fund Revenue Distribution sheet(s), please do a search (**Ctrl+F**) for your specific identifying fund-code located to the left of your district name. If you need to search for multiple districts, utilize Adobe's prior screen navigation keyboard shortcut (**Alt + Left Arrow**) which acts as a browser "back" button.

These reports are also available on our website at https://lanecounty.org/cms/One.aspx?
portalId=3585881&pageId=4082568

If you have any questions please contact:

- Kozue Perrault at kozue.perrault@lanecountyor.gov
- Crystal Nevins at crystal.nevins@lanecountyor.gov

^{*}Please note: Since early 2017, Lane County has posted all tax distribution reports online. Please note that Lane County will no longer be providing year end summary reports. All distribution information will be available at our website anytime. Please contact us if you need any assistance navigating to our website or obtaining your districts detailed information.



Fund-Code	District Name	Tax Distribution	CG UR Taxes	<u>Interest</u> <u>Income</u>	Total
45-4114	Alsea School District 7J	56.24	-	2.03	58.27
60-6004	Bailey Spencer Rural Fire Protection District	631.42	-	21.90	653.32
45-4052	Bethel School District 52	74,008.78	-	2,520.94	76,529.72
47-4521	Bethel School District 52 Bond	25,989.46	-	898.49	26,887.95
45-4090	Blachly School District	1,424.61	-	48.88	1,473.49
67-6705	Blue River Water District	75.66	-	2.43	78.09
50-5005	City of Coburg	3,549.80	-	124.00	3,673.80
50-5006	Coburg Urban Renewal	1,598.87	-	54.32	1,653.19
50-5010	City of Cottage Grove	21,759.83	0.27	756.90	22,517.00
50-5015	City of Creswell	4,625.15	-	160.37	4,785.52
50-5160	Creswell Urban Renewal	114.70	-	4.63	119.33
50-5030	City of Eugene	561,929.47	-	19,502.64	581,432.11
50-5031	Eugene Urban Renewal Downtown	10,818.94	-	373.67	11,192.61
50-5033	Eugene Urban Renewal Riverfront	12,660.31	-	444.41	13,104.72
50-5035	City of Florence	12,466.20	-	432.09	12,898.29
50-5040	City of Junction City	12,850.74	-	449.56	13,300.30
50-5045	City of Lowell	736.12	-	26.18	762.30
50-5050	City of Oakridge	4,861.20	-	168.80	5,030.00
50-5055	City of Springfield	149,690.30	-	5,195.83	154,886.13
50-5057	Glenwood Urban Renewal Dist.	4,857.57	-	171.67	5,029.24
50-5056	Springfield Downtown UR	3,554.53	-	124.39	3,678.92
81-8101	Lane County Metropolitan WW Ser District	3.23	-	-	3.23
81-8102	LANE COUNTY MWWSDIL	0.23	-	-	0.23
50-5060	City of Veneta	7,514.06	-	262.12	7,776.18
50-5065	City of Westfir	580.28	-	20.11	600.39
60-6008	Coburg Rural Fire Protection District	3,054.28	-	106.65	3,160.93
62-6008	Coburg RFPD - Bond	3.57	-	-	3.57
45-4040	Creswell School District 40	21,702.77	-	734.93	22,437.70
67-6707	Creswell Water Control District	20.24	-	0.77	21.01
45-4066	Crow-Applegate-Lorane School District 66	8,150.01	-	280.52	8,430.53
05-0000	Lane Education Service District	33,479.66	0.01	1,143.10	34,622.77
45-4071	Lowell School District 71	6,795.58	-	234.55	7,030.13
45-4079	Marcola School District 79J	5,797.93	-	198.04	5,995.97
68-9010	Dearborn Island Water Control	4.15	-	-	4.15
60-6020	Dexter Rural Fire Protection District	1,622.72	-	56.39	1,679.11
74-0000	Dexter Sanitary Dist.	57.00	-	2.01	59.01
60-6028	Eugene Rural Fire Protection District	1,728.36	-	59.82	1,788.18
45-4004	Eugene School District 4J	532,618.56	-	17,986.03	550,604.59
69-6925	Fern Ridge Library District	3,138.15	-	109.32	3,247.47
45-4028	Fern Ridge School District 28J	28,712.59	-	975.12	29,687.71
68-6830	Fertile District Improvement	6.38	-	0.23	6.61
67-6710	Glenwood Water District	757.16	-	25.91	783.07
60-6032	Goshen Rural Fire Protection District	2,487.97	-	84.16	2,572.13
60-6048	Pleasant Hill Rural Fire Protection District	1,809.37	-	62.87	1,872.24



Fund-Code	District Name	Tax Distribution	CG UR Taxes	Interest Income	<u>Total</u>
45-4155	Harrisburg School District 7	836.13	-	28.15	864.28
45-4055	Harrisburg School District/Wyatt	0.02	-	-	0.02
47-4111	HARRISBURG SCHOOL DISTRICT	269.06	-	9.59	278.65
60-6034	Hazeldell Fire District	722.69	-	25.13	747.82
67-6715	Heceta Water District	1.33	-	-	1.33
60-6036	Junction City Rural Fire Protection District	6,189.23	-	215.76	6,404.99
45-4069	Junction City School District 69	32,699.05	-	1,121.10	33,820.15
68-6835	Junction City Water Control District	1,266.13	-	43.99	1,310.12
68-6836	Junction City Water Control District-SPECIAL	150.77	-	5.16	155.93
60-6039	Lake Creek Rural Fire Protection District	539.46	-	18.75	558.21
48-4180	Lane Community College	142,945.54	0.04	4,942.22	147,887.80
24-1789	LANE COUNTY General Fund	194,057.23	0.07	6,624.19	200,681.49
24-1900	LANE COUNTY General Fund (Late file penalty)	1,707.91	-	57.71	1,765.62
290-170	Lane County Local Option	83,535.36	-	2,871.92	86,407.28
36-1706	Lane County General Obligation Bonds	46.71	-	-	46.71
56-0001	CAFR Interest Tier 1&2	65,457.28	-	-	65,457.28
24-0109	Lane County Misc Fees	(971,569.81)	-	-	(971,569.81)
242-576	Lane County Ext Svc Local Option - OSU	3,872.00	-	146.20	4,018.20
60-6040	Lane Fire Authority Lane County Fire District #1	21,345.65 76.01	-	746.53	22,092.18 76.01
			-	-	
69-6950	Lane Library District	1,923.14	-	66.75	1,989.89
45-4143	Lincoln County School District 143	1,117.90	-	38.10	1,156.00 0.01
45-4165	Lincoln County School District 165		-	-	
45-4170	Linn-Benton-Lincoln ESD	135.63	•	4.64	140.27
60-6042	Lorane Rural Fire Protection District	479.44	-	16.59	496.03
60-6044	Lowell Rural Fire Protection District	2,297.54	-	80.53	2,378.07
57-0000	Manufactured Structure Ombudsman Fee	199.46	-	6.88	206.34
60-6060	Mapleton Fire Department	400.79	-	13.77	414.56
45-4032	Mapleton School District 32	3,898.86	-	133.10	4,031.96
67-6725	Marcola Water District	55.93	-	1.96	57.89
60-6072	McKenzie Fire & Rescue	6,571.30	-	225.48	6,796.78
62-6072	McKenzie RFPD - Bond	0.01	-	-	0.01
67-6727	McKenzie Palisades Water Supply Corp	28.24	-	0.99	29.23
45-4068	McKenzie School District 68	7,417.89	-	244.31	7,662.20
60-6045	Mohawk Valley Rural Fire Protection District	3,583.97	-	124.68	3,708.65
60-6046	Monroe Rural Fire Protection District	132.11	-	4.58	136.69
45-4102	Monroe School District 1J	351.41	-	11.90	363.31
64-0000	Noti Lighting	0.02	-	-	0.02
45-4076	Oakridge School District 76	7,259.39	-	247.81	7,507.20
55-0000	Oregon Dept. of Forestry	1,264.94	-	44.02	1,308.96
55-0001	Oregon Dept. of Forestry	1,388.07	-	47.39	1,435.46
55-0002	Oregon Dept. of Forestry	2,147.67	-	75.28	2,222.95
55-0003	Oregon Dept. of Forestry	2,615.04	-	90.28	2,705.32
45-4001	Pleasant Hill School District 1	19,974.94	-	685.98	20,660.92
75-0000	Port of Siuslaw	1,455.95		50.58	1,506.53



				Interest	
Fund-Code	<u>District Name</u>	Tax Distribution	CG UR Taxes	<u>Income</u>	Total
67-6735	Rainbow Water & Fire District	6,706.75	-	232.65	6,939.40
70-7010	River Road Park & Rec District	8,592.32	-	297.46	8,889.78
68-6845	River Road Water Control Subdistrict 1	60.15	-	2.10	62.25
67-6740	River Road Water District	4,482.39	-	155.18	4,637.57
60-6052	Santa Clara Rural Fire Protection District	4,709.66	-	163.07	4,872.73
67-6900	Shangri La Water District	240.80	-	8.36	249.16
69-6975	Siuslaw Public Library District	4,486.03	-	155.87	4,641.90
60-6056	Siuslaw Rural Fire Protection District	11,965.56	-	421.00	12,386.56
45-4097	Siuslaw School District 97J	40,056.86	-	1,357.98	41,414.84
60-6065	South Lane Co. Fire & Rescue	14,274.98	0.05	479.50	14,754.53
60-6064	South Lane Co. Fire Protection District	0.70	-	-	0.70
60-6012	South Lane Co. Fire & Rescue(Creswell RFPD)	0.53	-	-	0.53
45-4045	South Lane School District 45J	45,508.86	0.29	1,559.38	47,068.53
45-4019	Springfield School District 19	151,798.78	-	5,171.33	156,970.11
60-6068	Swisshome Deadwood Rural Fire Protection District	339.36	-	11.89	351.25
60-6075	Upper McKenzie Rural Fire Protection District	969.29	-	32.67	1,001.96
68-6885	Upper Willamette Soil and Water District	7,776.36	-	334.92	8,111.28
50-5043	Urban Renewal-City of Florence	2,496.43	-	87.85	2,584.28
50-5061	Veneta Urban Renewal Agency	3,613.95	-	127.51	3,741.46
65-0000	Western Lane Ambulance District	7,030.30	-	244.44	7,274.74
60-6080	Willakenzie Rural Fire Protection District	2,521.55	-	86.88	2,608.43
70-7020	Willamalane Park & Rec District	49,551.22	-	1,710.24	51,261.46
60-6084	Zumwalt Rural Fire Protection District	1,435.64	-	49.89	1,485.53
Total		1,585,770.02	0.73	85,588.95	1,671,359.70
Total Sched	uled Tax Distribution (Report Total):		1,585,770.75		

Amount to be Distributed	Current Pay Period		\$	0.73		
	No Row River Urbar	n Renewal				
City of Cottons Crays Links	n Danawal Diatributian					
City of Cottage Grove Urba	n Renewal Distribution	Dorsont of		A		
Taxing District		Percent of Total		Amount Distributed		
Lane County Lane County Bond	24-1789	7.7604103% 0.9488338%	\$	0.06 0.01		
City of Cottage Grove	50-5010	37.6645500%		0.27		
Lane Community College LCC Bond	48-4180	3.7800708% 1.5868848%	'	0.03 0.01		
Lane ESD	05-0000	1.3628038%		0.01		
South Lane School Dist. South Lane SD Bond	45-4045	29.0218586% 11.5642936%		0.21 0.08		
South Lane RFPD	60-6065	6.3102943%		0.05		
			\$	0.73		
Any amount collected for the Row River Urban Renewal that pertains to your district						
Has been added to the Fund	Revenue Distribution for yo	our LGP or Bank	Deposit Total	•		



Fund Revenue Distribution For Period

District	Fund	Account	Description	Year	Period Revenue
LANE C	OUNTY				
	24-1789				
		24-1789-27101	Revenue	2021	\$152,520.38
				2020	\$16,437.22
				2019	\$9,377.09
				2018	\$5,249.26
				2017	\$718.22
				2016	\$513.64
				2015	\$65.60
				2014	\$26.75
				2013	\$29.00
				2012	\$29.75
				2011	\$8.97
				2010	\$2.01
				2009	\$31.43
				2008	\$25.44
				2007	\$26.66
				2006	\$11.63
				2005	\$1.94
				1999	\$19.82
		24-1789-27102	Interest Revenue	2021	\$2,230.21
				2020	\$2,052.50
				2019	\$2,220.87
				2018	\$1,832.35
				2017	\$337.91
				2016	\$302.77
				2015	\$45.28
				2014	\$21.12
				2013	\$26.63
				2012	\$30.83
				2011	\$10.34
				2010	\$2.48
				2009	\$43.27
				2008	\$38.12
				2007	\$42.79
				2006	\$19.61
				2005	\$3.55
		04.4700.07400	Defend laterant December	1999	\$28.48
		24-1789-27103	Refund Interest Revenue	2022	(\$326.69)
				Fund Total:	\$194,057.23
	24-1900		_		
		24-1900-27101	Revenue	2021	\$1,328.83
				2020	\$165.72
				2019	\$81.80
				2018	\$42.52
				2017	\$5.10
				2016	\$3.83
				2015	\$0.44
				2014	\$0.18
				2013	\$0.20
				2012	\$0.21
				2011	\$0.06
				2010	\$0.01



Run: 4/1/2022 8:47:50 AM

LANE COUNTY

Fund Revenue Distribution For Period

District	Fund	Account	Description	Year	Period Revenue
		24-1900-27101	Revenue	2009	\$0.29
				2008	\$0.22
				2007	\$0.23
				2006	\$0.09
				2005	\$0.02
		24-1900-27102	Interest Revenue	2021	\$19.41
				2020	\$20.67
				2019	\$19.37
				2018	\$14.88
				2017	\$2.40
				2016	\$2.26
				2015	\$0.31
				2014	\$0.14
				2013	\$0.18
				2012	\$0.22
				2011	\$0.08
				2010	\$0.03
				2009	\$0.41
				2008	\$0.33
				2007	\$0.37
				2006	\$0.15
				2005	\$0.03
		24-1900-27103	Refund Interest Revenue	2022	(\$3.08)
				Fund Total:	\$1,707.91
	242-57	66015 LANE COUNTY EXT SV			
		242-5766015-27101	Revenue	2021	\$3,366.37
				2020	\$194.59
				2019	\$110.87
				2018	\$62.05
				2017	\$8.49
				2016	\$6.07
		242-5766015-27102	Interest Revenue	2021	\$49.23
				2020	\$24.31
				2019	\$26.27
				2018	\$21.65
				2017	\$4.03
		040 5700045 07400	Defined Interest Devenue	2016	\$3.57
		242-5766015-27103	Refund Interest Revenue	2022	(\$5.50)
	200.4=			Fund Total:	\$3,872.00
	290-17			2024	#00.405.00
		290-1706-27101	Revenue	2021	\$66,125.32
				2020	\$7,134.63
				2019	\$4,067.42
				2018	\$2,131.05
				2017	\$215.56
				2016	\$153.88
				2015	\$28.30
				2014	\$11.50
		200 4706 27402	Interest Days	2013	\$12.33
		290-1706-27102	Interest Revenue	2021	\$966.89
				2020	\$890.92
				2019	\$963.31 \$743.00
				2018	\$743.90



District	Fund	Account	Description	Year	Period Revenue
		290-1706-27102	Interest Revenue	2017	\$101.40
				2016	\$90.72
				2015	\$19.53
				2014	\$9.08
				2013	\$11.34
		290-1706-27103	Refund Interest Revenue	2022	(\$141.72)
				Fund Total:	\$83,535.36
	36-1706	LANE COUNTY - BOND			
		36-1706-27101	Revenue	2014	\$2.20
				2013	\$2.45
				2012	\$2.58
				2011	\$0.81
				2010	\$0.17
				2009	\$2.89
				2008	\$2.42
				2007	\$2.56
				2006	\$1.19
				2005	\$0.19
				1999	\$3.00
		36-1706-27102	Interest Revenue	2014	\$1.73
				2013	\$2.26
				2012	\$2.70
				2011	\$0.92
				2010	\$0.22
				2009	\$3.99
				2008	\$3.64
				2007	\$4.11
				2006	\$2.00
				2005	\$0.36
				1999	\$4.32
				Fund Total:	\$46.71
	64-0000				
		64-0000-27101	Revenue	2018	\$0.02
				Fund Total:	\$0.02



Fund Revenue Distribution For Period

From 03-01-2022 To 03-31-2022

	Description	Year	Period Revenue
		District Total:	\$283,219.23
		Totals by Year: 2022	(\$476.99)
		2021	\$226,606.64
		2020	\$26,920.56
		2019	\$16,867.00
		2018	\$10,097.68
		2017	\$1,393.11
		2016	\$1,076.74
		2015	\$159.46
		2014	\$72.70
		2013	\$84.39
		2012	\$66.29
		2011	\$21.18
		2010	\$4.92
		2009	\$82.28
		2008	\$70.17
		2007	\$76.72

2006

2005

1999

\$34.67

\$6.09 \$55.62



District	Fund	Account	Description	Year	Period Revenue
LANE C	OUNTY -	MISCELLANEOUS REVENUE			
	01-900	0 PREPAYMENTS			
		01-9000-27101-011	Prepay Suspense	2022	(\$1,634.72)
		01-9000-27101-023	Prepay Manufactured Structure	2022	\$793.92
		01-9000-27101-024	Prepay Plat	2022	(\$2,193.37)
		01-9000-27101-025	Prepay Farm Deferrals	2022	\$9,563.79
		01-9000-27101-033	Prepay Clerical Error	2022	\$3,354.47
				Fund Total:	\$9,884.09
	1001	REFUNDS & OVER/SHORT			
		01-0000-11002	Over and Short	2022	\$45.31
		01-0000-27105	Refund	2022	(\$990,399.02)
				Fund Total:	(\$990,353.71)
	24-000				
		24-0000-27101	Revenue	2020	\$339.25
				2019	\$130.04
				2018	\$138.40
				2017	\$624.43
				2016	\$774.93
				2015	\$20.00
				2014	\$21.12
				2013	\$20.00
				2012	\$20.00
				2009	\$20.00
				2008	\$15.00
				2007	\$15.00
		24-2710450-46652	Warrant Recording Fee Revenue	2020	\$542.80
		24 27 10400 40002	vvariant recording recentee	2019	\$208.06
				2018	\$221.44
				2017	\$96.00
				2016	\$58.20
				2015	\$32.00
				2014	\$33.78
				2013	\$32.00
				2012	\$32.00
				2009	\$32.00
				2008	\$32.00
		24-2710460-46652	HCSD Recording Fee Revenue	2016	\$38.19
				2015	\$21.00
				2014	\$22.17
				2013	\$21.00
				2012	\$16.00
				2009	\$16.00
				Fund Total:	\$3,592.81
	24-010		Forestoours Foo	0047	#450.00
		24-0109-43370-040	Foreclosure Fee	2017	\$450.00
		04.0400.44450.000	Dublic Life Co. (DTM)	2016	\$675.00
		24-0109-44450-020	Public Information(PTM)	2022	\$552.00
		24-0109-44450-080	Public Information(Appraisal)	2022	\$85.00
		24-0109-46684-020	AT Application Fee	2022	\$3,160.00
		24-0109-48985-040	Bank Return Item Fee	2021	\$385.00
				Fund Total:	\$5,307.00



Fund Revenue Distribution For Period

From 03-01-2022 To 03-31-2022

District	Fund	Account	Description	Year	Period Revenue
				District Total:	(\$971,569.81)
				Totals by Year: 2022	(\$976,672.62)
				2021	\$385.00
				2020	\$882.05
				2019	\$338.10
				2018	\$359.84
				2017	\$1,170.43
				2016	\$1,546.32
				2015	\$73.00
				2014	\$77.07
				2013	\$73.00
				2012	\$68.00

\$68.00

\$47.00 \$15.00

2009 2008

2007



Fund Revenue Distribution For Period

District	Fund	Account	Description	Year	Period Revenue
STATE	OF OREC	GON			
	56-000	0 CAFR INTEREST TIER 1			
		56-0000-27102	Interest Revenue	2021	\$11,879.13
				2020	\$11,056.22
				2019	\$11,668.70
				2018	\$9,376.78
				2017	\$1,513.41
				2016	\$1,396.78
				2015	\$232.16
				2014	\$109.36
				2013	\$137.00
				2012	\$149.97
				2011	\$51.16
				2010	\$12.48
				2009	\$220.52
				2008	\$190.66
				2007	\$211.95
				2006	\$99.77
				2005	\$18.13
				1999	\$136.84
				Fund Total:	\$48,461.02
	56-000°			2004	A. 407.75
		56-0001-27102	Interest Revenue	2021	\$4,197.75
				2020	\$3,827.83
				2019	\$4,082.43
				2018	\$3,314.31
				2017	\$526.38
				2016	\$485.84
				2015	\$82.21
				2014	\$38.71
				2013	\$49.00
				2012	\$55.67
				2011	\$18.57
				2010	\$4.54
				2009	\$79.86
				2008	\$67.17
				2007	\$74.64
				2006	\$35.91
				2005	\$6.65
				1999	\$48.79
				Fund Total:	\$16,996.26



Fund Revenue Distribution For Period

From 03-01-2022 To 03-31-2022

Period Revenue District Fund Description Account Year **District Total:** \$65,457.28 Totals by Year: 2021 \$16,076.88 2020 \$14,884.05 2019 \$15,751.13 2018 \$12,691.09 2017 \$2,039.79 \$1,882.62 2016 2015 \$314.37 \$148.07 2014 2013 \$186.00 2012 \$205.64 2011 \$69.73 2010 \$17.02 2009 \$300.38 2008 \$257.83 2007 \$286.59

2006

2005

1999

\$135.68

\$24.78

\$185.63



Fund Revenue Distribution For Period

District	Fund	Account	Description	Year	Period Revenue
CITY OF	COBUR	G			
	50-500	5 CITY OF COBURG			
		50-5005-27101	Revenue	2021	\$2,855.14
				2020	\$307.68
				2019	\$171.12
				2018	\$88.75
				2017	\$11.52
				2016	\$8.24
				2015	\$1.04
				2014	\$0.36
				2013	\$0.40
				2012	\$0.46
				2011	\$0.15
				2010	\$0.03
				2009	\$0.50
				2008	\$0.43
				2007	\$0.45
				2006	\$0.20
				2005	\$0.03
				1999	\$0.32
		50-5005-27102	Interest Revenue	2021	\$27.01
				2020	\$24.92
				2019	\$26.50
				2018	\$20.35
				2017	\$3.79
				2016	\$3.36
				2015	\$0.45
				2014	\$0.17
				2013	\$0.22
				2012	\$0.31
				2011	\$0.11
				2010	\$0.03
				2009	\$0.45
				2008	\$0.42
				2007	\$0.46
				2006	\$0.22
				2005	\$0.04
				1999	\$0.30
		50-5005-27103	Refund Interest Revenue	2022	(\$6.13)
				Fund Total:	\$3,549.80



Fund Revenue Distribution For Period

From 03-01-2022 To 03-31-2022

istrict	Fund	Account	Description		Year	Period Revenue
				Distric	t Total:	\$3,549.80
			Totals t	y Year:	2022	(\$6.13)
					2021	\$2,882.15
					2020	\$332.60
					2019	\$197.62
					2018	\$109.10
					2017	\$15.31
					2016	\$11.60
					2015	\$1.49
					2014	\$0.53
					2013	\$0.62
					2012	\$0.77
					2011	\$0.26
					2010	\$0.06
					2009	\$0.95
					2008	\$0.85
					2007	\$0.91
						•

2006

2005

1999

\$0.42

\$0.07

\$0.62



Fund Revenue Distribution For Period

District Fun	d Account	Description	Year	Period Revenue
CITY OF COT	TAGE GROVE			
50-5	5010 CITY OF COTTAGE GROVE			
	50-5010-27101	Revenue	2021	\$17,427.31
			2020	\$1,863.24
			2019	\$1,056.86
			2018	\$590.89
			2017	\$80.82
			2016	\$58.23
			2015	\$7.42
			2014	\$3.05
			2013	\$3.29
			2012	\$3.40
			2011	\$1.06
			2010	\$0.23
			2009	\$3.62
			2008	\$2.96
			2007	\$3.10
			2006	\$1.31
			2005	\$0.22
			1999	\$2.15
	50-5010-27102	Interest Revenue	2021	\$164.86
			2020	\$150.80
			2019	\$163.54
			2018	\$135.31
			2017	\$26.55
			2016	\$23.73
			2015	\$3.31
			2014	\$1.57
			2013	\$1.96
			2012	\$2.29
			2011	\$0.78
			2010	\$0.19
			2009	\$3.22
			2008	\$2.86
			2007	\$3.21
			2006	\$1.43
			2005	\$0.26
			1999	\$1.99
	50-5010-27103	Refund Interest Revenue	2022	(\$37.19)
			Fund Total:	\$21,759.83



Fund Revenue Distribution For Period

From 03-01-2022 To 03-31-2022

istrict	Fund	Account	Description		Year	Period Revenue
			District	t Total:	\$21,759.83	
			То	tals by Year:	2022	(\$37.19)
					2021	\$17,592.17
					2020	\$2,014.04
					2019	\$1,220.40
					2018	\$726.20
					2017	\$107.37
					2016	\$81.96
					2015	\$10.73
					2014	\$4.62
					2013	\$5.25
					2012	\$5.69
					2011	\$1.84
					2010	\$0.42
					2009	\$6.84
					2008	\$5.82
					2007	\$6.31

2006

2005

1999

\$2.74

\$0.48

\$4.14



Fund Revenue Distribution For Period

District	Fund	Account	Description	Year	Period Revenue
CITY OF	CRESW	ELL			
	50-5015	CITY OF CRESWELL			
		50-5015-27101	Revenue	2021	\$3,692.45
				2020	\$399.89
				2019	\$230.29
				2018	\$127.45
				2017	\$17.18
				2016	\$12.27
				2015	\$1.55
				2014	\$0.63
				2013	\$0.69
				2012	\$0.70
				2011	\$0.21
				2010	\$0.04
				2009	\$0.71
				2008	\$0.57
				2007	\$0.57
				2006	\$0.24
				2005	\$0.04
				1999	\$0.28
		50-5015-27102	Interest Revenue	2021	\$34.95
				2020	\$32.36
				2019	\$35.66
				2018	\$29.21
				2017	\$5.64
				2016	\$5.01
				2015	\$0.71
				2014	\$0.34
				2013	\$0.42
				2012	\$0.48
				2011	\$0.16
				2010	\$0.04
				2009	\$0.63
				2008	\$0.55
				2007	\$0.60
				2006	\$0.26
				2005	\$0.05
				1999	\$0.25
		50-5015-27103	Refund Interest Revenue	2022	(\$7.93)
				Fund Total:	\$4,625.15



Fund Revenue Distribution For Period

From 03-01-2022 To 03-31-2022

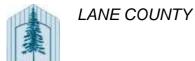
istrict	Fund	Account	Description	Year	Period Revenue
			District ⁻	Total:	\$4,625.15
			Totals by Year:	2022	(\$7.93)
			:	2021	\$3,727.40
			:	2020	\$432.25
			:	2019	\$265.95
			:	2018	\$156.66
			:	2017	\$22.82
			:	2016	\$17.28
			:	2015	\$2.26
				2014	\$0.97
				2013	\$1.11
				2012	\$1.18
				2011	\$0.37
				2010	\$0.08
				2009	\$1.34
				2008	\$1.12
				2007	\$1.17
				2006	\$0.50

2005

1999

\$0.09

\$0.53



District Fund	Account	Description	Year	Period Revenue
CITY OF EUGE	NE			
50-50	30 CITY OF EUGENE			
	50-5030-27101	Revenue	2021	\$449,044.78
			2020	\$48,506.95
			2019	\$27,551.28
			2018	\$15,544.71
			2017	\$2,076.09
			2016	\$1,491.34
			2015	\$189.67
			2014	\$76.61
			2013	\$83.72
			2012	\$85.56
			2011	\$25.97
			2010	\$6.12
			2009	\$95.24
			2008	\$70.57
			2007	\$75.61
			2006	\$36.49
			2005	\$6.30
			1999	\$54.76
	50-5030-27102	Interest Revenue	2021	\$4,247.59
			2020	\$3,925.64
			2019	\$4,264.43
			2018	\$3,559.66
			2017	\$681.88
			2016	\$607.30
			2015	\$84.54
			2014	\$39.09
			2013	\$49.59
			2012	\$57.28
			2011	\$19.18
			2010	\$4.77
			2009	\$84.73
			2008	\$68.88
			2007	\$78.48
			2006	\$39.55
			2005	\$7.42
			1999	\$50.74
	50-5030-27103	Refund Interest Revenue	2022	(\$963.05)
			Fund Total:	\$561,929.47



Fund Revenue Distribution For Period

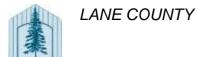
From 03-01-2022 To 03-31-2022

Totals by Year: 2022 (\$963.0 2021 \$453,292.3 2020 \$52,432.5 2019 \$31,815.7 2018 \$19,104.3 2017 \$2,757.9 2016 \$2,098.6 2015 \$274.2 2014 \$115.7 2013 \$133.3 2012 \$142.8 2012 \$142.8 2011 \$45.1 2010 \$10.8 2009 \$179.9 2008 \$139.4	District	Fund	Account	Description	Year	Period Revenue
2021 \$453,292.3 2020 \$52,432.5 2019 \$31,815.7 2018 \$19,104.3 2017 \$2,757.9 2016 \$2,098.6 2015 \$274.2 2014 \$115.7 2013 \$133.3 2012 \$142.8 2011 \$45.1 2010 \$10.8 2009 \$179.9 2008 \$139.4				Distric	t Total:	\$561,929.47
2020 \$52,432.5 2019 \$31,815.7 2018 \$19,104.3 2017 \$2,757.9 2016 \$2,098.6 2015 \$274.2 2014 \$115.7 2013 \$133.3 2012 \$142.8 2011 \$45.1 2010 \$10.8 2009 \$179.9 2008 \$139.4				Totals by Year:	2022	(\$963.05)
2019 \$31,815.7 2018 \$19,104.3 2017 \$2,757.9 2016 \$2,098.6 2015 \$274.2 2014 \$115.7 2013 \$133.3 2012 \$142.8 2011 \$45.1 2010 \$10.8 2009 \$179.9 2008 \$139.4					2021	\$453,292.37
2018 \$19,104.3 2017 \$2,757.9 2016 \$2,098.6 2015 \$274.2 2014 \$115.7 2013 \$133.3 2012 \$142.8 2011 \$45.1 2010 \$10.8 2009 \$179.9 2008 \$139.4					2020	\$52,432.59
2017 \$2,757.9 2016 \$2,098.6 2015 \$274.2 2014 \$115.7 2013 \$133.3 2012 \$142.8 2011 \$45.1 2010 \$10.8 2009 \$179.9 2008 \$139.4					2019	\$31,815.71
2016 \$2,098.6 2015 \$274.2 2014 \$115.7 2013 \$133.3 2012 \$142.8 2011 \$45.1 2010 \$10.8 2009 \$179.9 2008 \$139.4					2018	\$19,104.37
2015 \$274.2 2014 \$115.7 2013 \$133.3 2012 \$142.8 2011 \$45.1 2010 \$10.8 2009 \$179.9 2008 \$139.4					2017	\$2,757.97
2014 \$115.7 2013 \$133.3 2012 \$142.8 2011 \$45.1 2010 \$10.8 2009 \$179.9 2008 \$139.4					2016	\$2,098.64
2013 \$133.3 2012 \$142.8 2011 \$45.1 2010 \$10.8 2009 \$179.9 2008 \$139.4					2015	\$274.21
2012 \$142.8 2011 \$45.1 2010 \$10.8 2009 \$179.9 2008 \$139.4					2014	\$115.70
2011 \$45.1 2010 \$10.8 2009 \$179.9 2008 \$139.4					2013	\$133.31
2010 \$10.8 2009 \$179.9 2008 \$139.4					2012	\$142.84
2009 \$179.9 2008 \$139.4					2011	\$45.15
2008 \$139.4					2010	\$10.89
					2009	\$179.97
2007 \$154.0					2008	\$139.45
					2007	\$154.09

2006

2005 1999 \$76.04 \$13.72

\$105.50



District	Fund	Account	Description	Year	Period Revenue
CITY OF	FLORE	NCE			
	50-503	CITY OF FLORENCE			
		50-5035-27101	Revenue	2021	\$9,948.87
				2020	\$1,077.32
				2019	\$615.21
				2018	\$344.19
				2017	\$47.51
				2016	\$34.30
				2015	\$4.39
				2014	\$1.91
				2013	\$2.21
				2012	\$1.97
				2011	\$0.59
				2010	\$0.15
				2009	\$2.38
				2008	\$1.94
				2007	\$2.02
				2006	\$0.88
				2005	\$0.14
				1999	\$1.72
		50-5035-27102	Interest Revenue	2021	\$94.13
				2020	\$87.19
				2019	\$95.22
				2018	\$78.81
				2017	\$15.60
				2016	\$13.96
				2015	\$1.95
				2014	\$0.98
				2013	\$1.30
				2012	\$1.32
				2011	\$0.46
				2010	\$0.12
				2009	\$2.12
				2008	\$1.87
				2007	\$2.09
				2006	\$0.97
				2005	\$0.17
		FO FOOF 07400	Defined latenest Decrees	1999	\$1.60
		50-5035-27103	Refund Interest Revenue	2022	(\$21.36)
				Fund Total:	\$12,466.20



Fund Revenue Distribution For Period

From 03-01-2022 To 03-31-2022

istrict	Fund	Account	Description		Year	Period Revenue
				Distric	t Total:	\$12,466.20
				Totals by Year:	2022	(\$21.36)
					2021	\$10,043.00
					2020	\$1,164.51
					2019	\$710.43
					2018	\$423.00
					2017	\$63.11
					2016	\$48.26
					2015	\$6.34
					2014	\$2.89
					2013	\$3.51
					2012	\$3.29
					2011	\$1.05
					2010	\$0.27
					2009	\$4.50
					2008	\$3.81
					2007	\$4.11
				1		

2006

2005

1999

\$1.85

\$0.31

\$3.32



Fund Revenue Distribution For Period

District Fund	Account	Description	Year	Period Revenue
CITY OF JUNCTI	ON CITY			
50-5040	CITY OF JUNCTION CITY			
	50-5040-27101	Revenue	2021	\$10,351.08
			2020	\$1,074.98
			2019	\$620.07
			2018	\$336.20
			2017	\$44.78
			2016	\$31.83
			2015	\$4.04
			2014	\$1.63
			2013	\$1.76
			2012	\$1.81
			2011	\$0.54
			2010	\$0.12
			2009	\$1.82
			2008	\$1.47
			2007	\$1.43
			2006	\$0.61
			2005	\$0.10
			1999	\$1.06
	50-5040-27102	Interest Revenue	2021	\$97.92
			2020	\$86.98
			2019	\$95.98
			2018	\$76.98
			2017	\$14.71
			2016	\$12.95
			2015	\$1.79
			2014	\$0.85
			2013	\$1.05
			2012	\$1.21
			2011	\$0.40
			2010	\$0.09
			2009	\$1.62
			2008	\$1.39
			2007	\$1.48
			2006	\$0.67
			2005	\$0.12
			1999	\$0.98
	50-5040-27103	Refund Interest Revenue	2022	(\$21.76)
			Fund Total:	\$12,850.74



Fund Revenue Distribution For Period

From 03-01-2022 To 03-31-2022

istrict	Fund	Account	Description	Year	Period Revenue
		Dist	rict Total:	\$12,850.74	
			Totals by Yea	r: 2022	(\$21.76)
				2021	\$10,449.00
				2020	\$1,161.96
				2019	\$716.05
				2018	\$413.18
				2017	\$59.49
				2016	\$44.78
				2015	\$5.83
				2014	\$2.48
				2013	\$2.81
				2012	\$3.02
				2011	\$0.94
				2010	\$0.21
				2009	\$3.44
				2008	\$2.86
				2007	\$2.91

2006

2005

1999

\$1.28

\$0.22

\$2.04



Fund Revenue Distribution For Period

District	Fund	Account	Description	Year	Period Revenue
CITY OF	LOWEL	L			
	50-5045	CITY OF LOWELL			
		50-5045-27101	Revenue	2021	\$602.93
				2020	\$56.60
				2019	\$32.65
				2018	\$18.15
				2017	\$2.49
				2016	\$1.82
				2015	\$0.23
				2014	\$0.09
				2013	\$0.10
				2012	\$0.10
				2011	\$0.03
				2010	\$0.01
				2009	\$0.10
				2008	\$0.08
				2007	\$0.08
				2006	\$0.04
				2005	\$0.01
				1999	\$0.07
		50-5045-27102	Interest Revenue	2021	\$5.71
				2020	\$4.59
				2019	\$5.06
				2018	\$4.17
				2017	\$0.83
				2016	\$0.73
				2015	\$0.09
				2014	\$0.05
				2013	\$0.06
				2012	\$0.07
				2011	\$0.02
				2009	\$0.09
				2008	\$0.08
				2007	\$0.09
				2006	\$0.04
				2005	\$0.01
				1999	\$0.06
		50-5045-27103	Refund Interest Revenue	2022	(\$1.21)
				Fund Total:	\$736.12



Fund Revenue Distribution For Period

From 03-01-2022 To 03-31-2022

istrict	Fund	Account	Description	Year	Period Revenue
			District	Total:	\$736.12
			Totals by Year:	2022	(\$1.21)
				2021	\$608.64
				2020	\$61.19
				2019	\$37.71
				2018	\$22.32
				2017	\$3.32
				2016	\$2.55
				2015	\$0.32
				2014	\$0.14
				2013	\$0.16
				2012	\$0.17
				2011	\$0.05
				2010	\$0.01
				2009	\$0.19
				2008	\$0.16
				2007	\$0.17

2006

2005

1999

\$0.08

\$0.02

\$0.13



Fund Revenue Distribution For Period

District	Fund	Account	Description	Year	Period Revenue	
CITY OF	OAKRIE	OGE				
	50-5050 CITY OF OAKRIDGE					
		50-5050-27101	Revenue	2021	\$3,886.60	
				2020	\$416.55	
				2019	\$239.73	
				2018	\$132.57	
				2017	\$18.22	
				2016	\$13.08	
				2015	\$1.67	
				2014	\$0.73	
				2013	\$0.79	
				2012	\$0.82	
				2011	\$0.25	
				2010	\$0.05	
				2009	\$0.90	
				2008	\$0.73	
				2007	\$0.74	
				2006	\$0.33	
				2005	\$0.05	
				1999	\$0.65	
		50-5050-27102	Interest Revenue	2021	\$36.79	
				2020	\$33.70	
				2019	\$37.09	
				2018	\$30.40	
				2017	\$5.99	
				2016	\$5.33	
				2015	\$0.75	
				2014	\$0.39	
				2013	\$0.48	
				2012	\$0.57	
				2011	\$0.19	
				2010	\$0.05	
				2009	\$0.80	
				2008	\$0.71	
				2007	\$0.77	
				2006	\$0.36	
				2005	\$0.07	
				1999	\$0.61	
		50-5050-27103	Refund Interest Revenue	2022	(\$8.31)	
				Fund Total:	\$4,861.20	



Fund Revenue Distribution For Period

From 03-01-2022 To 03-31-2022

istrict	Fund	Account	Description	Y	r ear	Period Revenue
				District T	Total:	\$4,861.20
				Totals by Year: 2	2022	(\$8.31)
				2	2021	\$3,923.39
				2	2020	\$450.25
				2	2019	\$276.82
				2	2018	\$162.97
				2	2017	\$24.21
				2	2016	\$18.41
				2	2015	\$2.42
				2	2014	\$1.12
				2	2013	\$1.27
				2	2012	\$1.39
				2	2011	\$0.44
				2	2010	\$0.10
				2	2009	\$1.70
				2	2008	\$1.44
				2	2007	\$1.51

2006

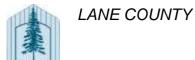
2005

1999

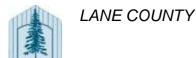
\$0.69

\$0.12

\$1.26



District	Fund	Account	Description	Year	Period Revenue
CITY OF	SPRING	FIELD			
	50-5055	CITY OF SPRINGFIELD			
		50-5055-27101	Revenue	2021	\$119,632.86
				2020	\$12,926.40
				2019	\$7,545.36
				2018	\$3,962.40
				2017	\$534.90
				2016	\$390.97
				2015	\$49.74
				2014	\$21.81
				2013	\$23.44
				2012	\$23.96
				2011	\$7.20
				2010	\$1.61
				2009	\$25.42
				2008	\$20.54
				2007	\$18.74
				2006	\$7.96
				2005	\$1.31
				1999	\$11.86
		50-5055-27102	Interest Revenue	2021	\$1,131.58
				2020	\$1,046.16
				2019	\$1,167.90
				2018	\$907.40
				2017	\$175.71
				2016	\$159.26
				2015	\$22.21
				2014	\$11.13
				2013	\$13.92
				2012	\$16.07
				2011	\$5.37
				2010	\$1.28
				2009	\$22.64
				2008	\$19.06
				2007	\$19.46
				2006	\$8.69
				2005	\$1.55
				1999	\$11.02
		50-5055-27103	Refund Interest Revenue	2022	(\$256.59)
				Fund Total:	\$149,690.30



From 03-01-2022 To 03-31-2022

District Fund Description **Period Revenue** Account Year **District Total:** \$149,690.30 Totals by Year: 2022 (\$256.59) 2021 \$120,764.44 \$13,972.56 2020 2019 \$8,713.26 2018 \$4,869.80 \$710.61 2017 2016 \$550.23 2015 \$71.95 2014 \$32.94 2013 \$37.36 2012 \$40.03 2011 \$12.57 2010 \$2.89 2009 \$48.06 2008 \$39.60

2007

2006

2005

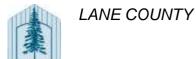
1999

\$38.20

\$16.65

\$2.86

\$22.88



District	Fund	Account	Description	Year	Period Revenue
CITY OF	VENETA	1			
	50-5060	CITY OF VENETA			
		50-5060-27101	Revenue	2021	\$6,035.25
				2020	\$635.17
				2019	\$361.04
				2018	\$202.01
				2017	\$28.13
				2016	\$19.74
				2015	\$2.52
				2014	\$1.03
				2013	\$1.10
				2012	\$1.18
				2011	\$0.36
				2010	\$0.08
				2009	\$1.16
				2008	\$0.93
				2007	\$0.94
				2006	\$0.38
				2005	\$0.06
				1999	\$0.51
		50-5060-27102	Interest Revenue	2021	\$57.11
				2020	\$51.42
				2019	\$55.88
				2018	\$46.23
				2017	\$9.25
				2016	\$8.03
				2015	\$1.14
				2014	\$0.52
				2013	\$0.65
				2012	\$0.79
				2011	\$0.28
				2010	\$0.07
				2009	\$1.04
				2008	\$0.89
				2007	\$0.97
				2006	\$0.42
				2005	\$0.07
				1999	\$0.48
		50-5060-27103	Refund Interest Revenue	2022	(\$12.77)
				Fund Total:	\$7,514.06



Fund Revenue Distribution For Period

From 03-01-2022 To 03-31-2022

District	Fund	Account	Description	Year	Period Revenue
			District	Total:	\$7,514.06
			Totals by Year:	2022	(\$12.77)
				2021	\$6,092.36
				2020	\$686.59
				2019	\$416.92
				2018	\$248.24
				2017	\$37.38
				2016	\$27.77
				2015	\$3.66
				2014	\$1.55
				2013	\$1.75
				2012	\$1.97
				2011	\$0.64
				2010	\$0.15
				2009	\$2.20
				2008	\$1.82

\$1.91

\$0.80

\$0.13

\$0.99

2007 2006

2005

1999



Fund Revenue Distribution For Period

District Fund	Account	Description	Year	Period Revenue
CITY OF WEST	FIR			
50-50	65 CITY OF WESTFIR			
	50-5065-27101	Revenue	2021	\$462.94
			2020	\$50.05
			2019	\$28.80
			2018	\$16.07
			2017	\$2.23
			2016	\$1.68
			2015	\$0.22
			2014	\$0.08
			2013	\$0.09
			2012	\$0.09
			2011	\$0.03
			2009	\$0.09
			2008	\$0.08
			2007	\$0.08
			2006	\$0.03
			2005	\$0.01
			1999	\$0.07
	50-5065-27102	Interest Revenue	2021	\$4.36
			2020	\$4.07
			2019	\$4.47
			2018	\$3.69
			2017	\$0.74
			2016	\$0.68
			2015	\$0.09
			2014	\$0.04
			2013	\$0.05
			2012	\$0.06
			2011	\$0.01
			2009	\$0.09
			2008	\$0.08
			2007	\$0.09
			2006	\$0.04
			2005	\$0.01
			1999	\$0.06
	50-5065-27103	Refund Interest Revenue	2022	(\$0.99)
			Fund Total:	\$580.28



Fund Revenue Distribution For Period

From 03-01-2022 To 03-31-2022

District	Fund	Account	Description	Υ	'ear	Period Revenue
				District To	otal:	\$580.28
				Totals by Year: 2	022	(\$0.99)
				20	.021	\$467.30
				20	:020	\$54.12
				20	:019	\$33.27
				20	.018	\$19.76
				20	.017	\$2.97
				20	016	\$2.36
				20	015	\$0.31
				20	014	\$0.12
				20	013	\$0.14
				20	012	\$0.15
				20	011	\$0.04
				20	009	\$0.18
				20	800	\$0.16
				20	007	\$0.17

2006

2005

1999

\$0.07

\$0.02

\$0.13



Fund Revenue Distribution For Period

District Fund	Account	Description	Year	Period Revenue
BAILEY SPENCE	ER RURAL FIRE PROTECTION DIS			
60-600	4 BAILEY SPENCER RFPD			
	60-6004-27101	Revenue	2021	\$504.16
			2020	\$54.34
			2019	\$31.30
			2018	\$17.59
			2017	\$2.41
			2016	\$1.68
			2015	\$0.22
			2014	\$0.08
			2013	\$0.09
			2012	\$0.10
			2011	\$0.03
			2009	\$0.09
			2008	\$0.08
			2007	\$0.08
			2006	\$0.04
			2005	\$0.01
			1999	\$0.07
	60-6004-27102	Interest Revenue	2021	\$4.74
			2020	\$4.40
			2019	\$4.83
			2018	\$4.04
			2017	\$0.79
			2016	\$0.70
			2015	\$0.09
			2014	\$0.04
			2013	\$0.06
			2012	\$0.06
			2011	\$0.02
			2009	\$0.09
			2008	\$0.08
			2007	\$0.09
			2006	\$0.04
			2005	\$0.01
			1999	\$0.06
	60-6004-27103	Refund Interest Revenue	2022	(\$1.09)
			Fund Total:	\$631.42



Fund Revenue Distribution For Period

From 03-01-2022 To 03-31-2022

District	Fund	Account	Description	Ye	ear	Period Revenue
			District To	otal:	\$631.42	
				Totals by Year: 202)22	(\$1.09)
				202)21	\$508.90
				202	020	\$58.74
				20	019	\$36.13
				20	018	\$21.63
				20)17	\$3.20
				20	016	\$2.38
				20	015	\$0.31
				20	014	\$0.12
				20	013	\$0.15
				20	012	\$0.16
				20	011	\$0.05
				200	009	\$0.18
				200	800	\$0.16
				200	007	\$0.17
				200	006	\$0.08

2006 2005

1999

\$0.02



Fund Revenue Distribution For Period

District Fund	Account	Description	Year	Period Revenue
COBURG RURAL	FIRE PROTECTION DISTRICT			
60-6008	COBURG RFPD			
	60-6008-27101	Revenue	2021	\$2,455.69
			2020	\$263.44
			2019	\$147.96
			2018	\$79.56
			2017	\$9.08
			2016	\$6.47
			2015	\$0.83
			2014	\$0.33
			2013	\$0.35
			2012	\$0.38
			2011	\$0.12
			2010	\$0.03
			2009	\$0.39
			2008	\$0.34
			2007	\$0.35
			2006	\$0.15
			2005	\$0.02
			1999	\$0.25
	60-6008-27102	Interest Revenue	2021	\$23.22
	00-0008-27 102	interest Nevende	2020	\$21.32
			2019	\$22.89
			2018	\$18.22
			2017	\$2.98
			2016	\$2.62
			2015	\$0.36
			2014	\$0.16
			2013	\$0.19
			2012	\$0.24
			2011	\$0.07
			2010	\$0.03
			2009	\$0.35
			2008	\$0.33
			2007	\$0.36
			2006	\$0.17
			2005	\$0.03
			1999	\$0.24
	60-6008-27103	Refund Interest Revenue	2022	(\$5.24)
			Fund Total:	\$3,054.28
62-6008	COBURG RFPD - BOND			
	62-6008-27101	Revenue	2017	\$1.16
			2016	\$0.73
			2015	\$0.09
			2014	\$0.04
			2013	\$0.05
			2012	\$0.06
			2011	\$0.02
			2009	\$0.08
			2008	\$0.07
			2007	\$0.08
			2006	\$0.03
			2005	\$0.01
				¥ • ·

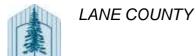


District	Fund	Account	Description	١	Year	Period Revenue
		62-6008-27101	Revenue	1	1999	\$0.02
		62-6008-27102	Interest Revenue	2	2017	\$0.38
					2016	\$0.29
					2015	\$0.05
					2014	\$0.02
					2013	\$0.04
					2012	\$0.05
					2011	\$0.01
					2009	\$0.08
					2008	\$0.07
					2007	\$0.08
					2006	\$0.04
					2005	\$0.01
				1	1999	\$0.01
				Fund 1	Total:	\$3.57
				District 1	Total:	\$3,057.85
				Totals by Year: 2	2022	(\$5.24)
				2	2021	\$2,478.91
				2	2020	\$284.76
				2	2019	\$170.85
				2	2018	\$97.78
				2	2017	\$13.60
				2	2016	\$10.11
					2015	\$1.33
					2014	\$0.55
					2013	\$0.63
					2012	\$0.73
					2011	\$0.22
					2010	\$0.06
					2009	\$0.90
					2008	\$0.81
					2007	\$0.87
					2006	\$0.39
					2005	\$0.07
					1999	\$0.57 \$0.52
					1333	φ0.52



Fund Revenue Distribution For Period

District Fund	Account	Description	Year	Period Revenue
CRESWELL RUR	AL FIRE PROTECTION DISTRICT			
60-6012	CRESWELL RFPD			
	60-6012-27101	Revenue	1999	\$0.28
	60-6012-27102	Interest Revenue	1999	\$0.25
			Fund Total:	\$0.53
			District Total:	\$0.53
			Totals by Year: 1999	\$0.53



District Fund	Account	Description	Year	Period Revenue
DEXTER RURAL	FIRE PROTECTION DISTRICT			
60-602	0 DEXTER RFPD			
	60-6020-27101	Revenue	2021	\$1,298.26
			2020	\$139.66
			2019	\$78.93
			2018	\$44.04
			2017	\$6.16
			2016	\$4.39
			2015	\$0.55
			2014	\$0.22
			2013	\$0.23
			2012	\$0.24
			2011	\$0.11
			2010	\$0.03
			2009	\$0.34
			2008	\$0.28
			2007	\$0.29
			2006	\$0.09
			2005	\$0.01
			1999	\$0.13
	60-6020-27102	Interest Revenue	2021	\$12.29
			2020	\$11.29
			2019	\$12.22
			2018	\$10.09
			2017	\$2.02
			2016	\$1.79
			2015	\$0.25
			2014	\$0.11
			2013	\$0.15
			2012	\$0.16
			2011	\$0.06
			2010	\$0.01
			2009	\$0.30
			2008	\$0.27
			2007	\$0.30
			2006	\$0.09
			2005	\$0.02
			1999	\$0.13
	60-6020-27103	Refund Interest Revenue	2022	(\$2.79)
			Fund Total:	\$1,622.72



Fund Revenue Distribution For Period

From 03-01-2022 To 03-31-2022

istrict	Fund	Account	Description		Year	Period Revenue
			Distric	District Total:	\$1,622.72	
				Totals by Year:	2022	(\$2.79)
					2021	\$1,310.55
					2020	\$150.95
					2019	\$91.15
					2018	\$54.13
					2017	\$8.18
					2016	\$6.18
					2015	\$0.80
					2014	\$0.33
					2013	\$0.38
					2012	\$0.40
					2011	\$0.17
					2010	\$0.04
					2009	\$0.64
					2008	\$0.55
					2007	\$0.59

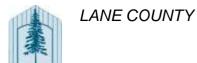
2006

2005

1999

\$0.18

\$0.03



District Fund	Account	Description	Year	Period Revenue
EUGENE RURAI	FIRE PROTECTION DISTRICT 1			
60-602	8 EUGENE RFPD 1			
	60-6028-27101	Revenue	2021	\$1,377.44
			2020	\$151.07
			2019	\$85.74
			2018	\$48.26
			2017	\$6.55
			2016	\$4.71
			2015	\$0.58
			2014	\$0.23
			2013	\$0.23
			2012	\$0.20
			2011	\$0.05
			2010	\$0.01
			2009	\$0.22
			2008	\$0.18
			2007	\$0.24
			2006	\$0.10
			2005	\$0.02
			1999	\$0.18
	60-6028-27102	Interest Revenue	2021	\$13.03
			2020	\$12.23
			2019	\$13.30
			2018	\$11.04
			2017	\$2.16
			2016	\$1.93
			2015	\$0.26
			2014	\$0.12
			2013	\$0.13
			2012	\$0.13
			2011	\$0.04
			2010	\$0.01
			2009	\$0.20
			2008	\$0.19
			2007	\$0.25
			2006	\$0.12
			2005	\$0.02
			1999	\$0.17
	60-6028-27103	Refund Interest Revenue	2022	(\$2.98)
			Fund Total:	\$1,728.36



Fund Revenue Distribution For Period

From 03-01-2022 To 03-31-2022

istrict	Fund	Account	Description		Year	Period Revenue
				Distric	t Total:	\$1,728.36
			Totals	by Year:	2022	(\$2.98)
					2021	\$1,390.47
					2020	\$163.30
					2019	\$99.04
					2018	\$59.30
					2017	\$8.71
					2016	\$6.64
					2015	\$0.84
					2014	\$0.35
					2013	\$0.36
					2012	\$0.33
					2011	\$0.09
					2010	\$0.02
					2009	\$0.42
					2008	\$0.37
					2007	\$0.49
						•

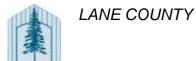
2006

2005

1999

\$0.22

\$0.04



District Fund	Account	Description	Year	Period Revenue
GOSHEN RURAL	FIRE PROTECTION DISTRICT			
60-6032	2 GOSHEN RFPD			
	60-6032-27101	Revenue	2021	\$1,937.73
			2020	\$208.68
			2019	\$149.88
			2018	\$84.00
			2017	\$11.57
			2016	\$8.42
			2015	\$1.07
			2014	\$0.44
			2013	\$0.48
			2012	\$0.49
			2011	\$0.12
			2010	\$0.03
			2009	\$0.39
			2008	\$0.33
			2007	\$0.35
			2006	\$0.14
			2005	\$0.02
			1999	\$0.25
	60-6032-27102	Interest Revenue	2021	\$18.33
			2020	\$16.91
			2019	\$23.19
			2018	\$19.24
			2017	\$3.82
			2016	\$3.42
			2015	\$0.47
			2014	\$0.21
			2013	\$0.27
			2012	\$0.34
			2011	\$0.07
			2010	\$0.02
			2009	\$0.35
			2008	\$0.31
			2007	\$0.36
			2006	\$0.15
			2005	\$0.03
			1999	\$0.23
	60-6032-27103	Refund Interest Revenue	2022	(\$4.14)
			Fund Total:	\$2,487.97



Fund Revenue Distribution For Period

From 03-01-2022 To 03-31-2022

istrict	Fund	Account	Description		Year	Period Revenue
			Distric	t Total:	\$2,487.97	
				Totals by Year:	2022	(\$4.14)
					2021	\$1,956.06
					2020	\$225.59
					2019	\$173.07
					2018	\$103.24
					2017	\$15.39
					2016	\$11.84
					2015	\$1.54
					2014	\$0.65
					2013	\$0.75
					2012	\$0.83
					2011	\$0.19
					2010	\$0.05
					2009	\$0.74
					2008	\$0.64
					2007	\$0.71
				II .		


2006

2005

1999

\$0.29

\$0.05



District Fur	nd Account	Description	Year	Period Revenue
HAZELDELL	RURAL FIRE PROTECTION DIS	TRICT		
60-	6034 HAZELDELL RFPD			
	60-6034-27101	Revenue	2021	\$578.57
	00 000 1 27 10 1		2020	\$62.09
			2019	\$35.08
			2018	\$19.72
			2017	\$2.73
			2016	\$1.96
			2015	\$0.25
			2014	\$0.06
			2013	\$0.10
			2012	\$0.11
			2011	\$0.03
			2010	\$0.01
			2009	\$0.12
			2008	\$0.10
			2007	\$0.10
			2006	\$0.05
			2005	\$0.01
	60-6034-27102	Interest Revenue	2021	\$5.49
			2020	\$5.02
			2019	\$5.44
			2018	\$4.53
			2017	\$0.90
			2016	\$0.80
			2015	\$0.10
			2014	\$0.03
			2013	\$0.06
			2012	\$0.07
			2011	\$0.02
			2009	\$0.11
			2008	\$0.09
			2007	\$0.11
			2006	\$0.05
			2005	\$0.01
	60-6034-27103	Refund Interest Revenue	2022	(\$1.23)
			Fund Total:	\$722.69



Fund Revenue Distribution For Period

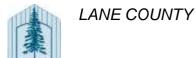
From 03-01-2022 To 03-31-2022

District	Fund	Account	Description	Year	Period Revenue
				District Total:	\$722.69
				Totals by Year: 2022	(\$1.23)
				2021	\$584.06
				2020	\$67.11
				2019	\$40.52
				2018	\$24.25
				2017	\$3.63
				2016	\$2.76
				2015	\$0.35
				2014	\$0.09
				2013	\$0.16
				2012	\$0.18
				2011	\$0.05
				2010	\$0.01
				2009	\$0.23
				2008	\$0.19
				2007	\$0.21
				T .	

2006

2005

\$0.10



District Fund Acc	ount	Description	Year	Period Revenue
JUNCTION CITY RURA	AL FIRE PROTECTION DIST			
60-6036 JU	UNCTION CITY RFPD			
60-6	6036-27101	Revenue	2021	\$4,967.81
			2020	\$524.94
			2019	\$301.28
			2018	\$164.98
			2017	\$22.34
			2016	\$15.88
			2015	\$2.05
			2014	\$1.04
			2013	\$1.12
			2012	\$1.18
			2011	\$0.23
			2010	\$0.05
			2009	\$0.86
			2008	\$0.71
			2007	\$0.82
			2006	\$0.34
			2005	\$0.06
			1999	\$0.22
60-6	6036-27102	Interest Revenue	2021	\$47.03
			2020	\$42.46
			2019	\$46.61
			2018	\$37.79
			2017	\$7.36
			2016	\$6.48
			2015	\$0.92
			2014	\$0.53
			2013	\$0.67
			2012	\$0.79
			2011	\$0.18
			2010	\$0.04
			2009	\$0.78
			2008	\$0.71
			2007	\$0.85
			2006	\$0.38
			2005	\$0.07
			1999	\$0.20
60-6	6036-27103	Refund Interest Revenue	2022	(\$10.53)
			Fund Total:	\$6,189.23



From 03-01-2022 To 03-31-2022

District Fund Description Year **Period Revenue** Account **District Total:** \$6,189.23 Totals by Year: 2022 (\$10.53)2021 \$5,014.84 2020 \$567.40 2019 \$347.89 2018 \$202.77 2017 \$29.70 2016 \$22.36 2015 \$2.97 2014 \$1.57 2013 \$1.79 2012 \$1.97 2011 \$0.41 2010 \$0.09 2009 \$1.64 2008 \$1.42 2007 \$1.67

2006

2005

1999

\$0.72

\$0.13



Fund Revenue Distribution For Period

District	Fund	Account	Description	Year	Period Revenue
LAKE C	REEK RI	URAL FIRE PROTECTION DIST			
	60-603	9 LAKE CREEK RFPD			
		60-6039-27101	Revenue	2021	\$431.81
				2020	\$45.97
				2019	\$26.38
				2018	\$14.64
				2017	\$2.06
				2016	\$1.52
				2015	\$0.19
				2014	\$0.07
				2013	\$0.07
				2012	\$0.09
				2011	\$0.02
				2009	\$0.09
				2008	\$0.07
				2007	\$0.08
				2006	\$0.03
				2005	\$0.01
				1999	\$0.07
		60-6039-27102	Interest Revenue	2021	\$4.06
				2020	\$3.75
				2019	\$4.12
				2018	\$3.39
				2017	\$0.71
				2016	\$0.60
				2015	\$0.08
				2014	\$0.04
				2013	\$0.05
				2012	\$0.06
				2011	\$0.01
				2009	\$0.08
				2008	\$0.07
				2007	\$0.08
				2006	\$0.04
				2005	\$0.01
				1999	\$0.06
		60-6039-27103	Refund Interest Revenue	2022	(\$0.92)
				Fund Total:	\$539.46



Fund Revenue Distribution For Period

From 03-01-2022 To 03-31-2022

istrict	Fund	Account	Description	Year	Period Revenue
			Dist	rict Total:	\$539.46
			Totals by Yea	r: 2022	(\$0.92)
				2021	\$435.87
				2020	\$49.72
				2019	\$30.50
				2018	\$18.03
				2017	\$2.77
				2016	\$2.12
				2015	\$0.27
				2014	\$0.11
				2013	\$0.12
				2012	\$0.15
				2011	\$0.03
				2009	\$0.17
				2008	\$0.14
				2007	\$0.16

\$0.07

\$0.02

\$0.13

2006 2005

1999



Fund Revenue Distribution For Period From 03-01-2022 To 03-31-2022

District	Fund	Account	Description	Year	Period Revenue
LANE F	IRE AUTI				
	60-603	0 LANE COUNTY FIRE DISTRICT #1			
		60-6030-27101	Revenue	2016	\$32.64
				2015	\$4.15
				2014	\$1.70
				2013	\$1.82
				2012	\$1.86
				2011	\$0.56
				2010	\$0.12
				2009	\$1.95
				2008	\$1.61
				2007	\$1.65
				2006	\$0.72
				2005	\$0.12
				1999	\$1.19
		60-6030-27102	Interest Revenue	2016	\$13.29
				2015	\$1.84
				2014	\$0.88
				2013	\$1.09
				2012	\$1.25
				2011	\$0.41
				2010	\$0.11
				2009	\$1.74
				2008	\$1.55
				2007	\$1.72
				2006	\$0.78
				2005	\$0.14
				1999	\$1.12
	CO CO 4	O LANG FIRE AUTHORITY		Fund Total:	\$76.01
	60-6040			2024	0.17.100.71
		60-6040-27101	Revenue	2021	\$17,188.74
				2020	\$1,809.92
				2019	\$1,036.35
				2018	\$582.21
				2017	\$80.28
				2016	\$24.16
				2015	\$3.04
				2014	\$1.15
				2013	\$1.26
				2012	\$1.27
				2011	\$0.38
				2010	\$0.08
				2009	\$1.39
				2008	\$1.10 \$1.16
				2007	\$1.16 \$0.51
				2006	\$0.51
				2005	\$0.08
		60 6040 27102	Interest Revenue	1999	\$0.93 \$163.50
		60-6040-27102	Interest Revenue	2021	\$162.59 \$146.48
				2020	\$146.48 \$160.43
				2019	\$160.42 \$133.33
				2018 2017	\$133.33 \$26.38
				2017	\$26.38



Fund Revenue Distribution For Period

District	Fund	Account	Description		Year	Period Revenue
		60-6040-27102	Interest Revenue		2016	\$9.86
					2015	\$1.36
					2014	\$0.59
					2013	\$0.75
					2012	\$0.85
					2011	\$0.29
					2010	\$0.07
					2009	\$1.24
					2008	\$1.08
					2007	\$1.21
					2006	\$0.56
					2005	\$0.10
		00 00 10 07100	D (11 : 12		1999	\$0.86
		60-6040-27103	Refund Interest Revenue		2022	(\$36.38)
				Fund	l Total:	\$21,345.65
				Distric	t Total:	\$21,421.66
				Totals by Year:	2022	(\$36.38)
					2021	\$17,351.33
					2020	\$1,956.40
					2019	\$1,196.77
					2018	\$715.54
					2017	\$106.66
					2016	\$79.95
					2015	\$10.39
					2014	\$4.32
					2013	\$4.92
					2012	\$5.23
					2011	\$1.64
					2010	\$0.38
					2009	\$6.32
					2008	\$5.34
					2007	\$5.74
					2006	\$2.57
					2005	\$0.44
					1999	\$4.10



Fund Revenue Distribution For Period

District	Fund	Account	Description	Year	Period Revenue
LORANE	E RURAL	FIRE PROTECTION DISTRICT			_
	60-6042	2 LORANE RFPD			
		60-6042-27101	Revenue	2021	\$382.08
				2020	\$41.18
				2019	\$23.53
				2018	\$13.45
				2017	\$1.87
				2016	\$1.51
				2015	\$0.19
				2014	\$0.07
				2013	\$0.09
				2012	\$0.09
				2011	\$0.03
				2009	\$0.10
				2008	\$0.11
				2007	\$0.12
				2006	\$0.05
				2005	\$0.01
				1999	\$0.09
		60-6042-27102	Interest Revenue	2021	\$3.61
				2020	\$3.33
				2019	\$3.67
				2018	\$3.10
				2017	\$0.61
				2016	\$0.60
				2015	\$0.08
				2014	\$0.04
				2013	\$0.05
				2012	\$0.06
				2011	\$0.02
				2009	\$0.09
				2008	\$0.12
				2007	\$0.13
				2006	\$0.07
				2005	\$0.01
				1999	\$0.08
		60-6042-27103	Refund Interest Revenue	2022	(\$0.80)
				Fund Total:	\$479.44



Fund Revenue Distribution For Period


From 03-01-2022 To 03-31-2022

District	Fund	Account	Description	Year	Period Revenue
			District Total:	\$479.44	
				Totals by Year: 2022	(\$0.80)
				2021	\$385.69
				2020	\$44.51
				2019	\$27.20
				2018	\$16.55
				2017	\$2.48
				2016	\$2.11
				2015	\$0.27
				2014	\$0.11
				2013	\$0.14
				2012	\$0.15
				2011	\$0.05
				2009	\$0.19
				2008	\$0.23
				2007	\$0.25
				2006	\$0.12

2005

1999

\$0.02



District Fund	Account	Description	Year	Period Revenue
LOWELL RURA	L FIRE PROTECTION DISTRICT			
60-604	14 LOWELL RFPD			
	60-6044-27101	Revenue	2021	\$1,854.13
			2020	\$190.20
			2019	\$108.33
			2018	\$60.16
			2017	\$8.28
			2016	\$5.86
			2015	\$0.75
			2014	\$0.31
			2013	\$0.34
			2012	\$0.36
			2011	\$0.11
			2010	\$0.03
			2009	\$0.41
			2008	\$0.34
			2007	\$0.36
			2006	\$0.15
			2005	\$0.03
			1999	\$0.21
	60-6044-27102	Interest Revenue	2021	\$17.53
			2020	\$15.41
			2019	\$16.77
			2018	\$13.79
			2017	\$2.72
			2016	\$2.40
			2015	\$0.32
			2014	\$0.15
			2013	\$0.18
			2012	\$0.22
			2011	\$0.07
			2010	\$0.03
			2009	\$0.36
			2008	\$0.33
			2007	\$0.37
			2006	\$0.17
			2005	\$0.03
			1999	\$0.19
	60-6044-27103	Refund Interest Revenue	2022	(\$3.86)
			Fund Total:	\$2,297.54



Fund Revenue Distribution For Period

From 03-01-2022 To 03-31-2022

istrict	Fund	Account	Description		Year	Period Revenue
				Distric	t Total:	\$2,297.54
				Totals by Year:	2022	(\$3.86)
					2021	\$1,871.66
					2020	\$205.61
					2019	\$125.10
					2018	\$73.95
					2017	\$11.00
					2016	\$8.26
					2015	\$1.07
					2014	\$0.46
					2013	\$0.52
					2012	\$0.58
					2011	\$0.18
					2010	\$0.06
					2009	\$0.77
					2008	\$0.67
					2007	\$0.73

2006

2005

1999

\$0.32

\$0.06



Fund Revenue Distribution For Period

District	Fund	Account	Description	Year	Period Revenue
MAPLET	TON FIRE	DEPARTMENT			
	60-6060	MAPLETON FIRE DISTRICT			
		60-6060-27101	Revenue	2021	\$317.10
				2020	\$34.51
				2019	\$19.93
				2018	\$11.40
				2017	\$2.33
				2016	\$1.69
				2015	\$0.22
				2014	\$0.08
				2013	\$0.09
				2012	\$0.10
				2011	\$0.03
				2010	\$0.01
				2009	\$0.10
				2008	\$0.09
				2007	\$0.09
				2006	\$0.03
				1999	\$0.06
		60-6060-27102	Interest Revenue	2021	\$2.99
				2020	\$2.81
				2019	\$3.08
				2018	\$2.63
				2017	\$0.78
				2016	\$0.70
				2015	\$0.09
				2014	\$0.04
				2013	\$0.05
				2012	\$0.06
				2011	\$0.02
				2009	\$0.09
				2008	\$0.09
				2007	\$0.10
				2006	\$0.03
				2005	\$0.01
				1999	\$0.05
		60-6060-27103	Refund Interest Revenue	2022	(\$0.69)
				Fund Total:	\$400.79



Fund Revenue Distribution For Period

From 03-01-2022 To 03-31-2022

istrict	Fund	Account	Description	Year	Period Revenue
			District	t Total:	\$400.79
			Totals by Year:	2022	(\$0.69)
				2021	\$320.09
				2020	\$37.32
				2019	\$23.01
				2018	\$14.03
				2017	\$3.11
				2016	\$2.39
				2015	\$0.31
				2014	\$0.12
				2013	\$0.14
				2012	\$0.16
				2011	\$0.05
				2010	\$0.01
				2009	\$0.19
				2008	\$0.18
				2007	\$0.19

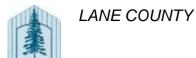
2006

2005

1999

\$0.06

\$0.01



District Fund	I Account	Description	Year	Period Revenue
MCKENZIE RU	IRAL FIRE PROTECTION DISTRICT			
60-60	072 MCKENZIE RFPD			
	60-6072-27101	Revenue	2021	\$5,191.56
			2020	\$614.18
			2019	\$325.98
			2018	\$183.43
			2017	\$25.24
			2016	\$18.15
			2015	\$2.31
			2014	\$0.95
			2013	\$1.03
			2012	\$1.06
			2011	\$0.32
			2010	\$0.07
			2009	\$1.22
			2008	\$1.01
			2007	\$1.05
			2006	\$0.45
			2005	\$0.07
			1999	\$0.55
	60-6072-27102	Interest Revenue	2021	\$49.11
			2020	\$49.70
			2019	\$50.46
			2018	\$41.99
			2017	\$8.29
			2016	\$7.40
			2015	\$1.04
			2014	\$0.49
			2013	\$0.62
			2012	\$0.70
			2011	\$0.23
			2010	\$0.05
			2009	\$1.08
			2008	\$0.97
			2007	\$1.09
			2006	\$0.50
			2005	\$0.09
			1999	\$0.53
	60-6072-27103	Refund Interest Revenue	2022	(\$11.67)
	DTO MOVENTIE DEDD DOND		Fund Total:	\$6,571.30
62-60	072 MCKENZIE RFPD - BOND 62-6072-27102	Interest Revenue	1999	\$0.01
	02-0012-21102	interest ivevenue	-	
			Fund Total:	\$0.01



Fund Revenue Distribution For Period

From 03-01-2022 To 03-31-2022

istrict	Fund	Account	Description		Year	Period Revenue
				Distric	t Total:	\$6,571.31
				Totals by Year:	2022	(\$11.67)
					2021	\$5,240.67
					2020	\$663.88
					2019	\$376.44
					2018	\$225.42
					2017	\$33.53
					2016	\$25.55
					2015	\$3.35
					2014	\$1.44
					2013	\$1.65
					2012	\$1.76
					2011	\$0.55
					2010	\$0.12
					2009	\$2.30
					2008	\$1.98
					2007	\$2.14

2006

2005

1999

\$0.95

\$0.16

\$1.09



Fund Revenue Distribution For Period

District Fund Account	Description	Year	Period Revenue
MOHAWK VALLEY RURAL FIRE PROTEC	CTION DIST		
60-6045 MOHAWK VALLEY R	RFPD		
60-6045-27101	Revenue	2021	\$2,870.79
		2020	\$308.48
		2019	\$176.59
		2018	\$98.28
		2017	\$11.12
		2016	\$7.92
		2015	\$1.00
		2014	\$0.42
		2013	\$0.45
		2012	\$0.46
		2011	\$0.13
		2010	\$0.03
		2009	\$0.46
		2008	\$0.48
		2007	\$0.50
		2006	\$0.22
		2005	\$0.04
		1999	\$0.44
60-6045-27102	Interest Revenue	2021	\$27.17
		2020	\$24.96
		2019	\$27.35
		2018	\$22.51
		2017	\$3.65
		2016	\$3.22
		2015	\$0.44
		2014	\$0.20
		2013	\$0.25
		2012	\$0.31
		2011	\$0.11
		2010	\$0.03
		2009	\$0.41
		2008	\$0.46
		2007	\$0.52
		2006	\$0.24
		2005	\$0.05
		1999	\$0.42
60-6045-27103	Refund Interest Revenue	2022	(\$6.14)
		Fund Total:	\$3,583.97



Fund Revenue Distribution For Period

From 03-01-2022 To 03-31-2022

istrict	Fund	Account	Description		Year	Period Revenue
				Distric	t Total:	\$3,583.97
			Totals	s by Year:	2022	(\$6.14)
					2021	\$2,897.96
					2020	\$333.44
					2019	\$203.94
					2018	\$120.79
					2017	\$14.77
					2016	\$11.14
					2015	\$1.44
					2014	\$0.62
					2013	\$0.70
					2012	\$0.77
					2011	\$0.24
					2010	\$0.06
					2009	\$0.87
					2008	\$0.94
					2007	\$1.02
						·

2006

2005

1999

\$0.46

\$0.09



Fund Revenue Distribution For Period

District	Fund	Account	Description		Year	Period Revenue
MONRO	E RURAI	L FIRE PROTECTION DISTRICT 5J				
	60-6046	6 MONROE RFPD				
		60-6046-27101	Revenue		2021	\$105.41
					2020	\$11.06
					2019	\$6.61
					2018	\$3.88
					2017	\$0.54
					2016	\$0.39
					2015	\$0.05
					2014	\$0.02
					2013	\$0.02
					2012	\$0.02
					2009	\$0.03
					2008	\$0.02
					2007	\$0.02
					2006	\$0.01
		00 00 40 074 00	Internal December		1999	\$0.02
		60-6046-27102	Interest Revenue		2021	\$0.97
					2020	\$0.88
					2019	\$1.01
					2018	\$0.88
					2017	\$0.17
					2016	\$0.17
					2015	\$0.02 \$0.04
					2014	\$0.01
					2013	\$0.01
					2012	\$0.01 \$0.03
					2009	\$0.03
					2008	\$0.02
					2007 2006	\$0.02 \$0.01
					1999	\$0.02
		60-6046-27103	Refund Interest Revenue		2022	(\$0.22)
		00-0040-27103	Refulid interest Revenue		-	
				Fund	Total:	\$132.11
				District	Total:	\$132.11
				Totals by Year:	2022	(\$0.22)
					2021	\$106.38
					2020	\$11.94
					2019	\$7.62
					2018	\$4.76
					2017	\$0.71
					2016	\$0.56
					2015	\$0.07
					2014	\$0.03
					2013	\$0.03
					2012	\$0.03
					2009	\$0.06
					2008	\$0.04
					2007	\$0.04
					2006	\$0.02
					1999	\$0.04



Fund Revenue Distribution For Period

From 03-01-2022 To 03-31-2022

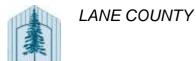
District Fund	Account	Description	Year	Period Revenue
OREGON DEPT.	OF FORESTRY			
55-000	O OREGON DEPT. OF FOREST	ΓRY		
	55-0000-27101	Revenue	2021	\$1,013.48
			2020	\$108.91
			2019	\$60.87
			2018	\$35.76
			2017	\$3.92
			2016	\$2.83
			2015	\$0.35
			2014	\$0.15
			2013	\$0.17
			2012	\$0.18
			2011	\$0.05
			2010	\$0.01
			2009	\$0.20
			2008	\$0.18
			2007	\$0.17
			2006	\$0.07
			2005	\$0.01
			1999	\$0.13
	55-0000-27102	Interest Revenue	2021	\$9.57
			2020	\$8.81
			2019	\$9.43
			2018	\$8.17
			2017	\$1.28
			2016	\$1.14
			2015	\$0.16
			2014	\$0.08
			2013	\$0.11
			2012	\$0.12
			2011	\$0.04
			2010	\$0.01
			2009	\$0.17
			2008	\$0.17
			2007	\$0.18
			2006	\$0.08
			2005	\$0.01
			1999	\$0.13
	55-0000-27103	Refund Interest Revenue	2022	(\$2.16)
			Fund Total:	\$1,264.94
55-000				
	55-0001-27101	Revenue	2021	\$1,091.23
			2020	\$126.71
			2019	\$74.58
			2018	\$43.24
			2017	\$4.05
			2016	\$2.99
			2015	\$0.39
			2014	\$0.16
			2013	\$0.17
			2012	\$0.18
			2011	\$0.05
			2010	\$0.01

Page 1



Fund Revenue Distribution For Period

District	Fund	Account	Description	Year	Period Revenue
		55-0001-27101	Revenue	2009	\$0.21
				2008	\$0.28
				2007	\$0.15
				2006	\$0.07
				2005	\$0.01
				1999	\$0.14
		55-0001-27102	Interest Revenue	2021	\$10.28
				2020	\$10.25
				2019	\$11.56
				2018	\$9.91
				2017	\$1.32
				2016	\$1.21
				2015	\$0.17
				2014	\$0.08
				2013	\$0.11
				2012	\$0.12
				2011	\$0.04
				2010	\$0.01
				2009	\$0.19
				2008	\$0.23
				2007	\$0.16
				2006	\$0.08
				2005	\$0.01
				1999	\$0.13
		55-0001-27103	Refund Interest Revenue	2022	(\$2.41)
				Fund Total:	\$1,388.07
	55-000				
		55-0002-27101	Revenue	2021	\$1,733.29
				2020	\$178.71
				2019	\$103.66
				2018	\$52.23
				2017	\$8.07
				2016	\$5.74
				2015	\$0.74
				2014	\$0.32
				2013	\$0.35
				2012	\$0.35
				2011	\$0.11
				2010	\$0.03
				2009	\$0.37
				2008	\$0.34
				2007	\$0.31
				2006	\$0.14
				2005	\$0.02
				1999	\$0.30
		55-0002-27102	Interest Revenue	2021	\$16.41
				2020	\$14.44
				2019	\$16.05
				2018	\$11.93
				2017	\$2.66
				2016	\$2.36
				2015	\$0.32
				2015 2014	\$0.32 \$0.15



District	Fund	Account	Description	Year	Period Revenue
		55-0002-27102	Interest Revenue	2012	\$0.22
				2011	\$0.06
				2010	\$0.01
				2009	\$0.33
				2008	\$0.31
				2007	\$0.32
				2006	\$0.15
				2005	\$0.03
				1999	\$0.28
		55-0002-27103	Refund Interest Revenue	2022	(\$3.63)
	FF 0000			Fund Total:	\$2,147.67
	55-0003	OREGON DEPT. OF FORESTRY 55-0003-27101	Revenue	2021	\$2,078.65
		33-0003-27101	Revenue	2020	\$230.61
				2019	\$134.98
				2018	\$69.25
				2017	\$9.96
				2016	\$7.37
				2015	\$0.92
				2014	\$0.39
				2013	\$0.43
				2012	\$0.45
				2011	\$0.13
				2010	\$0.03
				2009	\$0.48
				2008	\$0.61
				2007	\$0.35
				2006	\$0.16
				2005	\$0.03
				1999	\$0.32
		55-0003-27102	Interest Revenue	2021	\$19.69
				2020	\$18.67
				2019	\$20.89
				2018	\$15.85
				2017	\$3.27
				2016	\$3.01
				2015	\$0.40
				2014	\$0.18
				2013	\$0.24
				2012	\$0.30
				2011	\$0.11
				2010	\$0.03
				2009	\$0.43
				2008	\$0.51
				2007	\$0.36
				2006	\$0.17
				2005	\$0.03
				1999	\$0.30
		55-0003-27103	Refund Interest Revenue	2022	(\$4.52)
				Fund Total:	\$2,615.04



Fund Revenue Distribution For Period

From 03-01-2022 To 03-31-2022

istrict	Fund	Account	Description	Year	Period Revenue	
				Dis	trict Total:	\$7,415.72
			Totals by Ye	ar: 2022	(\$12.72)	
				2021	\$5,972.60	
				2020	\$697.11	
				2019	\$432.02	
				2018	\$246.34	
				2017	\$34.53	
				2016	\$26.65	
				2015	\$3.45	
				2014	\$1.51	
				2013	\$1.77	
				2012	\$1.92	
				2011	\$0.59	
				2010	\$0.14	
				2009	\$2.38	
				2008	\$2.63	
				2007	\$2.00	

2006


2005

1999

\$0.92

\$0.15

\$1.73



District Fund	Account	Description	Year	Period Revenue
PLEASANT HILI	L RURAL FIRE PROTECTION DIST			
60-604	8 PLEASANT HILL RFPD			
	60-6048-27101	Revenue	2021	\$1,447.46
			2020	\$155.81
			2019	\$88.03
			2018	\$49.37
			2017	\$6.93
			2016	\$4.94
			2015	\$0.62
			2014	\$0.24
			2013	\$0.27
			2012	\$0.27
			2011	\$0.08
			2010	\$0.01
			2009	\$0.28
			2008	\$0.23
			2007	\$0.24
			2006	\$0.10
			2005	\$0.02
			1999	\$0.19
	60-6048-27102	Interest Revenue	2021	\$13.71
			2020	\$12.60
			2019	\$13.62
			2018	\$11.31
			2017	\$2.28
			2016	\$2.03
			2015	\$0.27
			2014	\$0.12
			2013	\$0.16
			2012	\$0.18
			2011	\$0.05
			2010	\$0.01
			2009	\$0.25
			2008	\$0.22
			2007	\$0.25
			2006	\$0.12
			2005	\$0.02
			1999	\$0.18
	60-6048-27103	Refund Interest Revenue	2022	(\$3.10)
			Fund Total:	\$1,809.37



Fund Revenue Distribution For Period

From 03-01-2022 To 03-31-2022

istrict	Fund	Account	Description		Year	Period Revenue
			District	Total:	\$1,809.37	
				Totals by Year:	2022	(\$3.10)
					2021	\$1,461.17
					2020	\$168.41
					2019	\$101.65
					2018	\$60.68
					2017	\$9.21
					2016	\$6.97
					2015	\$0.89
					2014	\$0.36
					2013	\$0.43
					2012	\$0.45
					2011	\$0.13
					2010	\$0.02
					2009	\$0.53
					2008	\$0.45
					2007	\$0.49
				1		l l

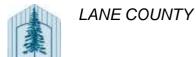
2006

2005

1999

\$0.22

\$0.04



District Fund Account	Description	Year	Period Revenue
SANTA CLARA RURAL FIRE PROTECTION DIST			
60-6052 SANTA CLARA RFPD			
60-6052-27101	Revenue	2021	\$3,754.73
		2020	\$408.17
		2019	\$234.15
		2018	\$131.74
		2017	\$18.19
		2016	\$13.12
		2015	\$1.67
		2014	\$0.48
		2013	\$0.82
		2012	\$0.82
		2011	\$0.25
		2010	\$0.05
		2009	\$0.87
		2008	\$0.46
		2007	\$0.49
		2006	\$0.22
		2005	\$0.04
		1999	\$0.44
60-6052-27102	Interest Revenue	2021	\$35.54
		2020	\$33.06
		2019	\$36.24
		2018	\$30.15
		2017	\$5.97
		2016	\$5.35
		2015	\$0.76
		2014	\$0.23
		2013	\$0.50
		2012	\$0.57
		2011	\$0.19
		2010	\$0.04
		2009	\$0.78
		2008	\$0.45
		2007	\$0.51
		2006	\$0.24
		2005	\$0.04
		1999	\$0.42
60-6052-27103	Refund Interest Revenue	2022	(\$8.09)
		Fund Total:	\$4,709.66



Fund Revenue Distribution For Period

From 03-01-2022 To 03-31-2022

istrict	Fund	Account	Description		Year	Period Revenue
				District	Total:	\$4,709.66
				Totals by Year:	2022	(\$8.09)
					2021	\$3,790.27
					2020	\$441.23
					2019	\$270.39
					2018	\$161.89
					2017	\$24.16
					2016	\$18.47
					2015	\$2.43
					2014	\$0.71
					2013	\$1.32
					2012	\$1.39
					2011	\$0.44
					2010	\$0.09
					2009	\$1.65
					2008	\$0.91
					2007	\$1.00

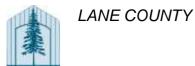
2006

2005

1999

\$0.46

\$0.08



District Fund	Account	Description	Year	Period Revenue
SIUSLAW VALLI	EY FIRE & RESCUE			
60-605	6 SIUSLAW VALLEY FIRE & RESCUE			
	60-6056-27101	Revenue	2021	\$9,693.41
			2020	\$1,037.07
			2019	\$592.30
			2018	\$244.42
			2017	\$33.36
			2016	\$24.01
			2015	\$3.06
			2014	\$1.26
			2013	\$1.14
			2012	\$1.11
			2011	\$0.34
			2010	\$0.05
			2009	\$0.92
			2008	\$0.79
			2007	\$0.82
			2006	\$0.34
			2005	\$0.06
			1999	\$0.60
	60-6056-27102	Interest Revenue	2021	\$91.70
			2020	\$83.94
			2019	\$91.69
			2018	\$55.95
			2017	\$10.96
			2016	\$9.79
			2015	\$1.37
			2014	\$0.64
			2013	\$0.68
			2012	\$0.74
			2011	\$0.24
			2010	\$0.05
			2009	\$0.83
			2008	\$0.76
			2007	\$0.84
			2006	\$0.39
			2005	\$0.07
			1999	\$0.55
	60-6056-27103	Refund Interest Revenue	2022	(\$20.69)
			Fund Total:	\$11,965.56



Fund Revenue Distribution For Period

From 03-01-2022 To 03-31-2022

District Fund Description Year **Period Revenue** Account **District Total:** \$11,965.56 Totals by Year: 2022 (\$20.69)2021 \$9,785.11 2020 \$1,121.01 2019 \$683.99 2018 \$300.37 2017 \$44.32 2016 \$33.80 2015 \$4.43

2014

2013

2012

2011

2010

2009

2008

2007

2006

2005

1999

\$1.90

\$1.82

\$1.85

\$0.58

\$0.10

\$1.75

\$1.55

\$1.66

\$0.73

\$0.13

\$1.15



Fund Revenue Distribution For Period

District Fund	Account	Description	Year	Period Revenue
SOUTH LANE CO	OUNTY FIRE & RESCUE			
60-606	5 SOUTH LANE COUNTY FIRE & R	RESCUE		
	60-6065-27101	Revenue	2021	\$11,040.23
			2020	\$1,399.26
			2019	\$795.60
			2018	\$450.66
			2017	\$62.16
			2016	\$44.49
			2015	\$4.68
			2014	\$1.88
			2013	\$2.04
			2012	\$1.49
			2011	\$0.45
			2010	\$0.09
			2009	\$1.54
			2008	\$1.26
			2007	\$1.30
			2006	\$0.57
			2005	\$0.09
	60-6065-27102	Interest Revenue	2021	\$104.43
			2020	\$113.24
			2019	\$123.15
			2018	\$103.19
			2017	\$20.42
			2016	\$18.11
			2015	\$2.11
			2014	\$0.97
			2013	\$1.22
			2012	\$1.00
			2011	\$0.34
			2010	\$0.08
			2009	\$1.38
			2008	\$1.22
			2007	\$1.36
			2006	\$0.61
			2005	\$0.11
	60-6065-27103	Refund Interest Revenue	2022	(\$25.75)
			Fund Total:	\$14,274.98



Fund Revenue Distribution For Period

From 03-01-2022 To 03-31-2022

District Fund Description Year **Period Revenue** Account **District Total:** \$14,274.98 Totals by Year: 2022 (\$25.75) 2021 \$11,144.66 2020 \$1,512.50 2019 \$918.75 2018 \$553.85 2017 \$82.58 2016 \$62.60 2015 \$6.79 2014 \$2.85 2013 \$3.26 2012 \$2.49 2011 \$0.79 2010 \$0.17 2009 \$2.92 2008 \$2.48

2007

2006

2005

\$2.66

\$1.18



Fund Revenue Distribution For Period

District Fund	Account	Description	Year	Period Revenue
SOUTHERN LAN	IE COUNTY FIRE PROTECTION DIS			
60-606	4 SOUTHERN LANE COUNTY FIRE PF	OTECTION DISTRICT		
	60-6064-27101	Revenue	1999	\$0.36
	60-6064-27102	Interest Revenue	1999	\$0.34
			Fund Total:	\$0.70
			District Total:	\$0.70
			Totals by Year: 1999	\$0.70



Fund Revenue Distribution For Period

District	Fund	Account	Description	Year	Period Revenue
SWISSH	IOME DE	ADWOOD RURAL FIRE PROTECTION			
	60-606	SWISSHOME DEADWOOD RFPD			
		60-6068-27101	Revenue	2021	\$273.70
				2020	\$29.55
				2019	\$16.90
				2018	\$7.38
				2017	\$1.03
				2016	\$0.74
				2015	\$0.09
				2014	\$0.03
				2013	\$0.04
				2012	\$0.05
				2011	\$0.01
				2009	\$0.05
				2008	\$0.04
				2007	\$0.04
				2006	\$0.02
				1999	\$0.04
		60-6068-27102	Interest Revenue	2021	\$2.60
				2020	\$2.42
				2019	\$2.58
				2018	\$1.70
				2017	\$0.32
				2016	\$0.30
				2015	\$0.04
				2014	\$0.02
				2013	\$0.02
				2012	\$0.03
				2011	\$0.01
				2009	\$0.04
				2008	\$0.04
				2007	\$0.05
				2006	\$0.02
				1999	\$0.04
		60-6068-27103	Refund Interest Revenue	2022	(\$0.58)
				Fund Total:	\$339.36



Fund Revenue Distribution For Period

From 03-01-2022 To 03-31-2022

District	Fund	Account	Description	Ye	ear	Period Revenue
				District To	otal:	\$339.36
				Totals by Year: 202)22	(\$0.58)
				202)21	\$276.30
				202	20	\$31.97
				201	19	\$19.48
				201	18	\$9.08
				201)17	\$1.35
				201	16	\$1.04
				201)15	\$0.13
				201)14	\$0.05
				201)13	\$0.06
				201)12	\$0.08
				201)11	\$0.02
				200	009	\$0.09
				200	800	\$0.08
				200	007	\$0.09

2006

1999

\$0.04



Fund Revenue Distribution For Period

District	Fund	Account	Description	Year	Period Revenue
UPPER	MCKENZ	IE RURAL FIRE PROTECTION DIS			
	60-6075	UPPER MCKENZIE RFPD			
		60-6075-27101	Revenue	2021	\$752.29
				2020	\$94.93
				2019	\$52.75
				2018	\$29.49
				2017	\$4.15
				2016	\$3.01
				2015	\$0.38
				2014	\$0.15
				2013	\$0.16
				2012	\$0.12
				2011	\$0.04
				2010	\$0.01
				2009	\$0.11
				2008	\$0.09
				2007	\$0.09
				2006	\$0.02
				2005	\$0.01
				1999	\$0.07
		60-6075-27102	Interest Revenue	2021	\$7.12
				2020	\$7.70
				2019	\$8.17
				2018	\$6.76
				2017	\$1.36
				2016	\$1.23
				2015	\$0.17
				2014	\$0.08
				2013	\$0.10
				2012	\$0.08
				2011	\$0.02
				2009	\$0.09
				2008	\$0.09
				2007	\$0.10
				2006	\$0.03
				2005	\$0.01
				1999	\$0.06
		60-6075-27103	Refund Interest Revenue	2022	(\$1.75)
				Fund Total:	\$969.29



Fund Revenue Distribution For Period

From 03-01-2022 To 03-31-2022

istrict	Fund	Account	Description		Year	Period Revenue
				District	Total:	\$969.29
				Totals by Year:	2022	(\$1.75)
					2021	\$759.41
					2020	\$102.63
					2019	\$60.92
					2018	\$36.25
					2017	\$5.51
					2016	\$4.24
					2015	\$0.55
					2014	\$0.23
					2013	\$0.26
					2012	\$0.20
					2011	\$0.06
					2010	\$0.01
					2009	\$0.20
					2008	\$0.18
					2007	\$0.19

2006

2005

1999

\$0.05

\$0.02



Fund Revenue Distribution For Period

District Fund Acc	count	Description	Year	Period Revenue
WILLAKENZIE RURA	L FIRE PROTECTION DIST			
60-6080 V	VILLAKENZIE RFPD			
60-	6080-27101	Revenue	2021	\$2,000.38
			2020	\$222.85
			2019	\$127.68
			2018	\$71.72
			2017	\$9.88
			2016	\$7.12
			2015	\$0.92
			2014	\$0.39
			2013	\$0.44
			2012	\$0.45
			2011	\$0.13
			2010	\$0.03
			2009	\$0.47
			2008	\$0.39
			2007	\$0.41
			2006	\$0.17
			2005	\$0.03
			1999	\$0.23
60-	6080-27102	Interest Revenue	2021	\$18.91
			2020	\$18.02
			2019	\$19.76
			2018	\$16.43
			2017	\$3.25
			2016	\$2.90
			2015	\$0.40
			2014	\$0.18
			2013	\$0.24
			2012	\$0.31
			2011	\$0.11
			2010	\$0.03
			2009	\$0.42
			2008	\$0.37
			2007	\$0.42
			2006	\$0.20
			2005	\$0.04
			1999	\$0.22
60-	6080-27103	Refund Interest Revenue	2022	(\$4.35)
			Fund Total:	\$2,521.55



Fund Revenue Distribution For Period


From 03-01-2022 To 03-31-2022

istrict	Fund	Account	Description		Year	Period Revenue
				District	Total:	\$2,521.55
				Totals by Year:	2022	(\$4.35)
					2021	\$2,019.29
					2020	\$240.87
					2019	\$147.44
					2018	\$88.15
					2017	\$13.13
					2016	\$10.02
					2015	\$1.32
					2014	\$0.57
					2013	\$0.68
					2012	\$0.76
					2011	\$0.24
					2010	\$0.06
					2009	\$0.89
					2008	\$0.76
					2007	\$0.83
					2006	\$0.37
						· ·

2005

1999

\$0.07



District Fund	Account	Description	Year	Period Revenue
ZUMWALT RUF	RAL FIRE PROTECTION DISTRICT			
60-60	84 ZUMWALT RFPD			
	60-6084-27101	Revenue	2021	\$1,148.72
			2020	\$121.73
			2019	\$70.00
			2018	\$40.26
			2017	\$5.50
			2016	\$4.07
			2015	\$0.49
			2014	\$0.19
			2013	\$0.21
			2012	\$0.21
			2011	\$0.06
			2010	\$0.01
			2009	\$0.22
			2008	\$0.19
			2007	\$0.20
			2006	\$0.09
			2005	\$0.02
			1999	\$0.13
	60-6084-27102	Interest Revenue	2021	\$10.87
			2020	\$9.87
			2019	\$10.84
			2018	\$9.25
			2017	\$1.80
			2016	\$1.67
			2015	\$0.22
			2014	\$0.10
			2013	\$0.12
			2012	\$0.15
			2011	\$0.04
			2010	\$0.01
			2009	\$0.20
			2008	\$0.18
			2007	\$0.21
			2006	\$0.10
			2005	\$0.02
			1999	\$0.12
	60-6084-27103	Refund Interest Revenue	2022	(\$2.43)
			Fund Total:	\$1,435.64



Fund Revenue Distribution For Period

From 03-01-2022 To 03-31-2022

istrict	Fund	Account	Description	Year	Period Revenue
			District	Total:	\$1,435.64
			Totals by Year:	2022	(\$2.43)
				2021	\$1,159.59
				2020	\$131.60
				2019	\$80.84
				2018	\$49.51
				2017	\$7.30
				2016	\$5.74
				2015	\$0.71
				2014	\$0.29
				2013	\$0.33
				2012	\$0.36
				2011	\$0.10
				2010	\$0.02
				2009	\$0.42
				2008	\$0.37
				2007	\$0.41

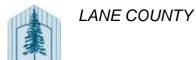
2006

2005

1999

\$0.19

\$0.04



District	Fund	Account	Description	Year	Period Revenue
FERN R	IDGE LIB	RARY DISTRICT			
	69-6925	FERN RIDGE LIBRARY DISTRICT			
		69-6925-27101	Revenue	2021	\$2,516.98
				2020	\$268.31
				2019	\$152.39
				2018	\$85.02
				2017	\$11.73
				2016	\$7.18
				2015	\$0.91
				2014	\$0.38
				2013	\$0.39
				2012	\$0.41
				2011	\$0.13
				2010	\$0.03
				2009	\$0.43
				2008	\$0.36
				2007	\$0.37
				2006	\$0.15
				2005	\$0.03
				1999	\$0.22
		69-6925-27102	Interest Revenue	2021	\$23.80
				2020	\$21.71
				2019	\$23.59
				2018	\$19.50
				2017	\$3.87
				2016	\$2.93
				2015	\$0.39
				2014	\$0.18
				2013	\$0.22
				2012	\$0.26
				2011	\$0.11
				2010	\$0.03
				2009	\$0.38
				2008	\$0.34
				2007	\$0.38
				2006	\$0.17
				2005	\$0.03
				1999	\$0.20
		69-6925-27103	Refund Interest Revenue	2022	(\$5.36)
				Fund Total:	\$3,138.15



Fund Revenue Distribution For Period

From 03-01-2022 To 03-31-2022

istrict	Fund	Account	Description		Year	Period Revenue
				District	t Total:	\$3,138.15
				Totals by Year:	2022	(\$5.36)
					2021	\$2,540.78
					2020	\$290.02
					2019	\$175.98
					2018	\$104.52
					2017	\$15.60
					2016	\$10.11
					2015	\$1.30
					2014	\$0.56
					2013	\$0.61
					2012	\$0.67
					2011	\$0.24
					2010	\$0.06
					2009	\$0.81
					2008	\$0.70
					2007	\$0.75

2006

2005

1999

\$0.32

\$0.06



Fund Revenue Distribution For Period

District	Fund	Account	Description	Year	Period Revenue
LANE LI	BRARY	DISTRICT			
	69-6950	LANE LIBRARY DISTRICT			
		69-6950-27101	Revenue	2021	\$1,536.90
				2020	\$165.82
				2019	\$94.97
				2018	\$53.01
				2017	\$7.20
				2016	\$5.13
				2015	\$0.64
				2014	\$0.25
				2013	\$0.27
				2012	\$0.31
				2011	\$0.08
				2010	\$0.01
				2009	\$0.29
				2008	\$0.24
				2007	\$0.24
				2006	\$0.10
				2005	\$0.02
		69-6950-27102	Interest Revenue	2021	\$14.52
				2020	\$13.41
				2019	\$14.69
				2018	\$12.10
				2017	\$2.38
				2016	\$2.11
				2015	\$0.29
				2014	\$0.13
				2013	\$0.17
				2012	\$0.19
				2011	\$0.06
				2010	\$0.01
				2009	\$0.26
				2008	\$0.24
				2007	\$0.26
				2006	\$0.12
				2005	\$0.02
		69-6950-27103	Refund Interest Revenue	2022	(\$3.30)
				Fund Total:	\$1,923.14



Fund Revenue Distribution For Period


From 03-01-2022 To 03-31-2022

trict	Fund	Account	Description	Year	ar	Period Revenue
				District Tota	tal:	\$1,923.14
				Totals by Year: 2022	22	(\$3.30)
				2021	21	\$1,551.42
				2020	20	\$179.23
				2019	19	\$109.66
				2018	18	\$65.11
				2017	17	\$9.58
				2016	16	\$7.24
				2015	15	\$0.93
				2014	14	\$0.38
				2013	13	\$0.44
				2012	12	\$0.50
				2011	11	\$0.14
				2010	10	\$0.02
				2009	09	\$0.55
				2008	08	\$0.48
				2007	07	\$0.50

2006

2005

\$0.22



District F	Fund	Account	Description	Year	Period Revenue
SIUSLAW	PUBLIC	LIBRARY DISTRICT			
6	9-6975	SIUSLAW PUBLIC LIBRAF	RY DISTRICT		
		69-6975-27101	Revenue	2021	\$3,588.83
				2020	\$384.12
				2019	\$219.72
				2018	\$122.35
				2017	\$16.83
				2016	\$12.09
				2015	\$1.54
				2014	\$0.64
				2013	\$0.69
				2012	\$0.71
				2011	\$0.21
				2010	\$0.05
				2009	\$0.75
				2008	\$0.71
				2007	\$0.74
				2006	\$0.32
				2005	\$0.05
				1999	\$0.58
		69-6975-27102	Interest Revenue	2021	\$33.94
				2020	\$31.09
				2019	\$34.00
				2018	\$28.04
				2017	\$5.51
				2016	\$4.93
				2015	\$0.71
				2014	\$0.34
				2013	\$0.42
				2012	\$0.48
				2011	\$0.17
				2010	\$0.04
				2009	\$0.67
				2008	\$0.69
				2007	\$0.77
				2006	\$0.36
				2005	\$0.06
				1999	\$0.54
		69-6975-27103	Refund Interest Revenue	2022	(\$7.66)
				Fund Total:	\$4,486.03



Fund Revenue Distribution For Period

From 03-01-2022 To 03-31-2022

District	Fund	Account	Description	Year	Period Revenue
			District	Total:	\$4,486.03
			Totals by Year:	2022	(\$7.66)
				2021	\$3,622.77
				2020	\$415.21
				2019	\$253.72
				2018	\$150.39
				2017	\$22.34
				2016	\$17.02
				2015	\$2.25
				2014	\$0.98
				2013	\$1.11
				2012	\$1.19
				2011	\$0.38
				2010	\$0.09
				2009	\$1.42
				2008	\$1.40
				2007	\$1.51

2006

2005

1999

\$0.68

\$0.11

\$1.12



District	Fund	Account	Description	Year	Period Revenue
RIVER F	ROAD PA	RK & RECREATION DISTRICT			
	70-7010	RIVER ROAD PARK & RECREATION	IDISTRICT		
		70-7010-27101	Revenue	2021	\$6,848.89
				2020	\$743.75
				2019	\$425.95
				2018	\$240.84
				2017	\$32.99
				2016	\$23.86
				2015	\$3.05
				2014	\$1.36
				2013	\$1.53
				2012	\$1.56
				2011	\$0.47
				2010	\$0.11
				2009	\$1.60
				2008	\$1.19
				2007	\$1.26
				2006	\$0.57
				2005	\$0.10
				1999	\$1.20
		70-7010-27102	Interest Revenue	2021	\$64.78
				2020	\$60.19
				2019	\$65.93
				2018	\$55.14
				2017	\$10.85
				2016	\$9.72
				2015	\$1.36
				2014	\$0.69
				2013	\$0.91
				2012	\$1.04
				2011	\$0.35
				2010	\$0.08
				2009	\$1.42
				2008	\$1.15
				2007	\$1.31
				2006	\$0.61
				2005	\$0.12
				1999	\$1.12
		70-7010-27103	Refund Interest Revenue	2022	(\$14.73)
				Fund Total:	\$8,592.32



Fund Revenue Distribution For Period

From 03-01-2022 To 03-31-2022

istrict	Fund	Account	Description	Yea	ar	Period Revenue
				District Tota	al:	\$8,592.32
				Totals by Year: 2022	22	(\$14.73)
				202	21	\$6,913.67
				2020	20	\$803.94
				2019	19	\$491.88
				2018	18	\$295.98
				2017	17	\$43.84
				2016	16	\$33.58
				2015	15	\$4.41
				2014	14	\$2.05
				2013	13	\$2.44
				2012	12	\$2.60
				2011	11	\$0.82
				2010	10	\$0.19
				2009)9	\$3.02
				2008	08	\$2.34
				2007)7	\$2.57
				1		· ·

2006

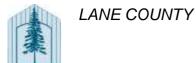
2005

1999

\$1.18

\$0.22

\$2.32



District	Fund	Account	Description	Year	Period Revenue
WILLAM	IALANE I	PARK & RECREATION DIST	TRICT		
	70-7020	WILLAMALANE PARK	& RECREATION DISTRICT		
		70-7020-27101	Revenue	2021	\$39,378.02
				2020	\$4,295.26
				2019	\$2,512.07
				2018	\$1,423.53
				2017	\$196.93
				2016	\$143.13
				2015	\$18.22
				2014	\$7.81
				2013	\$8.61
				2012	\$7.33
				2011	\$2.19
				2010	\$0.49
				2009	\$7.60
				2008	\$6.54
				2007	\$6.99
				2006	\$3.05
				2005	\$0.54
				1999	\$5.87
		70-7020-27102	Interest Revenue	2021	\$372.48
				2020	\$347.63
				2019	\$388.85
				2018	\$325.96
				2017	\$64.69
				2016	\$58.30
				2015	\$8.14
				2014	\$3.98
				2013	\$5.13
				2012	\$4.90
				2011	\$1.64
				2010	\$0.39
				2009	\$6.76
				2008	\$6.39
				2007	\$7.26
				2006	\$3.33
				2005	\$0.64
				1999	\$5.45
		70-7020-27103	Refund Interest Revenue	2022	(\$84.88)
				Fund Total:	\$49,551.22



Fund Revenue Distribution For Period

From 03-01-2022 To 03-31-2022

District Fund Description Year **Period Revenue** Account **District Total:** \$49,551.22 Totals by Year: 2022 (\$84.88)2021 \$39,750.50 \$4,642.89 2020 2019 \$2,900.92 2018 \$1,749.49 \$261.62 2017 2016 \$201.43 2015 \$26.36 2014 \$11.79 2013 \$13.74 2012 \$12.23 2011 \$3.83 2010 \$0.88 2009 \$14.36 2008 \$12.93 2007 \$14.25

2006

2005

1999

\$6.38

\$1.18

\$11.32



Fund Revenue Distribution For Period From 03-01-2022 To 03-31-2022

District Fund Account Description Year **Period Revenue ALSEA SCHOOL DISTRICT 7J** 45-4114 ALSEA SCHOOL DISTRICT 7J 45-4114-27101 Revenue 2021 \$46.65 2020 \$3.74 2019 \$2.14 2018 \$1.21 2017 \$0.17 2016 \$0.12 2015 \$0.01 2014 \$0.01 2013 \$0.01 2012 \$0.01 2009 \$0.01 2008 \$0.01 2007 \$0.01 45-4114-27102 Interest Revenue 2021 \$0.67 2020 \$0.46 2019 \$0.50 2018 \$0.42 2017 \$0.06 2016 \$0.06 2015 \$0.01 2012 \$0.01 2009 \$0.01 2008 \$0.01 2007 \$0.01 1999 \$0.01 45-4114-27103 Refund Interest Revenue 2022 (\$0.09)**Fund Total:** \$56.24 **District Total:** \$56.24 Totals by Year: (\$0.09) 2022 2021 \$47.32 2020 \$4.20 2019 \$2.64 2018 \$1.63 2017 \$0.23 2016 \$0.18 2015 \$0.02 2014 \$0.01 2013 \$0.01 2012 \$0.02 2009 \$0.02 2008 \$0.02 2007 \$0.02

1999



Run: 4/1/2022 8:47:50 AM

LANE COUNTY

Fund Revenue Distribution For Period

District Fu	nd Account	Description	Year	Period Revenue
BETHEL SCI	HOOL DISTRICT 52			
45-	4052 BETHEL SCHOOL DISTR	ICT 52		
	45-4052-27101	Revenue	2021	\$58,044.10
			2020	\$6,284.43
			2019	\$3,597.40
			2018	\$2,007.45
			2017	\$271.35
			2016	\$189.85
			2015	\$32.41
			2014	\$13.20
			2013	\$14.11
			2012	\$14.67
			2011	\$4.42
			2010	\$1.00
			2009	\$17.60
			2008	\$14.67
			2007	\$14.57
			2006	\$6.40
			2005	\$1.06
			1999	\$12.18
	45-4052-27102	Interest Revenue	2021	\$848.74
			2020	\$784.74
			2019	\$852.02
			2018	\$700.76
			2017	\$127.63
			2016	\$111.91
			2015	\$22.37
			2014	\$10.41
			2013	\$12.97
			2012	\$15.21
			2011	\$5.08
			2010	\$1.23
			2009	\$24.22
			2008	\$21.61
			2007	\$23.39
			2006	\$10.78
			2005	\$1.95
			1999	\$17.50
	45-4052-27103	Refund Interest Revenue	2022	(\$124.61)
			Fund Total:	\$74,008.78
47-	4521 BETHEL SCHOOL DISTR	ICT 52 BOND		
	47-4521-27101	Revenue	2021	\$20,687.55
			2020	\$2,303.77
			2019	\$1,123.76
			2018	\$621.31
			2017	\$86.70
			2016	\$61.34
	47-4521-27102	Interest Revenue	2021	\$302.48
			2020	\$287.67
			2019	\$266.15
			2018	\$216.85
			2017	\$40.79
			2016	\$36.15



From 03-01-2022 To 03-31-2022

OKESON	5		110111 03-01-2022 10 03-31-2022		
District	Fund	Account	Description	Year	Period Revenue
		47-4521-27103	Refund Interest Revenue	2022	(\$45.06)
				Fund Total:	\$25,989.46
				District Total:	\$99,998.24
				Totals by Year: 2022	(\$169.67)
				2021	\$79,882.87
				2020	\$9,660.61
				2019	\$5,839.33
				2018	\$3,546.37
				2017	\$526.47
				2016	\$399.25
				2015	\$54.78
				2014	\$23.61
				2013	\$27.08
				2012	\$29.88
				2011	\$9.50
				2010	\$2.23
				2009	\$41.82
				2008	\$36.28
				2007	\$37.96
				2006	\$17.18

2005

1999

\$3.01

\$29.68



Fund Revenue Distribution For Period

District	Fund	Account	Description	Year	Period Revenue
BLACHL	Y SCHO	OL DISTRICT 90			
	45-4090	BLACHLY SCHOOL DISTRICT			
		45-4090-27101	Revenue	2021	\$1,125.50
				2020	\$118.21
				2019	\$67.94
				2018	\$37.33
				2017	\$5.16
				2016	\$3.70
				2015	\$0.46
				2014	\$0.18
				2013	\$0.20
				2012	\$0.21
				2011	\$0.05
				2010	\$0.01
				2009	\$0.22
				2008	\$0.19
				2007	\$0.20
				2006	\$0.09
				2005	\$0.01
				1999	\$0.14
		45-4090-27102	Interest Revenue	2021	\$16.45
				2020	\$14.76
				2019	\$16.11
				2018	\$13.02
				2017	\$2.43
				2016	\$2.18
				2015	\$0.32
				2014	\$0.14
				2013	\$0.18
				2012	\$0.22
				2011	\$0.06
				2010	\$0.01
				2009	\$0.32
				2008	\$0.28
				2007	\$0.32
				2006	\$0.15
				2005	\$0.03
				1999	\$0.20
		45-4090-27103	Refund Interest Revenue	2022	(\$2.37)
				Fund Total:	\$1,424.61



Fund Revenue Distribution For Period

From 03-01-2022 To 03-31-2022

istrict	Fund	Account	Description		Year	Period Revenue
				Distric	t Total:	\$1,424.61
			Totals	s by Year:	2022	(\$2.37)
					2021	\$1,141.95
					2020	\$132.97
					2019	\$84.05
					2018	\$50.35
					2017	\$7.59
					2016	\$5.88
					2015	\$0.78
					2014	\$0.32
					2013	\$0.38
					2012	\$0.43
					2011	\$0.11
					2010	\$0.02
					2009	\$0.54
					2008	\$0.47
					2007	\$0.52

2006

2005

1999

\$0.24

\$0.04



Fund Revenue Distribution For Period

District	Fund	Account	Description	Year	Period Revenue
CRESW	ELL SCH	OOL DISTRICT 40			
	45-4040	CRESWELL SCHOOL DISTRICT 40			
		45-4040-27101	Revenue	2021	\$16,921.59
				2020	\$1,834.89
				2019	\$1,087.71
				2018	\$628.52
				2017	\$86.26
				2016	\$68.83
				2015	\$8.76
				2014	\$3.69
				2013	\$3.97
				2012	\$4.09
				2011	\$1.25
				2010	\$0.28
				2009	\$4.23
				2008	\$3.60
				2007	\$3.60
				2006	\$1.28
				2005	\$0.21
				1999	\$1.48
		45-4040-27102	Interest Revenue	2021	\$247.42
				2020	\$229.12
				2019	\$257.63
				2018	\$219.38
				2017	\$40.57
			2016	2016	\$40.57
				2015	\$6.06
				2014	\$2.89
				2013	\$3.64
				2012	\$4.23
				2011	\$1.43
				2010	\$0.35
				2009	\$5.82
			2008	\$5.31	
			2007	\$5.78	
				2006	\$2.17
				2005	\$0.39
				1999	\$2.13
		45-4040-27103	Refund Interest Revenue	2022	(\$36.36)
				Fund Total:	\$21,702.77



Fund Revenue Distribution For Period

From 03-01-2022 To 03-31-2022

District Fund Description Year **Period Revenue** Account **District Total:** \$21,702.77 Totals by Year: 2022 (\$36.36)2021 \$17,169.01 2020 \$2,064.01 2019 \$1,345.34 2018 \$847.90 \$126.83 2017 2016 \$109.40 2015 \$14.82 2014 \$6.58 2013 \$7.61 2012 \$8.32 2011 \$2.68 2010 \$0.63 2009 \$10.05 2008 \$8.91

2007

2006

2005

1999

\$9.38

\$3.45

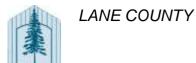
\$0.60

\$3.61



Fund Revenue Distribution For Period

District	Fund	Account	Description	Year	Period Revenue
CROW-A	APPLEG	ATE-LORANE SCHOOL DIS	STRICT 66		
	45-4066	CROW-APPLEGATE-LO	ORANE SCHOOL DISTRICT 66		
		45-4066-27101	Revenue	2021	\$6,459.02
				2020	\$680.47
				2019	\$380.10
				2018	\$211.68
				2017	\$27.95
				2016	\$17.10
				2015	\$2.12
				2014	\$0.86
				2013	\$0.92
				2012	\$0.94
				2011	\$0.32
				2010	\$0.07
				2009	\$1.15
				2008	\$0.98
				2007	\$1.02
				2006	\$0.44
				2005	\$0.07
				1999	\$0.83
		45-4066-27102	Interest Revenue	2021	\$94.45
				2020	\$84.96
				2019	\$90.02
				2018	\$73.87
				2017	\$13.16
				2016	\$10.09
				2015	\$1.46
				2014	\$0.66
				2013	\$0.82
				2012	\$0.97
				2011	\$0.35
				2010	\$0.09
				2009	\$1.57
				2008	\$1.46
				2007	\$1.64
				2006	\$0.75
				2005	\$0.13
				1999	\$1.20
		45-4066-27103	Refund Interest Revenue	2022	(\$13.68)
				Fund Total:	\$8,150.01



From 03-01-2022 To 03-31-2022

istrict	Fund	Account	Description		Year	Period Revenue
				District	t Total:	\$8,150.01
				Totals by Year:	2022	(\$13.68)
					2021	\$6,553.47
					2020	\$765.43
					2019	\$470.12
					2018	\$285.55
					2017	\$41.11
					2016	\$27.19
					2015	\$3.58
					2014	\$1.52
					2013	\$1.74
					2012	\$1.91
					2011	\$0.67
					2010	\$0.16
					2009	\$2.72
					2008	\$2.44
					2007	\$2.66

2006


2005

1999

\$1.19

\$0.20

\$2.03



District Fund Account	Description	Year	Period Revenue
EUGENE SCHOOL DISTRICT 4J			
45-4004 EUGENE SCHOOL DISTRICT 4J			
45-4004-27101	Revenue	2021	\$414,124.70
		2020	\$48,166.09
		2019	\$27,349.45
		2018	\$14,054.64
		2017	\$1,888.05
		2016	\$1,330.97
		2015	\$168.64
		2014	\$68.12
		2013	\$71.83
		2012	\$68.70
		2011	\$21.87
		2010	\$5.02
		2009	\$83.89
		2008	\$67.82
		2007	\$70.89
		2006	\$31.71
		2005	\$5.12
		1999	\$43.18
45-4004-27102	Interest Revenue	2021	\$6,055.47
		2020	\$6,014.44
		2019	\$6,477.41
		2018	\$4,906.09
		2017	\$888.26
		2016	\$784.54
		2015	\$116.41
		2014	\$53.78
		2013	\$65.96
		2012	\$71.21
		2011	\$25.22
		2010	\$6.22
		2009	\$115.48
		2008	\$101.54
		2007	\$113.78
		2006	\$53.47
		2005	\$9.37
		1999	\$62.02
45-4004-27103	Refund Interest Revenue	2022	(\$922.80)
		Fund Total:	\$532,618.56



Fund Revenue Distribution For Period

From 03-01-2022 To 03-31-2022

District Fund Description **Period Revenue** Account Year **District Total:** \$532,618.56 Totals by Year: 2022 (\$922.80)2021 \$420,180.17 \$54,180.53 2020 2019 \$33,826.86 2018 \$18,960.73 2017 \$2,776.31 2016 \$2,115.51 2015 \$285.05 2014 \$121.90 2013 \$137.79 2012 \$139.91 2011 \$47.09 2010 \$11.24 2009 \$199.37 2008 \$169.36 2007 \$184.67

2006


2005

1999

\$85.18

\$14.49

\$105.20



District	Fund	Account	Description	Year	Period Revenue
FERN R	IDGE SC	HOOL DISTRICT 28J			
	45-4028	FERN RIDGE SCHOOL DISTRICT 28J			
		45-4028-27101	Revenue	2021	\$22,451.88
				2020	\$2,456.77
				2019	\$1,433.08
				2018	\$796.13
				2017	\$108.96
				2016	\$77.35
				2015	\$9.87
				2014	\$4.00
				2013	\$4.36
				2012	\$4.43
				2011	\$1.37
				2010	\$0.29
				2009	\$4.57
				2008	\$3.78
				2007	\$3.78
				2006	\$1.74
				2005	\$0.29
				1999	\$2.96
		45-4028-27102	Interest Revenue	2021	\$328.27
				2020	\$306.79
				2019	\$339.43
				2018	\$277.90
				2017	\$51.26
				2016	\$45.58
				2015	\$6.83
				2014	\$3.17
				2013	\$4.03
				2012	\$4.58
				2011	\$1.57
				2010	\$0.37
				2009	\$6.30
				2008	\$5.58
				2007	\$6.07
				2006	\$2.92
				2005	\$0.53
				1999	\$4.26
		45-4028-27103	Refund Interest Revenue	2022	(\$48.46)
				Fund Total:	\$28,712.59



Fund Revenue Distribution For Period

From 03-01-2022 To 03-31-2022

District	Fund	Account	Description	Year	Period Revenue
			Distri	ct Total:	\$28,712.59
			Totals by Year:	2022	(\$48.46)
				2021	\$22,780.15
				2020	\$2,763.56
				2019	\$1,772.51
				2018	\$1,074.03
				2017	\$160.22
				2016	\$122.93
				2015	\$16.70
				2014	\$7.17
				2013	\$8.39
				2012	\$9.01
				2011	\$2.94
				2010	\$0.66
				2009	\$10.87

2008

2007

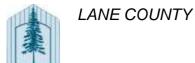
2006

2005 1999 \$9.36

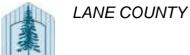
\$9.85

\$4.66 \$0.82

\$7.22



District	Fund	Account	Description	Year	Period Revenue
HARRIS		CHOOL DISTRICT 7			
	45-4055	HARRISBURG SCHOOL DISTRICT/V	NYATT		
		45-4055-27101	Revenue	1999	\$0.01
		45-4055-27102	Interest Revenue	1999	\$0.01
				Fund Total:	\$0.02
	45-4155	HARRISBURG SCHOOL DISTRICT			
		45-4155-27101	Revenue	2021	\$648.09
				2020	\$69.89
				2019	\$39.97
				2018	\$28.76
				2017	\$3.81
				2016	\$2.74
				2015	\$0.35
				2014	\$0.14
				2013	\$0.15
				2012	\$0.16
				2011	\$0.04
				2010	\$0.01
				2009	\$0.16
				2008	\$0.14
				2007	\$0.15
				2006	\$0.07
				2005	\$0.01
				1999	\$0.10
		45-4155-27102	Interest Revenue	2021	\$9.50
				2020	\$8.71
				2019	\$9.43
				2018	\$10.06
				2017	\$1.79
				2016	\$1.61
				2015	\$0.24
				2014	\$0.11
				2013	\$0.13
				2012	\$0.17
				2011	\$0.05
				2010	\$0.01
				2009	\$0.24
				2008	\$0.21
				2007	\$0.24
				2006	\$0.12
				2005	\$0.02
				1999	\$0.13
		45-4155-27103	Refund Interest Revenue	2022	(\$1.38)
		43 4133 27 103	Notalia interest Neveride		
	47-4111	HARRISBURG SCHOOL DISTRICT		Fund Total:	\$836.13
	77-4111	47-4111-27101	Pavanua	2021	\$220.93
		41-4111-21101	Revenue		
				2020	\$24.01 \$14.84
		47 4444 07400	Internet Devices	2019	\$14.84
		47-4111-27102	Interest Revenue	2021	\$3.22
				2020	\$2.99
		47 4444 07400	B (11) 15	2019	\$3.53
		47-4111-27103	Refund Interest Revenue	2022	(\$0.46)



From 03-01-2022 To 03-31-2022

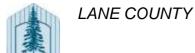
District	Fund	Account	Description	Year	Period Revenue
				Fund Total:	\$269.06
				District Total:	\$1,105.21
				Totals by Year: 2022	(\$1.84)
				2021	\$881.74
				2020	\$105.60
				2019	\$67.77
				2018	\$38.82
				2017	\$5.60
				2016	\$4.35
				2015	\$0.59
				2014	\$0.25
				2013	\$0.28
				2012	\$0.33
				2011	\$0.09
				2010	\$0.02
				2009	\$0.40
				2008	\$0.35
				2007	\$0.39
				2006	\$0.19
					•

2005

1999

\$0.03

\$0.25



District F	Fund	Account	Description	Year	Period Revenue
JUNCTION	N CITY	SCHOOL DISTRICT 69			
4	45-4069	JUNCTION CITY SCHO	OL DISTRICT 69		
		45-4069-27101	1-27101 Revenue	2021	\$25,813.05
				2020	\$2,729.22
				2019	\$1,567.75
				2018	\$869.64
				2017	\$118.64
				2016	\$84.68
				2015	\$7.96
				2014	\$3.25
				2013	\$3.41
				2012	\$3.46
				2011	\$1.06
				2010	\$0.24
				2009	\$3.70
				2008	\$3.04
				2007	\$3.09
				2006	\$1.34
				2005	\$0.22
				1999	\$3.15
		45-4069-27102	Interest Revenue	2021	\$377.44
				2020	\$340.79
				2019	\$371.33
				2018	\$303.58
				2017	\$55.81
				2016	\$49.93
				2015	\$5.48
				2014	\$2.57
				2013	\$3.11
				2012	\$3.59
				2011	\$1.22
				2010	\$0.29
				2009	\$5.09
				2008	\$4.51
				2007	\$4.95
				2006	\$2.28
				2005	\$0.41
				1999	\$4.53
		45-4069-27103	Refund Interest Revenue	2022	(\$54.76)
				Fund Total:	\$32,699.05



Fund Revenue Distribution For Period

From 03-01-2022 To 03-31-2022

District Fund Description Year **Period Revenue** Account **District Total:** \$32,699.05 Totals by Year: 2022 (\$54.76)2021 \$26,190.49 2020 \$3,070.01 2019 \$1,939.08 2018 \$1,173.22 2017 \$174.45 2016 \$134.61 2015 \$13.44 2014 \$5.82 2013 \$6.52 2012 \$7.05 2011 \$2.28 2010 \$0.53 2009 \$8.79 2008 \$7.55 2007 \$8.04

2006


2005

1999

\$3.62

\$0.63

\$7.68



District	Fund	Account	Description	Year	Period Revenue
LANE CO	OMMUNI	TY COLLEGE			
	48-4180	LANE COMMUNITY COLLEGE			
		48-4180-27101	Revenue	2021	\$113,793.65
				2020	\$12,335.05
				2019	\$6,134.99
				2018	\$3,448.74
				2017	\$472.11
				2016	\$334.86
				2015	\$41.60
				2014	\$17.83
				2013	\$19.24
				2012	\$19.73
				2011	\$6.08
				2010	\$1.34
				2009	\$20.83
				2008	\$17.17
				2007	\$17.15
				2006	\$7.67
				2005	\$1.33
				1999	\$13.78
		48-4180-27102	Interest Revenue	2021	\$1,663.93
				2020	\$1,540.27
				2019	\$1,453.02
				2018	\$1,203.87
				2017	\$222.12
				2016	\$197.38
				2015	\$28.71
				2014	\$14.08
				2013	\$17.67
				2012	\$20.45
				2011	\$7.01
				2010	\$1.65
				2009	\$28.67
				2008	\$25.34
				2007	\$27.53
				2006	\$12.92
				2005	\$2.43
				1999	\$19.78
		48-4180-27103	Refund Interest Revenue	2022	(\$244.44)
				Fund Total:	\$142,945.54



Fund Revenue Distribution For Period

From 03-01-2022 To 03-31-2022

istrict	Fund	Account	Description	Year	Period Revenue
				District Total:	\$142,945.54
				Totals by Year: 2022	(\$244.44)
				2021	\$115,457.58
				2020	\$13,875.32
				2019	\$7,588.01
				2018	\$4,652.61
				2017	\$694.23
				2016	\$532.24
				2015	\$70.31
				2014	\$31.91
				2013	\$36.91
				2012	\$40.18
				2011	\$13.09
				2010	\$2.99
				2009	\$49.50
				2008	\$42.51
				2007	\$44.68


\$20.59

\$3.76

\$33.56

2006 2005

1999



District	Fund	Account	Description	Year	Period Revenue
LANE E	DUCATIO	N SERVICE DISTRICT			
	05-0000	LANE EDUCATION SER	VICE DISTRICT		
		05-0000-27101	Revenue	2021	\$26,319.56
				2020	\$2,834.13
				2019	\$1,617.10
				2018	\$904.62
				2017	\$123.63
				2016	\$88.05
				2015	\$11.23
				2014	\$4.57
				2013	\$4.90
				2012	\$5.05
				2011	\$1.54
				2010	\$0.33
				2009	\$5.41
				2008	\$4.38
				2007	\$4.59
				2006	\$2.01
				2005	\$0.34
				1999	\$3.44
		05-0000-27102	Interest Revenue	2021	\$384.85
				2020	\$353.89
				2019	\$382.97
				2018	\$315.75
				2017	\$58.15
				2016	\$51.90
				2015	\$7.76
				2014	\$3.62
				2013	\$4.50
				2012	\$5.22
				2011	\$1.77
				2010	\$0.43
				2009	\$7.45
				2008	\$6.57
				2007	\$7.37
				2006	\$3.38
				2005	\$0.61
				1999	\$4.95
		05-0000-27103	Refund Interest Revenue	2022	(\$56.36)
				Fund Total:	\$33,479.66



Fund Revenue Distribution For Period

From 03-01-2022 To 03-31-2022

istrict	Fund	Account	Description	Year	Period Revenue
			District	Total:	\$33,479.66
			Totals by Year:	2022	(\$56.36)
				2021	\$26,704.41
				2020	\$3,188.02
				2019	\$2,000.07
				2018	\$1,220.37
				2017	\$181.78
				2016	\$139.95
				2015	\$18.99
				2014	\$8.19
				2013	\$9.40
				2012	\$10.27
				2011	\$3.31
				2010	\$0.76
				2009	\$12.86
				2008	\$10.95
					*

2007

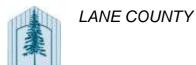
2006 2005

1999

\$11.96 \$5.39

\$0.95

\$8.39



District	Fund	Account	Description	Year	Period Revenue
LINCOL	N COUN	TY SCHOOL DISTRICT 14	43		
	45-414	3 LINCOLN COUNTY S	CHOOL DISTRICT		
		45-4143-27101	Revenue	2021	\$877.32
				2020	\$96.11
				2019	\$53.08
				2018	\$30.68
				2017	\$4.20
				2016	\$3.02
				2015	\$0.38
				2014	\$0.15
				2013	\$0.16
				2012	\$0.17
				2011	\$0.05
				2010	\$0.01
				2009	\$0.20
				2008	\$0.15
				2007	\$0.16
				2006	\$0.07
				2005	\$0.01
				1999	\$0.12
		45-4143-27102	Interest Revenue	2021	\$12.82
				2020	\$12.00
				2019	\$12.59
				2018	\$10.73
				2017	\$1.97
				2016	\$1.78
				2015	\$0.26
				2014	\$0.12
				2013	\$0.15
				2012	\$0.17
				2011	\$0.06
				2010	\$0.01
				2009	\$0.28
				2008	\$0.24
				2007	\$0.26
				2006	\$0.12
				2005	\$0.02
				1999	\$0.17
		45-4143-27103	Refund Interest Revenue	2022	(\$1.89)
	45 440	E LINCOLN COUNTY C	CUCOL DISTRICT 405	Fund Total:	\$1,117.90
	45-416	45-4165-27102	CHOOL DISTRICT 165 Interest Revenue	1999	\$0.01
		10 7100 21102	interest revenue		
				Fund Total:	\$0.01



Fund Revenue Distribution For Period

From 03-01-2022 To 03-31-2022

istrict	Fund	Account	Description	Year	Period Revenue
			District	Total:	\$1,117.91
			Totals by Year:	2022	(\$1.89)
				2021	\$890.14
				2020	\$108.11
				2019	\$65.67
				2018	\$41.41
				2017	\$6.17
				2016	\$4.80
				2015	\$0.64
				2014	\$0.27
				2013	\$0.31
				2012	\$0.34
				2011	\$0.11
				2010	\$0.02
				2009	\$0.48
				2008	\$0.39
				2007	\$0.42
					· ·

2006

2005

1999

\$0.19

\$0.03

\$0.30



Fund Revenue Distribution For Period

District	Fund	Account	Description	Year	Period Revenue
LINN-BE	ENTON-L	INCOLN ESD			
	45-4170	LINN-BENTON-LINCOLN ESD			
		45-4170-27101	Revenue	2021	\$106.77
				2020	\$11.44
				2019	\$6.49
				2018	\$3.67
				2017	\$0.50
				2016	\$0.36
				2015	\$0.05
				2014	\$0.02
				2013	\$0.02
				2012	\$0.02
				2009	\$0.03
				2008	\$0.02
				2007	\$0.02
				1999	\$0.02
		45-4170-27102	Interest Revenue	2021	\$1.55
				2020	\$1.42
				2019	\$1.53
				2018	\$1.28
				2017	\$0.23
				2016	\$0.21
				2015	\$0.03
				2014	\$0.01
				2013	\$0.01
				2012	\$0.02
				2011	\$0.01
				2009	\$0.03
				2008	\$0.03
				2007	\$0.03
				2006	\$0.02
				1999	\$0.02
		45-4170-27103	Refund Interest Revenue	2022	(\$0.23)
				Fund Total:	\$135.63



Fund Revenue Distribution For Period

From 03-01-2022 To 03-31-2022

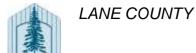
Totals by Year: 2022 (\$0.23)	District	Fund	Account	Description	Year	Period Revenue
2021 \$108.32 2020 \$12.86 2019 \$8.02 2018 \$4.95 2017 \$0.73 2016 \$0.57 2015 \$0.08 2014 \$0.03 2013 \$0.03 2012 \$0.04 2011 \$0.01 2009 \$0.06 2008 \$0.05					District Tota	l: \$135.63
2020 \$12.86 2019 \$8.02 2018 \$4.95 2017 \$0.73 2016 \$0.57 2015 \$0.08 2014 \$0.03 2013 \$0.03 2012 \$0.04 2011 \$0.01 2009 \$0.06 2008 \$0.05					Totals by Year: 2022	(\$0.23)
2019 \$8.02 2018 \$4.95 2017 \$0.73 2016 \$0.57 2015 \$0.08 2014 \$0.03 2012 \$0.04 2011 \$0.01 2009 \$0.06 2008 \$0.05					2021	\$108.32
2018 \$4.95 2017 \$0.73 2016 \$0.57 2015 \$0.08 2014 \$0.03 2013 \$0.03 2012 \$0.04 2011 \$0.01 2009 \$0.06 2008 \$0.05					2020	\$12.86
2017 \$0.73 2016 \$0.57 2015 \$0.08 2014 \$0.03 2013 \$0.03 2012 \$0.04 2011 \$0.01 2009 \$0.06 2008 \$0.05					2019	\$8.02
2016 \$0.57 2015 \$0.08 2014 \$0.03 2013 \$0.03 2012 \$0.04 2011 \$0.01 2009 \$0.06 2008 \$0.05					2018	\$4.95
2015 \$0.08 2014 \$0.03 2013 \$0.03 2012 \$0.04 2011 \$0.01 2009 \$0.06 2008 \$0.05					2017	\$0.73
2014 \$0.03 2013 \$0.03 2012 \$0.04 2011 \$0.01 2009 \$0.06 2008 \$0.05					2016	\$0.57
2013 \$0.03 2012 \$0.04 2011 \$0.01 2009 \$0.06 2008 \$0.05					2015	\$0.08
2012 \$0.04 2011 \$0.01 2009 \$0.06 2008 \$0.05					2014	\$0.03
2011 \$0.01 2009 \$0.06 2008 \$0.05					2013	\$0.03
2009 \$0.06 2008 \$0.05					2012	\$0.04
2008 \$0.05					2011	\$0.01
2008 \$0.05					2009	
					2008	
					2007	

2006

1999

\$0.02

\$0.04



District Fund	Account	Description	Year	Period Revenue
LOWELL SCHOO	L DISTRICT 71			
45-4071	LOWELL SCHOOL DISTRICT 71			
	45-4071-27101	Revenue	2021	\$5,400.59
			2020	\$558.43
			2019	\$318.89
			2018	\$176.84
			2017	\$19.94
			2016	\$13.49
			2015	\$1.68
			2014	\$0.67
			2013	\$0.72
			2012	\$0.77
			2011	\$0.23
			2010	\$0.05
			2009	\$0.83
			2008	\$0.68
			2007	\$0.71
			2006	\$0.31
			2005	\$0.05
			1999	\$0.55
	45-4071-27102	Interest Revenue	2021	\$78.92
			2020	\$69.70
			2019	\$75.54
			2018	\$61.72
			2017	\$9.38
			2016	\$7.96
			2015	\$1.18
			2014	\$0.53
			2013	\$0.66
			2012	\$0.81
			2011	\$0.29
			2010	\$0.07
			2009	\$1.14
			2008	\$1.02
			2007	\$1.15
			2006	\$0.53
			2005	\$0.09
			1999	\$0.79
	45-4071-27103	Refund Interest Revenue	2022	(\$11.33)
			Fund Total:	\$6,795.58



Fund Revenue Distribution For Period

From 03-01-2022 To 03-31-2022

istrict	Fund	Account	Description		Year	Period Revenue
				District	Total:	\$6,795.58
				Totals by Year:	2022	(\$11.33)
					2021	\$5,479.51
					2020	\$628.13
					2019	\$394.43
					2018	\$238.56
					2017	\$29.32
					2016	\$21.45
					2015	\$2.86
					2014	\$1.20
					2013	\$1.38
					2012	\$1.58
					2011	\$0.52
					2010	\$0.12
					2009	\$1.97
					2008	\$1.70

\$1.86

\$0.84


\$0.14

\$1.34

2007 2006

2005

1999



District Fund	Account	Description	Year	Period Revenue
MAPLETON SCH	OOL DISTRICT 32			
45-403	MAPLETON SCHOOL DISTRICT 32			
	45-4032-27101	Revenue	2021	\$3,064.56
			2020	\$328.74
			2019	\$190.55
			2018	\$105.80
			2017	\$14.56
			2016	\$10.37
			2015	\$1.04
			2014	\$0.42
			2013	\$0.46
			2012	\$0.48
			2011	\$0.15
			2010	\$0.04
			2009	\$0.54
			2008	\$0.46
			2007	\$0.47
			2006	\$0.20
			2005	\$0.03
			1999	\$0.36
	45-4032-27102	Interest Revenue	2021	\$44.79
			2020	\$41.04
			2019	\$45.13
			2018	\$36.94
			2017	\$6.88
			2016	\$6.11
			2015	\$0.73
			2014	\$0.34
			2013	\$0.42
			2012	\$0.51
			2011	\$0.17
			2010	\$0.04
			2009	\$0.74
			2008	\$0.68
			2007	\$0.75
			2006	\$0.34
			2005	\$0.06
			1999	\$0.52
	45-4032-27103	Refund Interest Revenue	2022	(\$6.56)
			Fund Total:	\$3,898.86



Fund Revenue Distribution For Period

From 03-01-2022 To 03-31-2022

istrict	Fund	Account	Description		Year	Period Revenue
				Distric	t Total:	\$3,898.86
				Totals by Year:	2022	(\$6.56)
					2021	\$3,109.35
					2020	\$369.78
					2019	\$235.68
					2018	\$142.74
					2017	\$21.44
					2016	\$16.48
					2015	\$1.77
					2014	\$0.76
					2013	\$0.88
					2012	\$0.99
					2011	\$0.32
					2010	\$0.08
					2009	\$1.28
					2008	\$1.14
					2007	\$1.22

2006

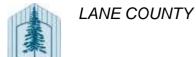
2005

1999

\$0.54

\$0.09

\$0.88



District Fund	Account	Description	Year	Period Revenue
MARCOLA SCHO	OOL DISTRICT 79J			
45-4079	MARCOLA SCHOOL DISTRICT 79J			
	45-4079-27101	Revenue	2021	\$4,559.84
			2020	\$491.99
			2019	\$281.42
			2018	\$156.37
			2017	\$21.29
			2016	\$15.28
			2015	\$1.92
			2014	\$0.53
			2013	\$0.57
			2012	\$0.59
			2011	\$0.17
			2010	\$0.04
			2009	\$0.60
			2008	\$0.50
			2007	\$0.52
			2006	\$0.22
			2005	\$0.04
			1999	\$0.55
	45-4079-27102	Interest Revenue	2021	\$66.68
			2020	\$61.42
			2019	\$66.65
			2018	\$54.61
			2017	\$10.02
			2016	\$9.03
			2015	\$1.34
			2014	\$0.43
			2013	\$0.53
			2012	\$0.62
			2011	\$0.21
			2010	\$0.05
			2009	\$0.83
			2008	\$0.75
			2007	\$0.84
			2006	\$0.39
			2005	\$0.07
			1999	\$0.79
	45-4079-27103	Refund Interest Revenue	2022	(\$9.77)
			Fund Total:	\$5,797.93



Fund Revenue Distribution For Period

From 03-01-2022 To 03-31-2022

isti ict	Fund	Account	Description		Year	Period Revenue
				District	Total:	\$5,797.93
				Totals by Year:	2022	(\$9.77)
					2021	\$4,626.52
					2020	\$553.41
					2019	\$348.07
					2018	\$210.98
					2017	\$31.31
					2016	\$24.31
					2015	\$3.26
					2014	\$0.96
					2013	\$1.10
					2012	\$1.21
					2011	\$0.38
					2010	\$0.09
					2009	\$1.43
					2008	\$1.25
					2007	\$1.36

2006

2005

1999

\$0.61

\$0.11

\$1.34



Fund Revenue Distribution For Period

District Fund	Account	Description	Year	Period Revenue
MCKENZIE SCH	IOOL DISTRICT 68			
45-406	8 MCKENZIE SCHOOL DISTRICT 68			
	45-4068-27101	Revenue	2021	\$5,625.26
			2020	\$702.20
			2019	\$400.67
			2018	\$225.93
			2017	\$30.88
			2016	\$31.82
			2015	\$4.06
			2014	\$1.68
			2013	\$1.82
			2012	\$1.89
			2011	\$0.55
			2010	\$0.12
			2009	\$1.92
			2008	\$1.59
			2007	\$1.69
			2006	\$0.73
			2005	\$0.12
			1999	\$1.31
	45-4068-27102	Interest Revenue	2021	\$82.24
			2020	\$87.66
			2019	\$94.90
			2018	\$78.87
			2017	\$14.53
			2016	\$18.75
			2015	\$2.81
			2014	\$1.31
			2013	\$1.68
			2012	\$1.96
			2011	\$0.65
			2010	\$0.16
			2009	\$2.66
			2008	\$2.40
			2007	\$2.72
			2006	\$1.24
			2005	\$0.22
			1999	\$1.91
	45-4068-27103	Refund Interest Revenue	2022	(\$13.02)
			Fund Total:	\$7,417.89



Fund Revenue Distribution For Period

From 03-01-2022 To 03-31-2022

District	Fund	Account	Description	Year	Period Revenue
			District	Total:	\$7,417.89
			Totals by Year:	2022	(\$13.02)
				2021	\$5,707.50
				2020	\$789.86
				2019	\$495.57
				2018	\$304.80
				2017	\$45.41
				2016	\$50.57
				2015	\$6.87
				2014	\$2.99
				2013	\$3.50
				2012	\$3.85
				2011	\$1.20
				2010	\$0.28
				2009	\$4.58
				2008	\$3.99
				2007	\$4.41

2006

2005

1999

\$1.97

\$0.34

\$3.22



Fund Revenue Distribution For Period

District	Fund	Account	Description	Year	Period Revenue
MONRO	E SCHO	OL DISTRICT 1J			_
	45-410	2 MONROE SCHOOL DISTRICT 1J			
		45-4102-27101	Revenue	2021	\$274.01
				2020	\$29.44
				2019	\$17.14
				2018	\$11.88
				2017	\$1.03
				2016	\$0.75
				2015	\$0.09
				2014	\$0.04
				2013	\$0.04
				2012	\$0.04
				2011	\$0.01
				2009	\$0.05
				2008	\$0.04
				2007	\$0.04
				2006	\$0.02
				1999	\$0.04
		45-4102-27102	Interest Revenue	2021	\$4.00
				2020	\$3.67
				2019	\$4.07
				2018	\$4.16
				2017	\$0.49
				2016	\$0.45
				2015	\$0.06
				2014	\$0.03
				2013	\$0.04
				2012	\$0.05
				2011	\$0.01
				2009	\$0.07
				2008	\$0.06
				2007	\$0.06
				2006	\$0.03
				2005	\$0.01
				1999	\$0.07
		45-4102-27103	Refund Interest Revenue	2022	(\$0.58)
				Fund Total:	\$351.41



Fund Revenue Distribution For Period

From 03-01-2022 To 03-31-2022

District	Fund	Account	Description	Year	Period Revenue
				District Total:	\$351.41
				Totals by Year: 2022	(\$0.58)
				2021	\$278.01
				2020	\$33.11
				2019	\$21.21
				2018	\$16.04
				2017	\$1.52
				2016	\$1.20
				2015	\$0.15
				2014	\$0.07
				2013	\$0.08
				2012	\$0.09
				2011	\$0.02
				2009	\$0.12
				2008	\$0.10
				2007	\$0.10
				2006	\$0.05

2005

1999

\$0.01

\$0.11



Fund Revenue Distribution For Period

District	Fund	Account	Description	Year	Period Revenue
OAKRIDO	GE SCH	OOL DISTRICT 76			
	45-4076	6 OAKRIDGE SCHOOL DISTRICT 76			
		45-4076-27101	Revenue	2021	\$5,705.80
				2020	\$616.53
				2019	\$353.14
				2018	\$191.84
				2017	\$26.67
				2016	\$19.32
				2015	\$2.43
				2014	\$0.97
				2013	\$1.07
				2012	\$1.12
				2011	\$0.32
				2010	\$0.07
				2009	\$1.30
				2008	\$1.10
				2007	\$1.08
				2006	\$0.46
				2005	\$0.07
				1999	\$0.92
		45-4076-27102	Interest Revenue	2021	\$83.44
				2020	\$76.98
				2019	\$83.67
				2018	\$66.97
				2017	\$12.55
				2016	\$11.39
				2015	\$1.67
				2014	\$0.75
				2013	\$0.99
				2012	\$1.16
				2011	\$0.36
				2010	\$0.08
				2009	\$1.78
				2008	\$1.62
				2007	\$1.73
				2006	\$0.80
				2005	\$0.14
				1999	\$1.32
		45-4076-27103	Refund Interest Revenue	2022	(\$12.22)
				Fund Total:	\$7,259.39



Fund Revenue Distribution For Period

From 03-01-2022 To 03-31-2022

istrict	Fund	Account	Description	Year	Period Revenue
			Distric	ct Total:	\$7,259.39
			Totals by Year:	2022	(\$12.22)
				2021	\$5,789.24
				2020	\$693.51
				2019	\$436.81
				2018	\$258.81
				2017	\$39.22
				2016	\$30.71
				2015	\$4.10
				2014	\$1.72
				2013	\$2.06
				2012	\$2.28
				2011	\$0.68
				2010	\$0.15
				2009	\$3.08
				2008	\$2.72
				2007	\$2.81
					· ·

2006

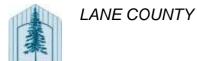
2005

1999

\$1.26

\$0.21

\$2.24



District	Fund	Account	Description	Year	Period Revenue
PLEASA	NT HILL	SCHOOL DISTRICT 1			
	45-4001	PLEASANT HILL SCHOOL	DISTRICT 1		
		45-4001-27101	Revenue	2021	\$15,794.48
				2020	\$1,663.70
				2019	\$917.91
				2018	\$540.02
				2017	\$72.58
				2016	\$51.48
				2015	\$6.47
				2014	\$2.56
				2013	\$2.74
				2012	\$2.78
				2011	\$0.85
				2010	\$0.20
				2009	\$3.27
				2008	\$2.61
				2007	\$2.75
				2006	\$1.26
				2005	\$0.21
				1999	\$2.07
		45-4001-27102	Interest Revenue	2021	\$230.94
				2020	\$207.76
				2019	\$217.39
				2018	\$188.48
				2017	\$34.16
				2016	\$30.33
				2015	\$4.45
				2014	\$2.02
				2013	\$2.49
				2012	\$2.88
				2011	\$0.97
			2010	\$0.24	
			2009	\$4.49	
				2008	\$3.92
				2007	\$4.41
				2006	\$2.14
				2005	\$0.39
				1999	\$2.98
		45-4001-27103	Refund Interest Revenue	2022	(\$33.44)
				Fund Total:	\$19,974.94



Fund Revenue Distribution For Period

From 03-01-2022 To 03-31-2022

istrict	Fund	Account	Description	Υ	ear/	Period Revenue
				District T	otal:	\$19,974.94
				Totals by Year: 2	2022	(\$33.44)
				2	2021	\$16,025.42
				2	2020	\$1,871.46
				2	2019	\$1,135.30
				2	2018	\$728.50
				2	2017	\$106.74
				2	2016	\$81.81
				2	2015	\$10.92
				2	2014	\$4.58
				2	2013	\$5.23
				2	2012	\$5.66
				2	2011	\$1.82
				2	2010	\$0.44
				2	2009	\$7.76
				2	2008	\$6.53
				2	2007	\$7.16
				1		

2006

2005

1999

\$3.40

\$0.60

\$5.05



Fund Revenue Distribution For Period

District Fund	Account	Description	Year	Period Revenue
SIUSLAW SCHOO	OL DISTRICT 97J			
45-4097	SIUSLAW SCHOOL DISTRICT 97J			
	45-4097-27101	Revenue	2021	\$31,267.26
			2020	\$3,333.65
			2019	\$1,903.17
			2018	\$1,258.37
			2017	\$174.27
			2016	\$124.32
			2015	\$15.76
			2014	\$6.50
			2013	\$7.09
			2012	\$7.32
			2011	\$2.26
			2010	\$0.53
			2009	\$8.20
			2008	\$5.97
			2007	\$6.11
			2006	\$2.71
			2005	\$0.45
			1999	\$4.94
	45-4097-27102	Interest Revenue	2021	\$457.20
			2020	\$416.29
			2019	\$450.75
			2018	\$439.23
			2017	\$82.01
			2016	\$73.28
			2015	\$10.86
			2014	\$5.12
			2013	\$6.51
			2012	\$7.58
			2011	\$2.62
			2010	\$0.66
			2009	\$11.29
			2008	\$8.88
			2007	\$9.81
			2006	\$4.56
			2005	\$0.82
			1999	\$7.12
	45-4097-27103	Refund Interest Revenue	2022	(\$66.61)
			Fund Total:	\$40,056.86



Fund Revenue Distribution For Period

From 03-01-2022 To 03-31-2022

District Fund Description Year **Period Revenue** Account **District Total:** \$40,056.86 Totals by Year: 2022 (\$66.61)2021 \$31,724.46 \$3,749.94 2020 2019 \$2,353.92 2018 \$1,697.60 \$256.28 2017 2016 \$197.60 2015 \$26.62 2014 \$11.62 2013 \$13.60 2012 \$14.90 2011 \$4.88 2010 \$1.19 2009 \$19.49 2008 \$14.85

2007

2006

2005

1999

\$15.92

\$7.27

\$1.27

\$12.06



District Fund	d Account	Description	Year	Period Revenue
SOUTH LANE	SCHOOL DISTRICT 45J			
45-4	045 SOUTH LANE SCHOOL	DISTRICT 45J		
	45-4045-27101	Revenue	2021	\$35,904.55
			2020	\$3,861.04
			2019	\$2,079.48
			2018	\$1,229.43
			2017	\$169.80
			2016	\$126.55
			2015	\$14.43
			2014	\$5.90
			2013	\$6.61
			2012	\$6.56
			2011	\$2.04
			2010	\$0.48
			2009	\$7.27
			2008	\$5.89
			2007	\$6.18
			2006	\$2.71
			2005	\$0.45
			1999	\$3.44
	45-4045-27102	Interest Revenue	2021	\$525.03
			2020	\$482.14
			2019	\$492.51
			2018	\$429.16
			2017	\$79.90
			2016	\$74.61
			2015	\$9.95
			2014	\$4.65
			2013	\$6.07
			2012	\$6.82
			2011	\$2.36
			2010	\$0.58
			2009	\$10.01
			2008	\$8.83
			2007	\$9.91
			2006	\$4.56
			2005	\$0.83
			1999	\$4.94
	45-4045-27103	Refund Interest Revenue	2022	(\$76.81)
			Fund Total:	\$45,508.86



Fund Revenue Distribution For Period

From 03-01-2022 To 03-31-2022

 District
 Fund
 Account
 Description
 Year
 Period Revenue

 District Total:
 \$45,508.86

 Totals by Year:
 2022
 (\$76.81)

 2021
 \$36,429.58

Distric	t Total:	\$45,508.86
Totals by Year:	2022	(\$76.81)
	2021	\$36,429.58
	2020	\$4,343.18
	2019	\$2,571.99
	2018	\$1,658.59
	2017	\$249.70
	2016	\$201.16
	2015	\$24.38
	2014	\$10.55
	2013	\$12.68
	2012	\$13.38
	2011	\$4.40
	2010	\$1.06
	2009	\$17.28
	2008	\$14.72
	2007	\$16.09
	2006	\$7.27
	2005	\$1.28
	1999	\$8.38



District I	Fund	Account	Description	Year	Period Revenue
SPRINGFI	IELD S	CHOOL DISTRICT 19			
4	45-4019	SPRINGFIELD SCHOOL DIST	TRICT 19		
		45-4019-27101	Revenue	2021	\$119,068.88
				2020	\$12,950.54
				2019	\$7,404.40
				2018	\$4,126.67
				2017	\$572.33
				2016	\$410.27
				2015	\$51.55
				2014	\$20.89
				2013	\$21.88
				2012	\$22.81
				2011	\$6.98
				2010	\$1.54
				2009	\$23.85
				2008	\$19.58
				2007	\$20.46
				2006	\$8.89
				2005	\$1.48
				1999	\$16.49
		45-4019-27102	Interest Revenue	2021	\$1,741.04
				2020	\$1,617.13
				2019	\$1,753.64
				2018	\$1,440.48
				2017	\$269.25
				2016	\$241.84
				2015	\$35.57
				2014	\$16.50
				2013	\$20.11
				2012	\$23.63
				2011	\$8.06
				2010	\$1.90
				2009	\$32.82
				2008	\$29.31
				2007	\$32.85
				2006	\$15.00
				2005	\$2.70
				1999	\$23.69
		45-4019-27103	Refund Interest Revenue	2022	(\$256.23)
				Fund Total:	\$151,798.78



Fund Revenue Distribution For Period

From 03-01-2022 To 03-31-2022

District	Fund	Account	Description	Year	Period Revenue
			District	Total:	\$151,798.78
			Totals by Year:	2022	(\$256.23)
				2021	\$120,809.92
				2020	\$14,567.67
				2019	\$9,158.04
				2018	\$5,567.15
				2017	\$841.58
				2016	\$652.11
				2015	\$87.12
				2014	\$37.39
				2013	\$41.99
				2012	\$46.44
				2011	\$15.04
				2010	\$3.44
				2009	\$56.67
				2008	\$48.89
				2007	\$53.31

2006

2005

1999

\$23.89

\$4.18

\$40.18



Fund Revenue Distribution For Period

District	Fund	Account	Description	Year	Period Revenue
LANE CO	N YTNUC	METROPOLITAN WW SER DISTICT			
	81-8101	LC METROPOLITAN WW SERVICE D	ISTRICT		
		81-8101-27101	Revenue	1999	\$1.67
		81-8101-27102	Interest Revenue	1999	\$1.56
				Fund Total:	\$3.23
				District Total:	\$3.23
				Totals by Year: 1999	\$3.23



Fund Revenue Distribution For Period

District Fund	Account	Description	Year	Period Revenue
LANE COUNTY I	MWWSDIL			
81-810	2 LANE COUNTY METRO WASTEWAT	ER IN LIEU OF		
	81-8102-27101	Revenue	1999	\$0.12
	81-8102-27102	Interest Revenue	1999	\$0.11
			Fund Total:	\$0.23
			District Total:	\$0.23
		Totals	s by Year: 1999	\$0.23



Fund Revenue Distribution For Period

District	Fund	Account	Description	Year	Period Revenue
PORT O	F SIUSL	AW			
	75-0000	PORT OF SIUSLAW			
		75-0000-27101	Revenue	2021	\$1,164.70
				2020	\$124.74
				2019	\$71.39
				2018	\$39.80
				2017	\$5.48
				2016	\$3.95
				2015	\$0.50
				2014	\$0.20
				2013	\$0.22
				2012	\$0.22
				2011	\$0.06
				2010	\$0.01
				2009	\$0.24
				2008	\$0.20
				2007	\$0.21
				2006	\$0.09
				2005	\$0.01
				1999	\$0.14
		75-0000-27102	Interest Revenue	2021	\$11.01
				2020	\$10.11
				2019	\$11.07
				2018	\$9.14
				2017	\$1.79
				2016	\$1.60
				2015	\$0.23
				2014	\$0.10
				2013	\$0.13
				2012	\$0.16
				2011	\$0.05
				2010	\$0.01
				2009	\$0.22
				2008	\$0.19
				2007	\$0.22
				2006	\$0.10
				2005	\$0.02
				1999	\$0.13
		75-0000-27103	Refund Interest Revenue	2022	(\$2.49)
				Fund Total:	\$1,455.95



Fund Revenue Distribution For Period

From 03-01-2022 To 03-31-2022

istrict	Fund	Account	Description	Year	Period Revenue
			Di	strict Total:	\$1,455.95
			Totals by Y	ear: 2022	(\$2.49)
				2021	\$1,175.71
				2020	\$134.85
				2019	\$82.46
				2018	\$48.94
				2017	\$7.27
				2016	\$5.55
				2015	\$0.73
				2014	\$0.30
				2013	\$0.35
				2012	\$0.38
				2011	\$0.11
				2010	\$0.02
				2009	\$0.46
				2008	\$0.39
				2007	\$0.43

2006


2005

1999

\$0.19

\$0.03

\$0.27



District	Fund	Account	Description	Year	Period Revenue
WESTE	RN LANE	AMBULANCE DISTRICT			
	65-000	0 WESTERN LANE AMBI	ULANCE DISTRICT		
		65-0000-27101	Revenue	2021	\$5,628.11
				2020	\$602.34
				2019	\$344.61
				2018	\$191.87
				2017	\$26.36
				2016	\$18.92
				2015	\$2.42
				2014	\$1.00
				2013	\$1.10
				2012	\$1.12
				2011	\$0.25
				2010	\$0.05
				2009	\$0.87
				2008	\$0.72
				2007	\$0.55
				2006	\$0.24
				2005	\$0.04
				1999	\$0.30
		65-0000-27102	Interest Revenue	2021	\$53.26
				2020	\$48.74
				2019	\$53.34
				2018	\$43.93
				2017	\$8.67
				2016	\$7.70
				2015	\$1.08
				2014	\$0.51
				2013	\$0.65
				2012	\$0.75
				2011	\$0.19
				2010	\$0.04
				2009	\$0.78
				2008	\$0.64
				2007	\$0.57
				2006	\$0.26
				2005	\$0.05
				1999	\$0.28
		65-0000-27103	Refund Interest Revenue	2022	(\$12.01)
				Fund Total:	\$7,030.30



Fund Revenue Distribution For Period

From 03-01-2022 To 03-31-2022

istrict	Fund	Account	Description	,	Year	Period Revenue
				District ⁻	Total:	\$7,030.30
				Totals by Year:	2022	(\$12.01)
				:	2021	\$5,681.37
					2020	\$651.08
					2019	\$397.95
					2018	\$235.80
					2017	\$35.03
					2016	\$26.62
					2015	\$3.50
					2014	\$1.51
					2013	\$1.75
					2012	\$1.87
					2011	\$0.44
					2010	\$0.09
					2009	\$1.65
					2008	\$1.36
					2007	\$1.12

\$0.50

\$0.09

\$0.58

2006 2005

1999



Fund Revenue Distribution For Period

District	Fund	Account	Description	Year	Period Revenue
			5000p.i.o		1 0.104 110101140
DEARBO		ND WATER CONTROL DISTRICT	OL DIOTRICT		
	68-9010				A.
		68-9010-27101	Revenue	2020	\$1.82
				2019	\$1.09
				2018	\$0.60
				2017	\$0.07
				2016	\$0.10
				2015	\$0.01
				2014	\$0.01
				2012	\$0.01
		68-9010-27102	Interest Revenue	2020	\$0.12
				2019	\$0.18
				2018	\$0.11
				2017	\$0.01
				2016	\$0.04
		68-9010-27103	Refund Interest Revenue	2022	(\$0.02)
				Fund Total:	\$4.15
				District Total:	\$4.15
			Totals by	Year: 2022	(\$0.02)
				2020	\$1.94
				2019	\$1.27
				2018	\$0.71
				2017	\$0.08
				2016	\$0.14
				2015	\$0.01
				2014	\$0.01
				2012	\$0.01




Fund Revenue Distribution For Period

District	Fund	Account	Description		Year	Period Revenue
DEXTER	SANITA	RY DISTRICT				
	74-0000	DEXTER SANITARY DISTRICT				
		74-0000-27101	Revenue		2021	\$46.25
					2020	\$4.80
					2019	\$2.94
					2018	\$1.44
					2015	\$0.01
					2014	\$0.01
					2013	\$0.01
					2012	\$0.01
					2009	\$0.01
					2008	\$0.01
					2007	\$0.01
		74-0000-27102	Interest Revenue		2021	\$0.40
					2020	\$0.39
					2019	\$0.43
					2018	\$0.34
					2015	\$0.01
					2014	\$0.01
					2009	\$0.01
					2007	\$0.01
		74-0000-27103	Refund Interest Revenue		2022	(\$0.10)
				Fund	l Total:	\$57.00
				Distric	t Total:	\$57.00
			Total	s by Year:	2022	(\$0.10)
					2021	\$46.65
					2020	\$5.19
					2019	\$3.37
					2018	\$1.78
					2015	\$0.02
					2014	\$0.02
					2013	\$0.01
					2012	\$0.01
					2009	\$0.02
					2008	\$0.01
					2007	\$0.02



Fund Revenue Distribution For Period

District	Fund	Account	Description	Year	Period Revenue
FERTILE	DISTRIC	CT IMPROVEMENT			
	68-6830	FERTILE DISTRICT IMPROVEMENT			
		68-6830-27101	Revenue	2021	\$5.21
				2020	\$0.57
				2019	\$0.34
				2018	\$0.17
				2017	\$0.02
				2016	\$0.02
		68-6830-27102	Interest Revenue	2021	\$0.01
				2019	\$0.03
				2018	\$0.02
		68-6830-27103	Refund Interest Revenue	2022	(\$0.01)
			Fu	nd Total:	\$6.38
			Distr	ict Total:	\$6.38
			Totals by Year	2022	(\$0.01)
				2021	\$5.22
				2020	\$0.57
				2019	\$0.37
				2018	\$0.19
				2017	\$0.02
				2016	\$0.02



District Fun	nd Account	Description	Year	Period Revenue
M S PARK CO	OMMUNITY RELATIONS PROGR	RAM		
57-0	0000 M S PARK COMMUNITY	RELATIONS FEE		
	57-0000-27101	Revenue	2021	\$158.36
			2020	\$17.17
			2019	\$10.00
			2018	\$5.86
			2017	\$0.79
			2016	\$0.60
			2015	\$0.08
			2014	\$0.03
			2013	\$0.04
			2012	\$0.05
			2011	\$0.01
			2009	\$0.05
			2008	\$0.05
			2007	\$0.05
			2006	\$0.02
			1999	\$0.03
	57-0000-27102	Interest Revenue	2021	\$1.48
			2020	\$1.38
			2019	\$1.55
			2018	\$1.36
			2017	\$0.26
			2016	\$0.24
			2015	\$0.03
			2014	\$0.02
			2013	\$0.02
			2012	\$0.03
			2011	\$0.01
			2009	\$0.05
			2008	\$0.05
			2007	\$0.05
			2006	\$0.03
			2005	\$0.01
			1999	\$0.04
	57-0000-27103	Refund Interest Revenue	2022	(\$0.34)
			Fund Total:	\$199.46



Fund Revenue Distribution For Period

From 03-01-2022 To 03-31-2022

Totals by Year: 2022 (\$0.34 2021 \$159.84 2020 \$18.55 2019 \$11.55 2018 \$7.22 2017 \$1.05 2016 \$0.84 2015 \$0.11 2014 \$0.05 2013 \$0.06 2012 \$0.08 2011 \$0.02 2009 \$0.10 2009 \$0.10	District	Fund	Account	Description	Y	Year	Period Revenue
2021 \$159.84 2020 \$18.55 2019 \$11.55 2018 \$7.22 2017 \$1.05 2016 \$0.84 2015 \$0.11 2014 \$0.05 2013 \$0.06 2012 \$0.08 2011 \$0.02 2009 \$0.10 2008 \$0.10					District T	 Γotal:	\$199.46
2020 \$18.55 2019 \$11.55 2018 \$7.22 2017 \$1.05 2016 \$0.84 2015 \$0.11 2014 \$0.05 2013 \$0.06 2012 \$0.08 2011 \$0.02 2009 \$0.10 2008 \$0.10					Totals by Year: 2	2022	(\$0.34)
2019 \$11.55 2018 \$7.22 2017 \$1.05 2016 \$0.84 2015 \$0.11 2014 \$0.05 2013 \$0.06 2012 \$0.08 2011 \$0.02 2009 \$0.10 2008 \$0.10					2	2021	\$159.84
2018 \$7.22 2017 \$1.05 2016 \$0.84 2015 \$0.11 2014 \$0.05 2013 \$0.06 2012 \$0.08 2011 \$0.02 2009 \$0.10 2008 \$0.10					2	2020	\$18.55
2017 \$1.05 2016 \$0.84 2015 \$0.11 2014 \$0.05 2013 \$0.06 2012 \$0.08 2011 \$0.02 2009 \$0.10 2008 \$0.10					2	2019	\$11.55
2016 \$0.84 2015 \$0.11 2014 \$0.05 2013 \$0.06 2012 \$0.08 2011 \$0.02 2009 \$0.10 2008 \$0.10					2	2018	\$7.22
2015 \$0.11 2014 \$0.05 2013 \$0.06 2012 \$0.08 2011 \$0.02 2009 \$0.10 2008 \$0.10					2	2017	\$1.05
2014 \$0.05 2013 \$0.06 2012 \$0.08 2011 \$0.02 2009 \$0.10 2008 \$0.10					2	2016	\$0.84
2013 \$0.06 2012 \$0.08 2011 \$0.02 2009 \$0.10 2008 \$0.10					2	2015	\$0.11
2012 \$0.08 2011 \$0.02 2009 \$0.10 2008 \$0.10					2	2014	\$0.05
2011 \$0.02 2009 \$0.10 2008 \$0.10					2	2013	\$0.06
2009 \$0.10 2008 \$0.10					2	2012	\$0.08
2009 \$0.10 2008 \$0.10					2	2011	\$0.02
2008 \$0.10					2	2009	\$0.10
					2	2008	\$0.10
					2	2007	\$0.10

2006

2005

1999

\$0.05

\$0.01

\$0.07



Fund Revenue Distribution For Period

District	Fund	Account	Description	Year	Period Revenue
UPPER	WILLAME	ETTE SOIL & WATER			
	68-6885	UPPER WILLAMETTE SOIL & WATER	₹		
		68-6885-27101	Revenue	2021	\$7,711.53
		68-6885-27102	Interest Revenue	2021	\$72.94
		68-6885-27103	Refund Interest Revenue	2022	(\$8.11)
				Fund Total	\$7,776.36
				District Total	\$7,776.36
				Totals by Year: 2022	(\$8.11)
				2021	\$7,784.47



Fund Revenue Distribution For Period

District	Fund	Account	Description	Year	Period Revenue
COBUR	G URBAI	N RENEWAL DISTRICT			
	50-5006	COBURG URBAN RENEWAL AGENC	CY CONTRACTOR OF THE CONTRACTO		
		50-5006-27101	Revenue	2021	\$1,250.82
				2020	\$147.70
				2019	\$85.89
				2018	\$49.39
				2017	\$6.62
				2016	\$4.66
				2015	\$0.42
				2014	\$0.21
				2013	\$0.17
				2012	\$0.27
				2011	\$0.10
				2010	\$0.03
				2009	\$0.35
				2008	\$0.31
				2007	\$0.33
				2006	\$0.13
				2005	\$0.03
		50-5006-27102	Interest Revenue	2021	\$11.83
				2020	\$11.93
				2019	\$13.31
				2018	\$11.32
				2017	\$2.19
				2016	\$1.91
				2015	\$0.19
				2014	\$0.11
				2013	\$0.10
				2012	\$0.18
				2011	\$0.06
				2010	\$0.01
				2009	\$0.32
				2008	\$0.30
				2007	\$0.33
				2006	\$0.14
				2005	\$0.03
		50-5006-27103	Refund Interest Revenue	2022	(\$2.82)
				Fund Total:	\$1,598.87



Fund Revenue Distribution For Period

From 03-01-2022 To 03-31-2022

District Fund Description Year **Period Revenue** Account **District Total:** \$1,598.87 Totals by Year: 2022 (\$2.82)2021 \$1,262.65 2020 \$159.63 2019 \$99.20 2018 \$60.71 2017 \$8.81 2016 \$6.57 2015 \$0.61 2014 \$0.32 2013 \$0.27 \$0.45 2012 2011 \$0.16 2010 \$0.04 2009 \$0.67 2008 \$0.61

2007

2006

2005

\$0.66

\$0.27

\$0.06



Fund Revenue Distribution For Period

District	Fund	Account	Description	Year	Period Revenue
COTTAG	E GROV	'E URBAN RENEWAL			_
	50-5011	COTTAGE GROVE URBAN RENEWA	L		
		50-5011-27101	Revenue	1999	\$0.38
		50-5011-27102	Interest Revenue	1999	\$0.35
				Fund Total:	\$0.73
				District Total:	\$0.73
				Totals by Year: 1999	\$0.73



Fund Revenue Distribution For Period

District	Fund	Account	Description	Year	Period Revenue
CRESWI	ELL URB	AN RENEWAL DISTRICT			
	50-5160	CRESWELL URBAN RENEWAL			
		50-5160-27101	Revenue	2021	\$106.57
				2020	\$6.77
		50-5160-27102	Interest Revenue	2021	\$0.98
				2020	\$0.56
		50-5160-27103	Refund Interest Revenue	2022	(\$0.18)
				Fund Total:	\$114.70
				District Total:	\$114.70
				Totals by Year: 2022	(\$0.18)
				2021	\$107.55
				2020	\$7.33



Fund Revenue Distribution For Period

District	Fund	Account	Description	Year	Period Revenue
EUGENE	URBAN	RENEWAL DOWNTOWN			
	50-503°	1 EUGENE URBAN RENE	EWAL DOWNTOWN		
		50-5031-27101	Revenue	2021	\$8,603.65
				2020	\$946.02
				2019	\$535.54
				2018	\$317.16
				2017	\$39.28
				2016	\$28.97
				2015	\$3.63
				2014	\$1.47
				2013	\$1.59
				2012	\$1.63
				2011	\$0.52
				2010	\$0.12
				2009	\$1.75
				2008	\$1.54
				2007	\$1.73
				2006	\$0.75
				2005	\$0.13
				1999	\$1.66
		50-5031-27102	Interest Revenue	2021	\$81.37
				2020	\$76.57
				2019	\$82.90
				2018	\$72.61
				2017	\$12.90
				2016	\$11.81
				2015	\$1.61
				2014	\$0.73
				2013	\$0.94
				2012	\$1.09
				2011	\$0.39
				2010	\$0.09
				2009	\$1.56
				2008	\$1.53
				2007	\$1.80
				2006	\$0.82
				2005	\$0.16
				1999	\$1.55
		50-5031-27103	Refund Interest Revenue	2022	(\$18.63)
				Fund Total:	\$10,818.94



Fund Revenue Distribution For Period

From 03-01-2022 To 03-31-2022

istrict	Fund	Account	Description	Year	ır	Period Revenue
				District Tota	al:	\$10,818.94
				Totals by Year: 2022	2	(\$18.63)
				2021	1	\$8,685.02
				2020	0	\$1,022.59
				2019	9	\$618.44
				2018	8	\$389.77
				2017	7	\$52.18
				2016	6	\$40.78
				2015	5	\$5.24
				2014	4	\$2.20
				2013	3	\$2.53
				2012	2	\$2.72
				2011	1	\$0.91
				2010	0	\$0.21
				2009	9	\$3.31
				2008	8	\$3.07
				2007	7	\$3.53

2006

2005

1999

\$1.57

\$0.29

\$3.21



Fund Revenue Distribution For Period

District	Fund	Account	Description	Year	Period Revenue
EUGENE	E URBAN	RENEWAL RIVERFRONT			
	50-5033	3 EUGENE URBAN RENEWAL RIV	ERFRONT		
		50-5033-27101	Revenue	2021	\$10,232.37
				2020	\$1,124.27
				2019	\$581.00
				2018	\$294.13
				2017	\$40.20
				2016	\$27.03
				2015	\$2.72
				2014	\$0.96
				2013	\$1.04
				2012	\$0.82
				2011	\$0.23
				2010	\$0.05
				2009	\$0.75
				2008	\$0.57
				2007	\$0.57
				2006	\$0.24
				2005	\$0.04
				1999	\$0.49
		50-5033-27102	Interest Revenue	2021	\$96.79
				2020	\$91.00
				2019	\$89.92
				2018	\$67.35
				2017	\$13.21
				2016	\$11.00
				2015	\$1.22
				2014	\$0.49
				2013	\$0.62
				2012	\$0.56
				2011	\$0.18
				2010	\$0.04
				2009	\$0.67
				2008	\$0.54
				2007	\$0.59
				2006	\$0.27
				2005	\$0.05
				1999	\$0.46
		50-5033-27103	Refund Interest Revenue	2022	(\$22.13)
				Fund Total:	\$12,660.31



Fund Revenue Distribution For Period

From 03-01-2022 To 03-31-2022

istrict	Fund	Account	Description	Year	Period Revenu	ıe
				District Total	\$12,660.3	31
				Totals by Year: 2022	(\$22.1	13)
				2021	\$10,329.1	16
				2020	\$1,215.2	27
				2019	\$670.9	92
				2018	\$361.4	48
				2017	\$53.4	11
				2016	\$38.0)3
				2015	\$3.9	94
				2014	\$1.4	45
				2013	\$1.6	36
				2012	\$1.3	38
				2011	\$0.4	41
				2010	\$0.0	09
				2009	\$1.4	12
				2008		
				2007		
				1		

\$0.51

\$0.09

\$0.95

2006 2005

1999



Run: 4/1/2022 8:47:50 AM

LANE COUNTY

Fund Revenue Distribution For Period

District F	und Account	Description	Year	Period Revenue
SPRINGFIE	LD ECONOMIC DEVELOPMENT A	GENCY		
50	0-5056 SPRINGFIELD DOWNTON	WN URBAN RENEWAL		
	50-5056-27101	Revenue	2021	\$2,864.06
			2020	\$308.77
			2019	\$169.59
			2018	\$95.71
			2017	\$9.39
			2016	\$5.16
			2015	\$0.59
			2014	\$0.32
			2013	\$0.21
			2012	\$0.12
			2011	\$0.04
			2010	\$0.01
			2009	\$0.22
			2008	\$0.12
	50-5056-27102	Interest Revenue	2021	\$27.09
			2020	\$24.98
			2019	\$26.24
			2018	\$21.91
			2017	\$3.08
			2016	\$2.11
			2015	\$0.26
			2014	\$0.15
			2013	\$0.13
			2012	\$0.09
			2011	\$0.04
			2010	\$0.01
			2009	\$0.20
			2008	\$0.08
	50-5056-27103	Refund Interest Revenue	2022	(\$6.15
			Fund Total:	\$3,554.53
50	0-5057 GLENWOOD URBAN REN	NEWAL		
	50-5057-27101	Revenue	2021	\$3,952.60
			2020	\$391.00
			2019	\$216.42
			2018	\$128.28
			0047	\$16.04
			2017	
			2017	
				\$12.04
			2016	\$12.04 \$1.50
			2016 2015	\$12.04 \$1.50 \$0.61
			2016 2015 2014	\$12.04 \$1.50 \$0.61 \$0.61
			2016 2015 2014 2013	\$12.04 \$1.50 \$0.61 \$0.63 \$0.63
			2016 2015 2014 2013 2012	\$12.04 \$1.50 \$0.61 \$0.63 \$0.06
			2016 2015 2014 2013 2012 2011	\$12.04 \$1.50 \$0.61 \$0.63 \$0.06 \$0.01
			2016 2015 2014 2013 2012 2011 2010 2009	\$12.04 \$1.50 \$0.61 \$0.63 \$0.06 \$0.01 \$0.29
			2016 2015 2014 2013 2012 2011 2010 2009 2008	\$12.04 \$1.50 \$0.61 \$0.63 \$0.06 \$0.01 \$0.29 \$0.30
			2016 2015 2014 2013 2012 2011 2010 2009 2008 2007	\$12.04 \$1.50 \$0.61 \$0.63 \$0.06 \$0.01 \$0.29 \$0.30 \$0.32
			2016 2015 2014 2013 2012 2011 2010 2009 2008 2007 2006	\$12.04 \$1.50 \$0.61 \$0.63 \$0.06 \$0.01 \$0.29 \$0.30 \$0.32
	50-5057-27102	Interest Revenue	2016 2015 2014 2013 2012 2011 2010 2009 2008 2007 2006 2005	\$12.04 \$1.50 \$0.61 \$0.63 \$0.06 \$0.01 \$0.29 \$0.30 \$0.32 \$0.08
	50-5057-27102	Interest Revenue	2016 2015 2014 2013 2012 2011 2010 2009 2008 2007 2006	\$12.04 \$1.50 \$0.61



Fund Revenue Distribution For Period

District	Fund	Account	Description		Year	Period Revenue
		50-5057-27102	Interest Revenue		2018	\$29.39
					2017	\$5.27
					2016	\$4.91
					2015	\$0.65
					2014	\$0.32
					2013	\$0.37
					2012	\$0.42
					2011	\$0.05
					2010	\$0.01
					2009	\$0.26
					2008	\$0.29
					2007	\$0.33
					2006	\$0.09
					2005	\$0.01
		50-5057-27103	Refund Interest Revenue		2022	(\$8.12)
				Fund	l Total:	\$4,857.57
				Distric	t Total:	\$8,412.10
				Totals by Year:	2022	(\$14.27)
					2021	\$6,881.12
					2020	\$756.39
					2019	\$445.76
					2018	\$275.29
					2017	\$33.78
					2016	\$24.22
					2015	\$3.00
					2014	\$1.40
					2013	\$1.32
					2012	\$1.26
					2011	\$0.19
					2010	\$0.04
					2009	\$0.97
					2008	\$0.79
					2007	\$0.65
					2006	\$0.17
					2005	\$0.02



Fund Revenue Distribution For Period

District Fund	Account	Description		Year	Period Revenue
URBAN RENEWAL	AGENCY OF CITY OF FLORENCE				
50-5043	FLORENCE URBAN RENEWAL				
!	50-5043-27101	Revenue		2021	\$2,022.76
				2020	\$207.06
				2019	\$117.12
				2018	\$64.66
				2017	\$7.90
				2016	\$4.85
				2015	\$0.57
				2014	\$0.22
				2013	\$0.23
				2012	\$0.21
				2011	\$0.06 \$0.04
				2010	\$0.01
				2009 2008	\$0.24 \$0.15
				2008	\$0.15 \$0.08
	50-5043-27102	Interest Revenue		2007	\$0.08 \$19.12
•	30-3043-27102	interest Neveride		2021	\$19.12 \$16.75
				2019	\$18.13
				2018	\$14.79
				2017	\$2.59
				2016	\$1.99
				2015	\$0.25
				2014	\$0.11
				2013	\$0.15
				2012	\$0.15
				2011	\$0.05
				2010	\$0.01
				2009	\$0.22
				2008	\$0.13
				2007	\$0.09
:	50-5043-27103	Refund Interest Revenue		2022	(\$4.22)
			Fund	l Total:	\$2,496.43
			District	t Total:	\$2,496.43
			Totals by Year:	2022	(\$4.22)
				2021	\$2,041.88
				2020	\$223.81
				2019	\$135.25
				2018	\$79.45
				2017	\$10.49
				2016	\$6.84
				2015	\$0.82
				2014	\$0.33
				2013	\$0.38
				2012	\$0.36
				2011	\$0.11
				2010	\$0.02
				2009	\$0.46
				2008	\$0.28
				2007	\$0.17
				2001	φυ. 17



Fund Revenue Distribution For Period

District	Fund	Account	Description	Year	Period Revenue
VENETA	URBAN	RENEWAL AGENCY			
	50-5061	VENETA URBAN RENE	WAL AGENCY		
		50-5061-27101	Revenue	2021	\$2,935.98
				2020	\$292.21
				2019	\$165.90
				2018	\$90.36
				2017	\$12.10
				2016	\$8.86
				2015	\$1.21
				2014	\$0.53
				2013	\$0.56
				2012	\$0.57
				2011	\$0.17
				2010	\$0.04
				2009	\$0.64
				2008	\$0.51
				2007	\$0.49
				2006	\$0.21
				2005	\$0.04
				1999	\$0.32
		50-5061-27102	Interest Revenue	2021	\$27.81
				2020	\$23.65
				2019	\$25.69
				2018	\$20.74
				2017	\$3.97
				2016	\$3.61
				2015	\$0.53
				2014	\$0.26
				2013	\$0.34
				2012	\$0.40
				2011	\$0.13
				2010	\$0.03
				2009	\$0.57
				2008	\$0.48
				2007	\$0.51
				2006	\$0.24
				2005	\$0.04
				1999	\$0.30
		50-5061-27103	Refund Interest Revenue	2022	(\$6.05)
				Fund Total:	\$3,613.95



Fund Revenue Distribution For Period

From 03-01-2022 To 03-31-2022

istrict	Fund	Account	Description		Year	Period Revenue
				Distric	t Total:	\$3,613.95
				Totals by Year:	2022	(\$6.05)
					2021	\$2,963.79
					2020	\$315.86
					2019	\$191.59
					2018	\$111.10
					2017	\$16.07
					2016	\$12.47
					2015	\$1.74
					2014	\$0.79
					2013	\$0.90
					2012	\$0.97
					2011	\$0.30
					2010	\$0.07
					2009	\$1.21
					2008	\$0.99
					2007	\$1.00

2006

2005

1999

\$0.45

\$0.08

\$0.62



Fund Revenue Distribution For Period

From 03-01-2022 To 03-31-2022

District	Fund	Account	Description		Year	Period Revenue
CRESW	ELL WAT	TER CONTROL DISTRICT				
	67-6707	CRESWELL WATER CONTROL DIST	RICT			
		67-6707-27101	Revenue		2021	\$17.72
					2020	\$1.32
					2019	\$0.77
					2018	\$0.10
		67-6707-27102	Interest Revenue		2021	\$0.17
					2020	\$0.09
					2019	\$0.09
		67-6707-27103	Refund Interest Revenue		2022	(\$0.02)
				Fund	Total:	\$20.24
				District	Total:	\$20.24
				Totals by Year:	2022	(\$0.02)
					2021	\$17.89
					2020	\$1.41
					2019	\$0.86
					2018	\$0.10

Page 1



Fund Revenue Distribution For Period

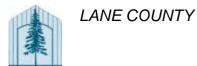
District	Fund	Account	Description	Y	'ear	Period Revenue
JUNCTIO	ON CITY	WATER CONTROL-	PECIAL			
	68-6836	5 JUNCTION CITY	WATER CONTROL - SPECIAL DISTRICT			
		68-6836-27101	Revenue		021	\$118.88
					020	\$13.20
					019	\$7.79
					018	\$4.74
					017	\$0.67
					016	\$0.47
					015	\$0.06
					014	\$0.02
					013	\$0.01
					012	\$0.01
					009	\$0.03
					800	\$0.02
					007	\$0.02
					006	\$0.01
					999	\$0.04
		68-6836-27102	Interest Revenue		021	\$1.10
					020	\$1.06
					019	\$1.23
					018	\$1.11
					017	\$0.21
					016	\$0.18
					015	\$0.02
					014	\$0.01
					013	\$0.01
					012	\$0.01
					009	\$0.02
					800	\$0.02
					007	\$0.02
					006	\$0.01
		00 0000 07400	D (11 / 12		999	\$0.04
		68-6836-27103	Refund Interest Revenue	20	022	(\$0.25)
				Fund To	otal:	\$150.77
				District To	otal:	\$150.77
				Totals by Year: 20	022	(\$0.25)
					021	\$119.98
					020	\$14.26
					019	\$9.02
					018	\$5.85
					017	\$0.88
					016	\$0.65
					015	\$0.08
					013	\$0.03
					014	\$0.03
					012	\$0.02
					009	\$0.05
					800	\$0.04
					007	\$0.04
					006	\$0.02
				19	999	\$0.08



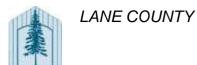
District	Fund	Account	Description		Year	Period Revenue
RIVER F		ATER CONTROL				
	68-6845	RIVER ROAD	WATER CONTROL SUBDISTRICT 1			
		68-6845-27101	Revenue		2021	\$48.22
					2020	\$5.21
					2019	\$2.93
					2018	\$1.63
					2017	\$0.22
					2016	\$0.16
					2015	\$0.02
					2014	\$0.01
					2013	\$0.01
					2012	\$0.01
					2009	\$0.01
					2008	\$0.01
					2007	\$0.01
		68-6845-27102	Interest Revenue		2021	\$0.43
					2020	\$0.41
					2019	\$0.43
					2018	\$0.37
					2017	\$0.06
					2016	\$0.06
					2015	\$0.01
					2009	\$0.01
					2008	\$0.01
					2007	\$0.01
					1999	\$0.01
		68-6845-27103	Refund Interest Revenue		2022	(\$0.11)
				Fund	d Total:	\$60.15
				Distric	t Total:	\$60.15
				Totals by Year:	2022	(\$0.11)
				Totals by Teal.	2022	\$48.65
					2020	\$5.62
					2019	\$3.36
					2018	\$2.00
					2017	\$0.28
					2016	\$0.22
					2015	\$0.03
					2014	\$0.01
					2013	\$0.01
					2012	\$0.01
					2009	\$0.02
					2008	\$0.02
					2007	\$0.02
					1999	\$0.02
					1999	Φ0.01



District	Fund	Account	Description	Y	ear/	Period Revenue
BLUE R		TER DISTRICT				
	67-6705	BLUE RIVER WATER DISTRICT				
		67-6705-27101	Revenue	2	2021	\$55.99
					2020	\$8.53
					2019	\$4.89
					2018	\$2.82
					2017	\$0.36
					2016	\$0.25
					2015	\$0.03
					2014	\$0.01
					2013	\$0.01
					2012	\$0.01
					2009	\$0.01
					8008	\$0.01
		67-6705-27102	Interest Revenue		2007	\$0.01 \$0.53
		67-6705-27102	interest Revenue		2021 2020	\$0.53 \$0.69
					2019	\$0.74
					2018	\$0.74 \$0.64
					2017	\$0.11
					2016	\$0.09
					2015	\$0.01
					2014	\$0.01
					2013	\$0.01
					2012	\$0.01
					2009	\$0.01
					2008	\$0.01
					2007	\$0.01
				1	999	\$0.01
		67-6705-27103	Refund Interest Revenue	2	2022	(\$0.15)
				Fund T	otal:	\$75.66
				District T	otal:	\$75.66
				Totals by Year: 2	2022	(\$0.15)
					2021	\$56.52
					2020	\$9.22
					2019	\$5.63
					2018	\$3.46
					2017	\$0.47
					2016	\$0.34
					2015	\$0.04
					2014	\$0.04
					2013	
						\$0.02
					2012	\$0.02
					2009	\$0.02
					2008	\$0.02
					2007	\$0.02
				1	999	\$0.01



District	Fund	Account	Description	Year	Period Revenue
GLENWO	OOD WA	TER DISTRICT			
	67-6710	GLENWOOD WATER DISTRICT			
		67-6710-27101	Revenue	2021	\$596.63
				2020	\$66.60
				2019	\$39.36
				2018	\$22.85
				2017	\$3.26
				2016	\$2.42
				2015	\$0.32
				2014	\$0.13
				2013	\$0.15
				2012	\$0.16
				2011	\$0.04
				2010	\$0.01
				2009	\$0.18
				2008	\$0.16
				2007	\$0.17
				2006	\$0.08
				2005	\$0.01
				1999	\$0.22
		67-6710-27102	Interest Revenue	2021	\$5.64
				2020	\$5.42
				2019	\$6.12
				2018	\$5.23
				2017	\$1.05
				2016	\$0.98
				2015	\$0.14
				2014	\$0.07
				2013	\$0.09
				2012	\$0.11
				2011	\$0.04
				2010	\$0.01
				2009	\$0.16
				2008	\$0.16
				2007	\$0.18
				2006	\$0.09
				2005	\$0.02
				1999	\$0.20
		67-6710-27103	Refund Interest Revenue	2022	(\$1.30)
				Fund Total:	\$757.16



From 03-01-2022 To 03-31-2022

istrict	Fund	Account	Description	Year	Period Revenue
			District	Total:	\$757.16
			Totals by Year:	2022	(\$1.30)
				2021	\$602.27
				2020	\$72.02
				2019	\$45.48
				2018	\$28.08
				2017	\$4.31
				2016	\$3.40
				2015	\$0.46
				2014	\$0.20
				2013	\$0.24
				2012	\$0.27
				2011	\$0.08
				2010	\$0.02
				2009	\$0.34
				2008	\$0.32
				2007	\$0.35
				2006	\$0.17

2005

1999


\$0.03

\$0.42



Fund Revenue Distribution For Period

2014 \$0.00	District	Fund	Account	Description	Year	Period Revenue
67-6715-27101 Revenue 2015 \$0.15 2014 \$0.00 2013 \$0.00 2012 \$0.00 2011 \$0.00 2009 \$0.00 2009 \$0.00 2007 \$0.00 2006 \$0.00 2005 \$0.00 1999 \$0.10 67-6715-27102 Interest Revenue 2015 \$0.00 2013 \$0.00 2013 \$0.00 2005 \$0.00 2014 \$0.00 2013 \$0.00 2014 \$0.00 2015 \$0.00 2017 \$0.00 2018 \$0.00 2019 \$0.00 2019 \$0.00 2019 \$0.00 2009 \$0.00 2006 \$0.00 2007 \$0.00 2008 \$0.00 2009 \$0.00 2006 \$0.00 2007 \$0.00 2008 \$0.00 2009 \$0.00 2006 \$0.00 2007 \$0.00 2006 \$0.00 2007 \$0.00 2008 \$0.00 2009 \$0.00 20	HECETA	WATER	PUD			
2014 \$0.06		67-6715	5 HECETA WATER PUD			
2013 \$0.07 2011 \$0.00			67-6715-27101	Revenue	2015	\$0.15
2012 \$0.07 \$0.06					2014	\$0.06
2011 \$0.02						\$0.07
2009 \$0.00						\$0.07
2008 \$0.07 \$0.06 \$0.05 \$0.06 \$0.05 \$0.06 \$0.05 \$0.06 \$0.05 \$0.06 \$0.05 \$0.01 \$0.05 \$0.01 \$0.05 \$0.01 \$0.05 \$0.01 \$0.05 \$0.01 \$0.05 \$0.01 \$0.05 \$0.01 \$0.05						\$0.02
2007 \$0.06 \$0.00						\$0.09
2006 \$0.00						\$0.07
Company Comp						
1999 \$0.10						
Interest Revenue 2015 \$0.07						
2014 \$0.03 2013 \$0.04 2012 \$0.05 2011 \$0.01 2009 \$0.06 2007 \$0.06 2005 \$0.04 2005 \$0.04 2006 \$0.14 2016 \$0.15 2017 \$0.16 2018 \$0.07 2019 \$0.16 2010 \$0.16 2011 \$0.03 2012 \$0.12 2011 \$0.03 2009 \$0.17 2008 \$0.14 2009 \$0.17 2008 \$0.14 2007 \$0.16 2006 \$0.07 2007 \$0.16 2006 \$0.07 2006 \$0.07 2007 \$0.16 2006 \$0.07 2006 \$0.07 2007 \$0.16 2008 \$0.14 2009 \$0.17 2009						
2013 \$0.04 2012 \$0.05 2011 \$0.01 2009 \$0.06 2008 \$0.07 2007 \$0.08 2006 \$0.04 2005 \$0.01 1999 \$0.10 Fund Total:			67-6715-27102	Interest Revenue		
2012 \$0.05 2011 \$0.01 2009 \$0.05 2008 \$0.07 2007 \$0.06 2006 \$0.04 2005 \$0.01 1999 \$0.10 Fund Total:						
2011 \$0.01 2009 \$0.06 2008 \$0.07 2007 \$0.06 2006 \$0.07 2006 \$0.00 2005 \$0.01 2005 \$0.01 2005 \$0.01 2005 \$0.01 2005 \$0.02 2015 \$0.22 2014 \$0.05 2013 \$0.11 2012 \$0.12 2011 \$0.03 2009 \$0.17 2008 \$0.14 2007 \$0.16 2006 \$0.07 2006 \$0.07 2006 \$0.07 2006 \$0.07 2006 \$0.07 2006 \$0.07 2006 \$0.07 2006 \$0.07 2006 \$0.07 2006 \$0.07 2006 \$0.07 2006 \$0.07 2006 \$0.07 2006 \$0.07 2006 \$0.07 2006 \$0.07 2006 \$0.07 2006 \$0.07 2006 \$0.07 2005 \$0.02 \$0.07 \$0.02 \$0.						
2009 \$0.08 \$0.07 \$0.08 \$0.07 \$0.08 \$0.07 \$0.08 \$0.07 \$0.08 \$0.04 \$0.05 \$0.01 \$0.05 \$0.01 \$0.05 \$0.01 \$0.05 \$0.01 \$0.05 \$0.02						
2008 \$0.07 \$0.08 \$0.07 \$0.08 \$0.07 \$0.08 \$0.04 \$0.05 \$0.04 \$0.05 \$0.01 \$0.05 \$0.01 \$0.05 \$0.01 \$0.05 \$0.05 \$0.01 \$0.05						
2007 \$0.06 \$0.04 \$2005 \$0.04 \$2005 \$0.01 \$1.999 \$0.10 \$1.33 \$1.3						
2006 \$0.04 2005 \$0.04 2005 \$0.04 1999 \$0.10 \$1.33						
2005 \$0.00 1999 \$0.10 Fund Total: \$1.33 District Total: \$1.33 Totals by Year: 2015 \$0.22 2014 \$0.05 2013 \$0.11 2012 \$0.12 2011 \$0.03 2009 \$0.17 2008 \$0.14 2007 \$0.16 2006 \$0.07 2006 \$0.07 2006 \$0.07 2006 \$0.07 2006 \$0.07 2006 \$0.07 2006 \$0.07 2006 \$0.07 2006 \$0.07 2006 \$0.07 2006 \$0.07 2006 \$0.07 2006 \$0.07 2006 \$0.07 2006 \$0.07 2006 \$0.07 2006 \$0.07 2007 \$0.16 2008 \$0.07 2008 \$0.07 2009 \$0.07 2006 \$0.07 2006 \$0.07 2006 \$0.07 2007 \$0.16 2008 \$0.07 2009 \$0.07 2006 \$0.07 2007 \$0.16 2008 \$0.07 2009 \$0.07 20						
1999 \$0.10 Fund Total: \$1.33 District Total: \$1.33 Totals by Year: 2015 \$0.22 2014 \$0.05 2013 \$0.11 2012 \$0.12 2011 \$0.03 2009 \$0.17 2008 \$0.14 2007 \$0.16 2006 \$0.07 2006 \$0.07 2005 \$0.02 \$0.10						
Fund Total: \$1.33 District Total: \$1.33 Totals by Year: 2015 \$0.22 2014 \$0.09 2013 \$0.11 2012 \$0.12 2011 \$0.03 2009 \$0.17 2008 \$0.14 2007 \$0.16 2006 \$0.07 2006 \$0.07						
District Total: \$1.33 Totals by Year: 2015 \$0.22 2014 \$0.09 2013 \$0.11 2012 \$0.12 2011 \$0.03 2009 \$0.17 2008 \$0.14 2007 \$0.16 2006 \$0.07 2005 \$0.02						
Totals by Year: 2015 \$0.22 2014 \$0.09 2013 \$0.11 2012 \$0.12 2011 \$0.03 2009 \$0.17 2008 \$0.14 2007 \$0.16 2006 \$0.07 2005 \$0.02					Fund Total:	\$1.33
2014 \$0.09 2013 \$0.11 2012 \$0.12 2011 \$0.03 2009 \$0.17 2008 \$0.14 2007 \$0.16 2006 \$0.07 2005 \$0.02					District Total:	\$1.33
2013 \$0.11 2012 \$0.12 2011 \$0.03 2009 \$0.17 2008 \$0.14 2007 \$0.16 2006 \$0.07 2005 \$0.02					Totals by Year: 2015	\$0.22
2012 \$0.12 2011 \$0.03 2009 \$0.17 2008 \$0.14 2007 \$0.16 2006 \$0.07 2005 \$0.02					2014	\$0.09
2011 \$0.03 2009 \$0.17 2008 \$0.14 2007 \$0.16 2006 \$0.07 2005 \$0.02					2013	\$0.11
2009 \$0.17 2008 \$0.14 2007 \$0.16 2006 \$0.07 2005 \$0.02					2012	\$0.12
2008 \$0.14 2007 \$0.16 2006 \$0.07 2005 \$0.02					2011	\$0.03
2008 \$0.14 2007 \$0.16 2006 \$0.07 2005 \$0.02					2009	\$0.17
2007 \$0.16 2006 \$0.07 2005 \$0.02						\$0.14
2006 \$0.07 2005 \$0.02						\$0.16
2005 \$0.02						\$0.07
						\$0.02
1999 \$0.20					1999	\$0.20



District	Fund	Account	Description	Year	Period Revenue
JUNCTIO	ON CITY	WATER CONTROL DIST	RICT		
	68-6835	JUNCTION CITY WAT	TER CONTROL DISTRICT		
		68-6835-27101	Revenue	2021	\$1,012.68
				2020	\$108.34
				2019	\$63.23
				2018	\$34.38
				2017	\$4.69
				2016	\$3.18
				2015	\$0.39
				2014	\$0.15
				2013	\$0.16
				2012	\$0.16
				2011	\$0.05
				2010	\$0.01
				2009	\$0.19
				2008	\$0.16
				2007	\$0.17
				2006	\$0.07
				2005	\$0.01
				1999	\$0.17
		68-6835-27102	Interest Revenue	2021	\$9.57
				2020	\$8.77
				2019	\$9.79
				2018	\$7.87
				2017	\$1.53
				2016	\$1.30
				2015	\$0.18
				2014	\$0.07
				2013	\$0.10
				2012	\$0.11
				2011	\$0.04
				2010	\$0.01
				2009	\$0.17
				2008	\$0.15
				2007	\$0.18
				2006	\$0.08
				2005	\$0.01
				1999	\$0.16
		68-6835-27103	Refund Interest Revenue	2022	(\$2.15)
				Fund Total:	\$1,266.13



Fund Revenue Distribution For Period

From 03-01-2022 To 03-31-2022

istrict	Fund	Account	Description	Year	Period Revenue
			Distric	t Total:	\$1,266.13
			Totals by Year:	2022	(\$2.15)
				2021	\$1,022.25
				2020	\$117.11
				2019	\$73.02
				2018	\$42.25
				2017	\$6.22
				2016	\$4.48
				2015	\$0.57
				2014	\$0.22
				2013	\$0.26
				2012	\$0.27
				2011	\$0.09
				2010	\$0.02
				2009	\$0.36
				2008	\$0.31
				2007	\$0.35

2006

2005

1999

\$0.15

\$0.02

\$0.33



District	Fund	Account	Description		Year	Period Revenue
MARCO	LA WATE	ER DISTRICT				
	67-6725	MARCOLA WATER DISTRICT				
		67-6725-27101	Revenue		2021	\$44.97
					2020	\$4.80
					2019	\$2.69
					2018	\$1.48
					2017	\$0.20
					2016	\$0.14
					2015	\$0.01
					2014	\$0.01
					2013	\$0.01
					2012	\$0.01
					2009	\$0.01
					2008	\$0.01
					2007	\$0.01
		67-6725-27102	Interest Revenue		2021	\$0.39
					2020	\$0.39
					2019	\$0.41
					2018	\$0.35
					2017	\$0.05
					2016	\$0.05
					2015	\$0.01
					2009	\$0.01
		07 0705 07400	Defined Interest Devenue		2007	\$0.01
		67-6725-27103	Refund Interest Revenue		2022	(\$0.09)
				Fund	Total:	\$55.93
				District	Total:	\$55.93
				Totals by Year:	2022	(\$0.09)
					2021	\$45.36
					2020	\$5.19
					2019	\$3.10
					2018	\$1.83
					2017	\$0.25
					2016	\$0.19
					2015	\$0.02
					2013	\$0.02
					2013	\$0.01
					2013	\$0.01
					2009	\$0.02
					2008	\$0.01
					2007	\$0.02



District	Fund	Account	Description		Year	Period Revenue
MCKEN	ZIE PALIS	SADES WATER SUPPLY CORP				
	67-6727	MCKENZIE PALISADES WATER S	UPPLY CORP			
		67-6727-27101	Revenue		2021	\$22.63
					2020	\$2.48
					2019	\$1.38
					2018	\$0.78
					2017	\$0.10
					2016	\$0.08
					2015	\$0.01
		67-6727-27102	Interest Revenue		2021	\$0.23
					2020	\$0.18
					2019	\$0.21
					2018	\$0.14
					2017	\$0.02
					2016	\$0.03
					1999	\$0.01
		67-6727-27103	Refund Interest Revenue		2022	(\$0.04)
				Fund	Total:	\$28.24
				District	Total:	\$28.24
				Totals by Year:	2022	(\$0.04)
					2021	\$22.86
					2020	\$2.66
					2019	\$1.59
					2018	\$0.92
					2017	\$0.12
					2016	\$0.11
					2015	\$0.01
					1999	\$0.01



Fund Revenue Distribution For Period From 03-01-2022 To 03-31-2022

District	Fund	Account	Description	Year	Period Revenue
RAINBO	W WATE	R & FIRE DISTRICT			
	67-6735	RAINBOW WATER & FIRE DISTRICT			
		67-6735-27101	Revenue	2021	\$5,356.60
				2020	\$578.63
				2019	\$331.75
				2018	\$182.77
				2017	\$25.68
				2016	\$18.74
				2015	\$2.43
				2014	\$0.95
				2013	\$1.06
				2012	\$1.09
				2011	\$0.33
				2010	\$0.07
				2009	\$1.09
				2008	\$0.91
				2007	\$0.97
				2006	\$0.36
				2005	\$0.06
				1999	\$0.76
		67-6735-27102	Interest Revenue	2021	\$50.63
				2020	\$46.83
				2019	\$51.34
				2018	\$41.85
				2017	\$8.44
				2016	\$7.63
				2015	\$1.08
				2014	\$0.49
				2013	\$0.63
				2012	\$0.73
				2011	\$0.24
				2010	\$0.05
				2009	\$0.96
				2008	\$0.89
				2007	\$1.01
				2006	\$0.41
				2005	\$0.07
				1999	\$0.70
		67-6735-27103	Refund Interest Revenue	2022	(\$11.48)
				Fund Total:	\$6,706.75



Fund Revenue Distribution For Period

From 03-01-2022 To 03-31-2022

istrict	Fund	Account	Description	Y	'ear	Period Revenue
			D	istrict To	otal:	\$6,706.75
			Totals by Y	'ear: 20	022	(\$11.48)
				20	021	\$5,407.23
				20	020	\$625.46
				20	019	\$383.09
				20	018	\$224.62
				20	017	\$34.12
				20	016	\$26.37
				20	015	\$3.51
				20	014	\$1.44
				20	013	\$1.69
				20	012	\$1.82
				20	011	\$0.57
				20	010	\$0.12
				20	009	\$2.05
				20	800	\$1.80
				20	007	\$1.98

2006

2005

1999

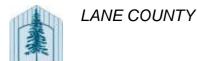
\$0.77

\$0.13

\$1.46



District Fund	Account	Description	Year	Period Revenue
RIVER ROAD WA	ATER DISTRICT			
67-6740	RIVER ROAD WATER DISTRICT			
	67-6740-27101	Revenue	2021	\$3,573.06
			2020	\$388.12
			2019	\$222.35
			2018	\$125.70
			2017	\$17.21
			2016	\$12.45
			2015	\$1.59
			2014	\$0.65
			2013	\$0.72
			2012	\$0.73
			2011	\$0.21
			2010	\$0.05
			2009	\$0.75
			2008	\$0.63
			2007	\$0.66
			2006	\$0.29
			2005	\$0.05
			1999	\$0.62
	67-6740-27102	Interest Revenue	2021	\$33.79
			2020	\$31.41
			2019	\$34.41
			2018	\$28.76
			2017	\$5.65
			2016	\$5.07
			2015	\$0.73
			2014	\$0.35
			2013	\$0.43
			2012	\$0.50
			2011	\$0.17
			2010	\$0.04
			2009	\$0.67
			2008	\$0.61
			2007	\$0.69
			2006	\$0.32
			2005	\$0.06
			1999	\$0.58
	67-6740-27103	Refund Interest Revenue	2022	(\$7.69)
			Fund Total:	\$4,482.39



From 03-01-2022 To 03-31-2022

District Fund Description Year **Period Revenue** Account **District Total:** \$4,482.39 Totals by Year: 2022 (\$7.69)2021 \$3,606.85 2020 \$419.53 2019 \$256.76 2018 \$154.46 2017 \$22.86 2016 \$17.52 2015 \$2.32 2014 \$1.00 2013 \$1.15 2012 \$1.23

2011

2010

2009

2008

2007

2006

2005

1999

\$0.38

\$0.09

\$1.42

\$1.24

\$1.35

\$0.61

\$0.11

\$1.20



District	Fund	Account	Description		Year	Period Revenue
SHANGE	RI LA WA	TER DISTRICT				
	67-6900	SHANGRI LA WATER DISTRICT				
		67-6900-27101	Revenue		2021	\$192.43
					2020	\$20.77
					2019	\$11.97
					2018	\$6.71
					2017	\$0.91
					2016	\$0.67
					2015	\$0.08
					2014	\$0.03
					2013	\$0.04
					2012	\$0.04
		67 6000 07400	Interest Devenue		2011	\$0.01
		67-6900-27102	Interest Revenue		2021 2020	\$1.82 \$1.67
					2020	\$1.87
					2019	\$1.57 \$1.53
					2017	\$0.30
					2016	\$0.26
					2015	\$0.03
					2014	\$0.02
					2013	\$0.02
					2012	\$0.02
					2011	\$0.01
		67-6900-27103	Refund Interest Revenue		2022	(\$0.41)
				Fund	l Total:	\$240.80
				Distric	t Total:	\$240.80
				Totals by Year:	2022	(\$0.41)
					2021	\$194.25
					2020	\$22.44
					2019	\$13.84
					2018	\$8.24
					2017	\$1.21
					2016	\$0.93
					2015	\$0.11
					2014	\$0.05
					2013	\$0.06
					2012	\$0.06
					2011	\$0.02



From 03-01-2022 To 03-31-2022

District	Fund	Account	Description	Year	Period Revenue
				Report Total:	\$1,585,770.75
				Totals by Year: 2022	(\$980,925.56)
				2021	\$2,011,747.39
				2020	\$254,387.87
				2019	\$162,571.61
				2018	\$99,793.95
				2017	\$15,853.55
				2016	\$13,133.33
				2015	\$1,682.53
				2014	\$786.87
				2013	\$903.14
				2012	\$931.94
				2011	\$281.50
				2010	\$66.71
				2009	\$1,212.50
				2008	\$1,010.15
				2007	\$1,061.63
				2006	\$485.46

(End of Report)

2005

1999

\$86.18

\$700.00